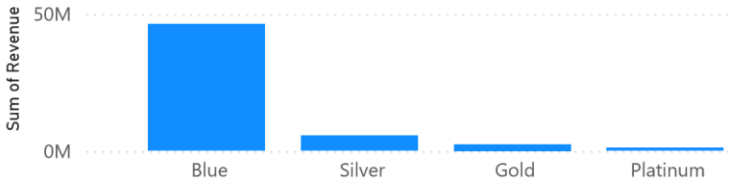


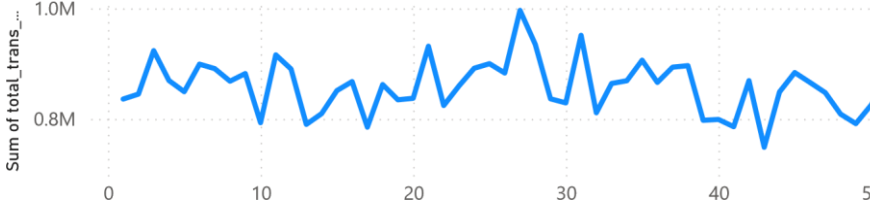
Sum of Revenue by card_category



activation_30_days	Blue-collar	Businessman	Govt	Retirees	Selfemployeeed	White-collar	Total
0	6.70%	7.96%	6.35%	4.23%	10.68%	6.60%	42.53%
1	8.92%	10.84%	8.74%	5.52%	14.79%	8.66%	57.47%
Total	15.62%	18.81%	15.09%	9.75%	25.47%	15.26%	100.00%

Week_num2	Previous_week_Revenue	Current_week_Revenue	wow_revenue
52	1070439	933134	-12.8%
51	1026549	1070439	4.3%
50	980152	1026549	4.7%
49	1008777	980152	-2.8%
48	1047120	1008777	-3.7%
Total	1070439	933134	-12.8%

Sum of total_trans_amt by Week_num2



delinquent_acc	%GT Count of delinquent_acc
0	93.93%
1	6.07%
Total	100.00%

Credit Card Transaction Report

Revenue

55M

Amount

45M

Total Amount

7.84M

Count

656K

card_category	Sum of Revenue	Sum of total_trans_amt	Sum of interest_earned
Blue	46139398	36957875	64,95,887.74
Gold	2454072	2024078	3,73,784.16
Platinum	1135608	953314	1,61,629.05
Silver	5586332	4586746	8,12,081.28
Total	55315410	44522013	78,43,382.23

Q4

Q3

Q2

Q1

week_start_date

All

F

M

Silver

Blue

Gold

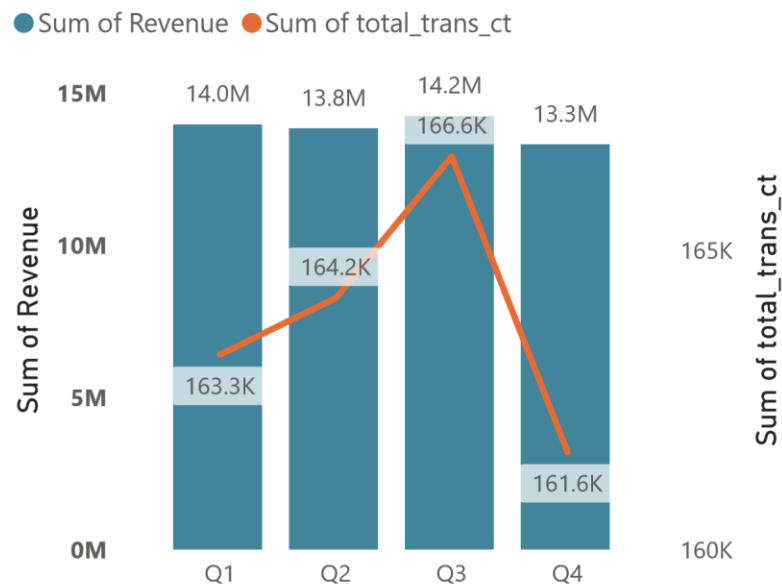
Platinum

Med

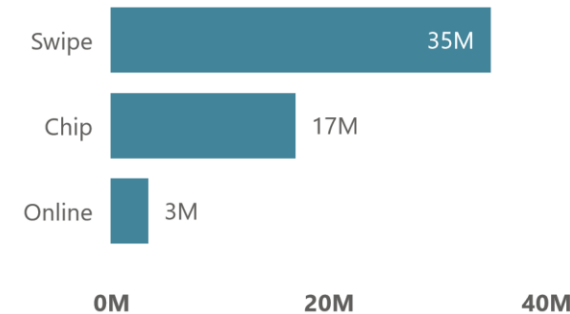
Low

High

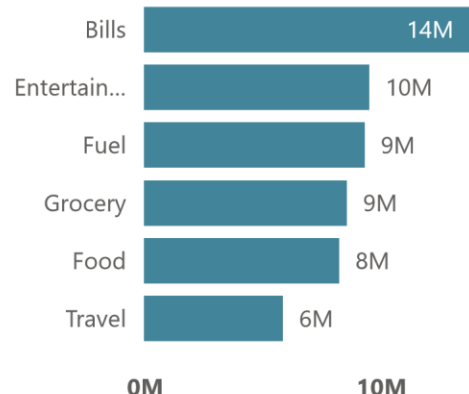
QTR Revenue and Total trans count



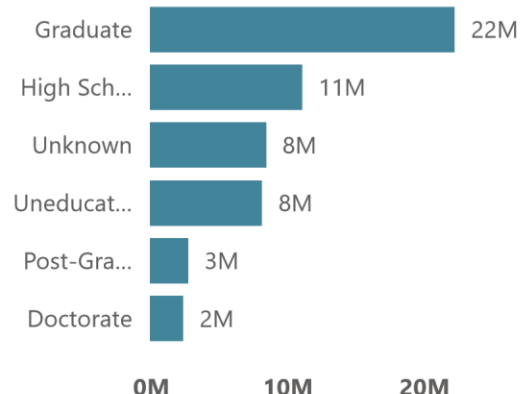
Revenue by Expenditure type



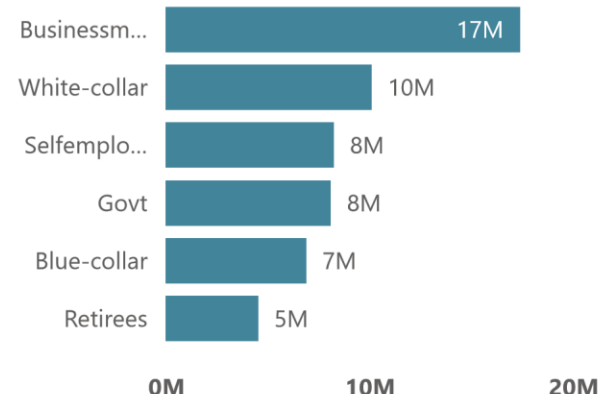
Revenue by Expenditure type



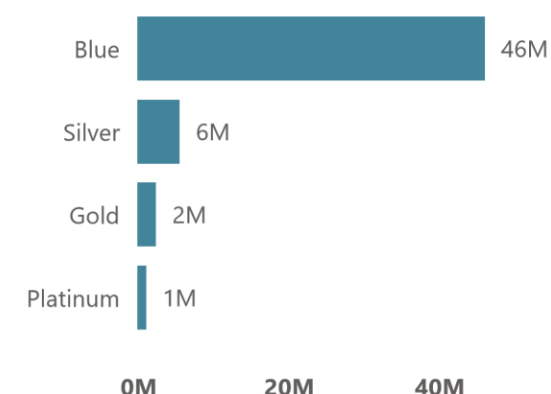
Revenue by Expenditure type



Revenue by Expenditure type



Revenue by Card Category



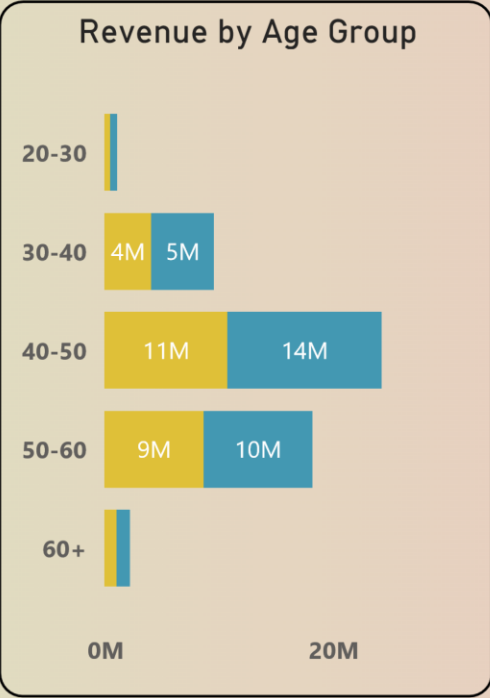
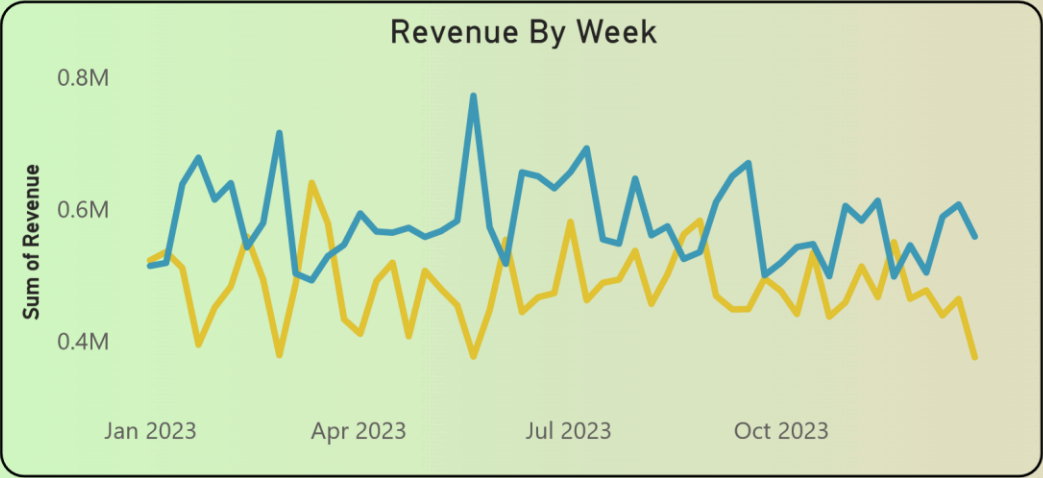



Credit Card Customer Report



week_start_date

All



customer_job	Sum of Revenue	Sum of interest_earned	Sum of income
Blue-collar	6904279	9,52,800.57	72262158
Businessman	17387832	25,39,390.31	186959919
Govt	8111701	11,60,016.37	88773989
Retirees	4535184	6,30,359.24	48675030
Selfemployed	8261758	11,19,741.81	75313288
White-collar	10114656	14,41,073.93	103930055
Total	55315410	78,43,382.23	575914439

