


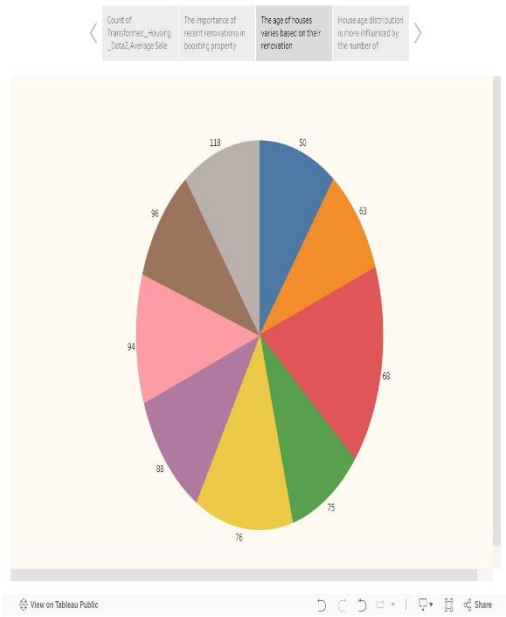
This is super awesome Tableau Story online!

Story 1



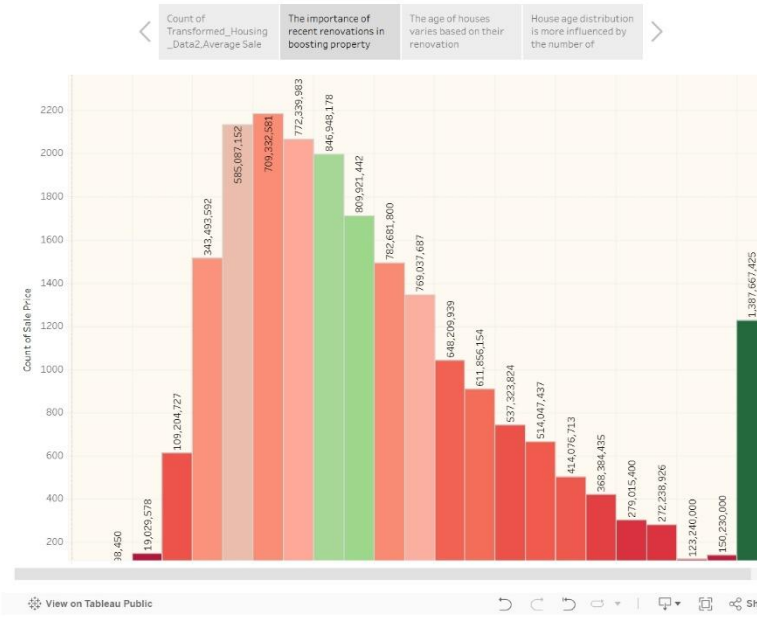
This is super awesome Tableau Story online!

Story 1



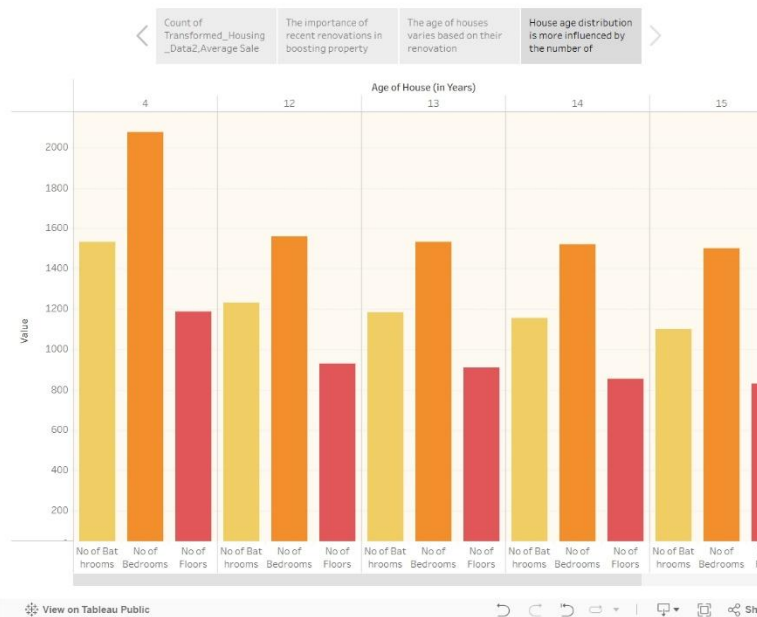
This is super awesome Tableau Story online!

Story 1



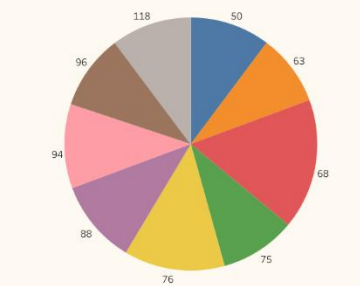
This is super awesome Tableau Story online!

Story 1



Comprehensive House Price Analysis

Distribution of House Age by Renovation Status



Car Model	Count of Sale Price
2014 Toyota Camry	2,198,450
2015 Ford Focus	19,029,578
2016 Honda Accord	109,204,727
2017 Chevrolet Malibu	343,493,592
2018 Nissan Altima	585,087,152
2019 Hyundai Sonata	709,332,881
2020 Kia Niro	772,339,983
2021 Subaru Outback	846,346,178
2022 Toyota RAV4	809,921,442
2023 Ford Bronco	782,681,800
2024 Chevrolet Silverado	769,037,687
2025 Toyota Camry	648,209,939
2026 Ford Focus	611,856,154
2027 Honda Accord	537,323,824
2028 Chevrolet Malibu	514,047,437
2029 Nissan Altima	414,076,713
2030 Hyundai Sonata	368,394,435
2031 Kia Niro	279,015,400
2032 Subaru Outback	272,238,925
2033 Toyota RAV4	123,240,000
2034 Ford Bronco	150,230,000
2035 Chevrolet Silverado	1,387,667,425

Age of House (in Years)	Floor Type	Value
4	Bat.	1550
	Bed.	2100
	Floo.	1200
12	Bat.	1250
	Bed.	1550
	Floo.	950
13	Bat.	1200
	Bed.	1550
	Floo.	900
14	Bat.	1150
	Bed.	1550
	Floo.	850
15	Bat.	1100
	Bed.	1550
	Floo.	850
118	Bat.	100
	Bed.	250
	Floo.	100

