

TASK 8 SUPERSTORE DASHBOARD

Sum of Profit by year

93.44K

year, Sales

- ✓ ☐ 2014
- ✓ ☐ 2015
- ✓ ☐ 2016
- ✓ ☐ 2017

Sum of Sales by year

733.22K

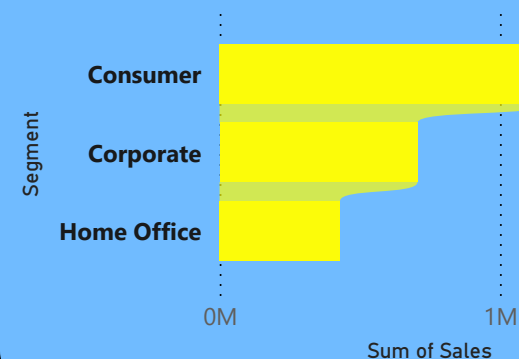
2.30M

Sum of Sales

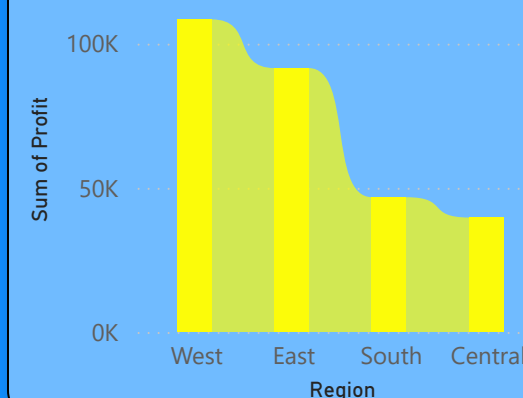
Sum of Quantity by year

12476

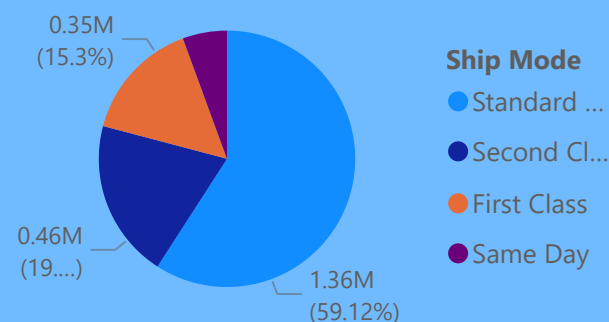
Sum of Sales by Segment



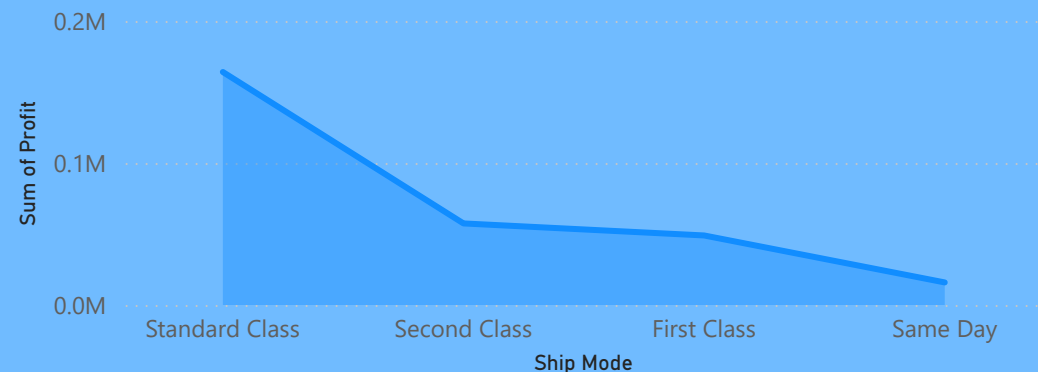
Sum of Profit by Region



Sum of Sales by Ship Mode



Sum of Profit by Ship Mode



At 11,61,401.35, Consumer had the highest Sum of Sales and was 170.31% higher than Home Office, which had the lowest Sum of Sales at 4,29,653.15.

Consumer had the highest Sum of Sales at 11,61,401.35, followed by Corporate at 7,06,146.37 and Home Office at 4,29,653.15.

Consumer accounted for 50.56% of Sum of Sales.

Consumer had 11,61,401.35 Sum of Sales, Corporate had 7,06,146.37, and Home Office had 4,29,653.15.