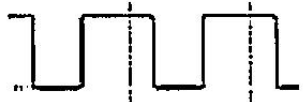
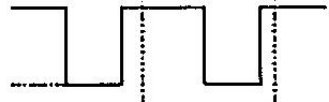
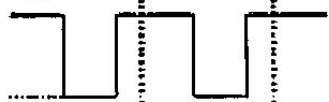


Output Signal Format

Shaft Rotational Direction	Signal	Format
Clockwise	A (Terminal A-C)	OFF 
	B (Terminal B-C)	OFF 
Anticlockwise	A (Terminal A-C)	OFF 
	B (Terminal B-C)	OFF 