

Credit Card Transaction Report



Week_Start_Date

All

Revenue

55M

Interest

7.8M

Amount

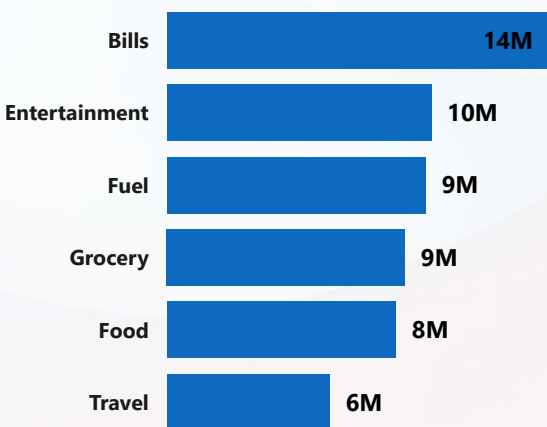
44.5M

Count

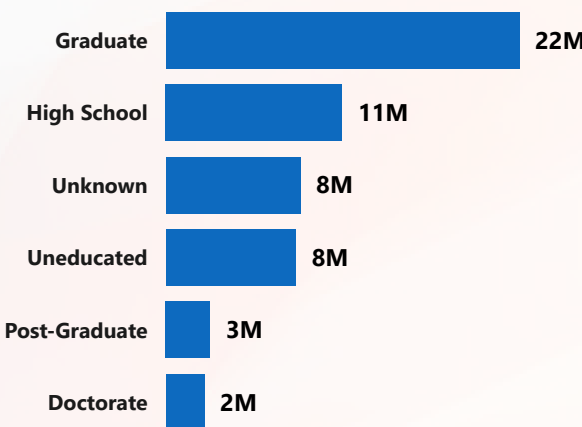
655.7K

Card_Category	Sum of Revenue	Sum of Total_Trans_Amt	Sum of Interest_Earned
Blue	46139398	36957875	64,95,887.74
Silver	5586332	4586746	8,12,081.28
Gold	2454072	2024078	3,73,784.16
Platinum	1135608	953314	1,61,629.05
Total	55315410	44522013	78,43,382.23

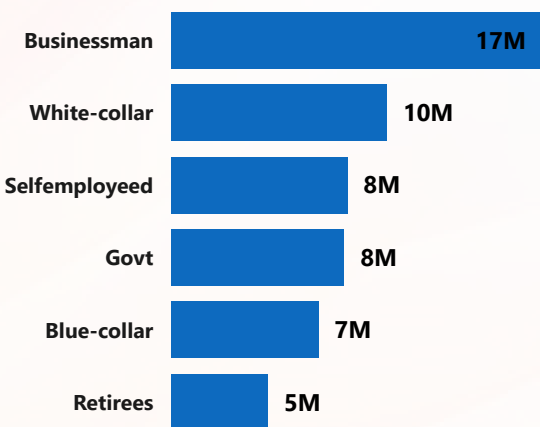
Revenue by Expenditure Type



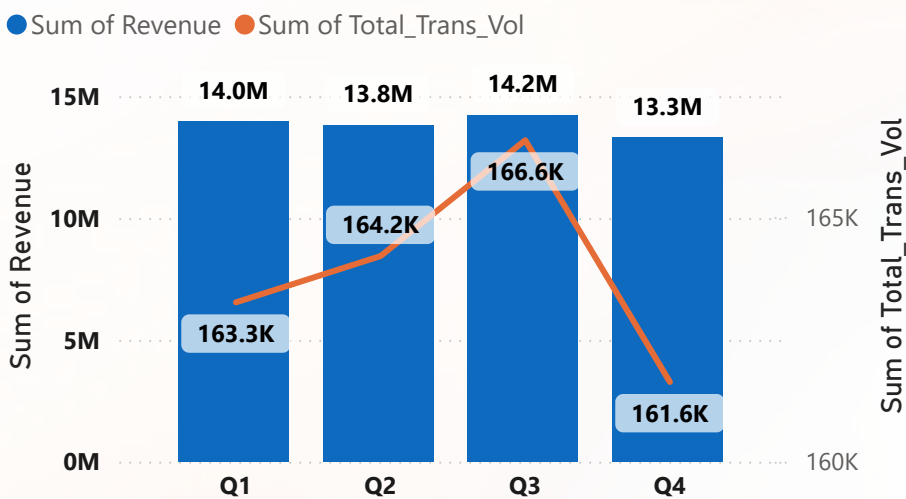
Revenue by Education



Revenue by Customer Job



QTR Revenue and Total_Trans_Count



F

M

Silver

Blue

Gold

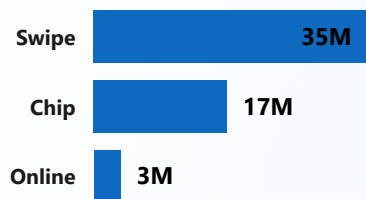
Plati...

Med

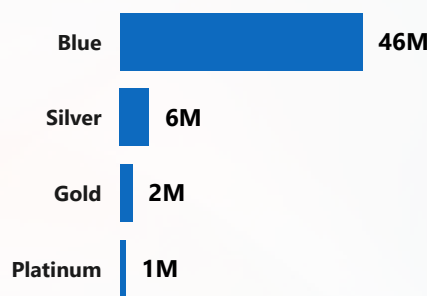
Low

High

Revenue by Use Chip



Revenue by Card Category



Credit Card Customer Report

Revenue
55.3M

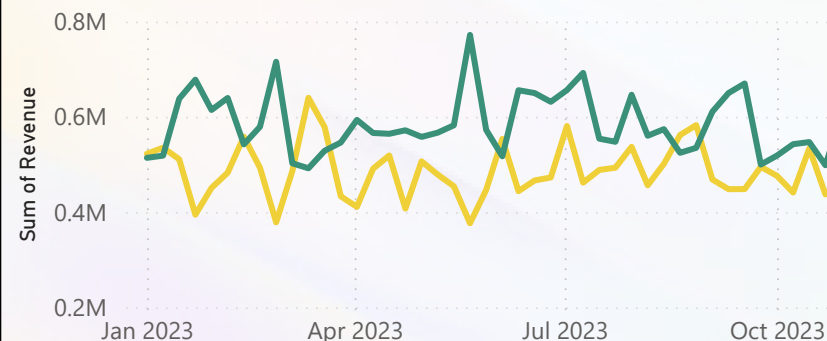
Interest
7.8M

Income
576M

CSS
3.19

Revenue by Week

Gender ● F ● M



Q4

Q3

Q2

Q1

Week_Start_Date

All

Swipe

Online

Chip

Silver

Blue

Gold

Platin...

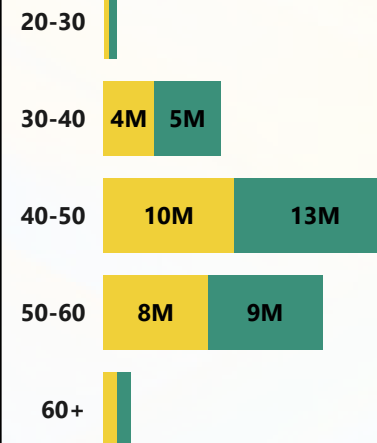
M

30M

F

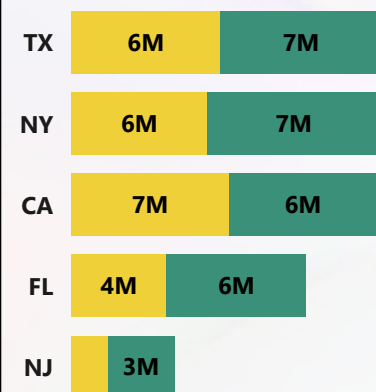
25M

Age Group

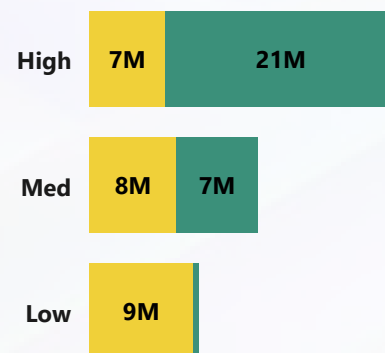


Customer_Job	Sum of Revenue	Sum of Interest_Earned	Sum of Income
Blue-collar	6904279	9,52,800.57	72262158
Businessman	17387832	25,39,390.31	186959919
Govt	8111701	11,60,016.37	88773989
Retirees	4535184	6,30,359.24	48675030
Selfemployeed	8261758	11,19,741.81	75313288
White-collar	10114656	14,41,073.93	103930055
Total	55315410	78,43,382.23	575914439

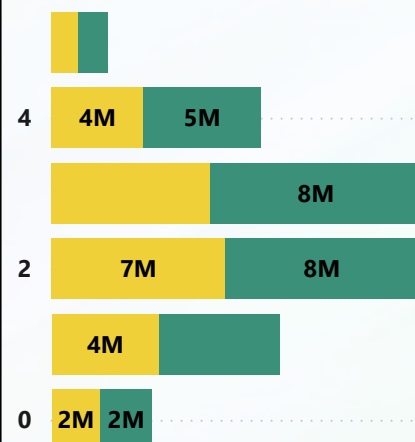
Top 5 States



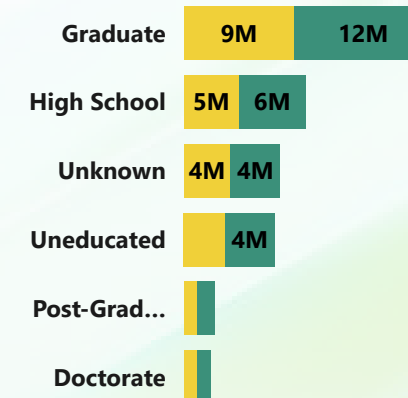
Salary Group



Dependent Count



Education Level



Marital Status

