

ROAD ACCIDENT ANALYSIS

Total CY casualties

195.7K

-11.9%

Total CY Accidents

144.4K

-11.7%

CY Fatal Causlties

2.9K

-33.3%

CY Serious Causlties

27.0K

-16.2%

CY Slight Causlties

165.8K

-10.6%

Casualties by Vehicles Type



Agricultural

399



Bike

15610



Bus

6573



Car

155804



Others

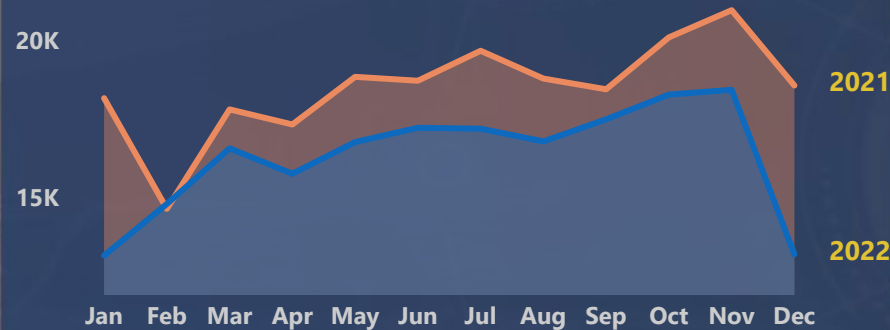
1446



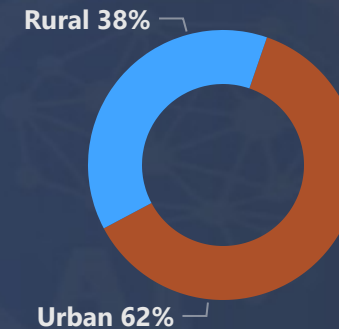
Van

15905

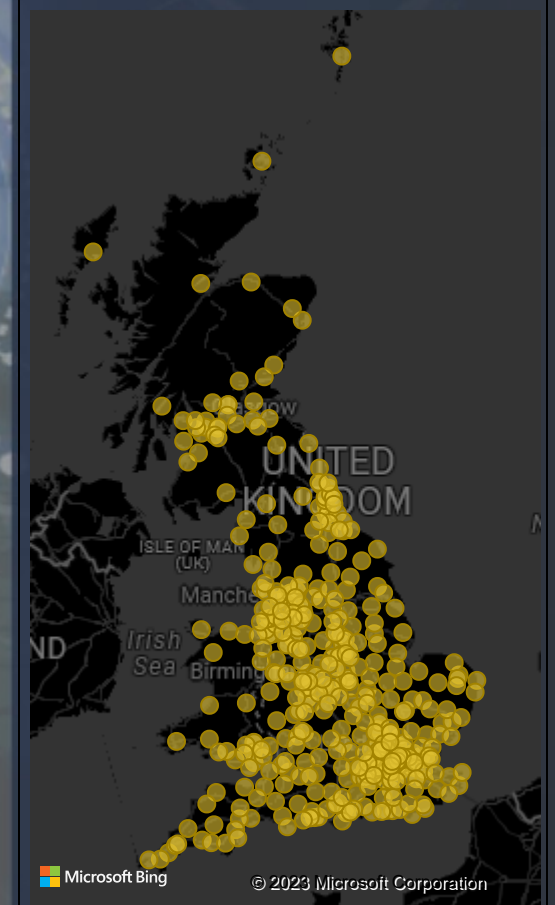
CY Casualties VS PY Causlties Monthly Trend



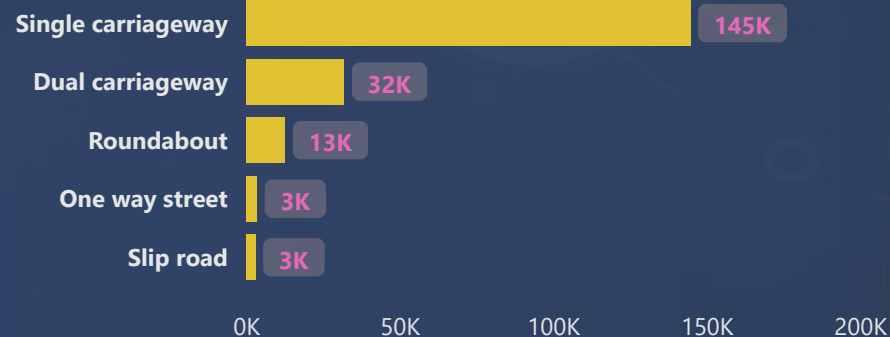
CY Causlties By Area



Casualties By Location



Current Accidents by Road



Causalties By Light

