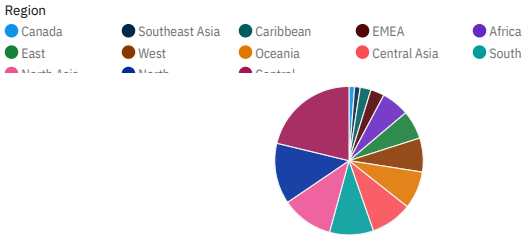


Tab 1

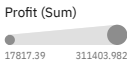
Discount



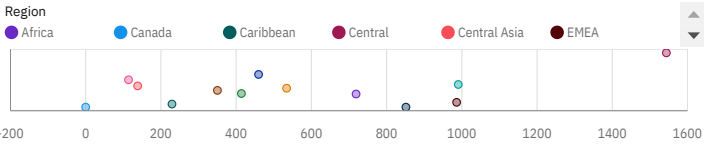
Profit by Region



Region sized by Profit



Discount by Profit colored by Region



Profit and Profit by Region

