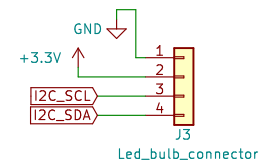
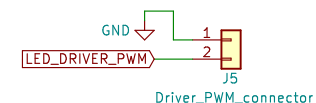


CONNECTORS

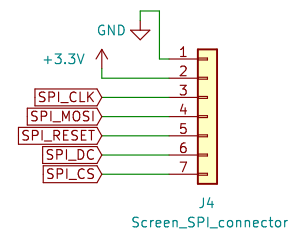
PCB - LED BULB



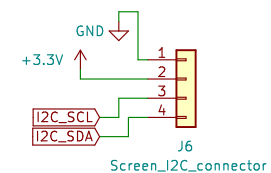
PCB - LED DRIVER



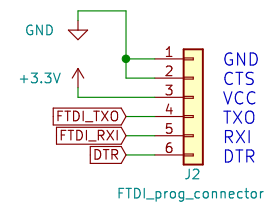
OLED SCREEN - SPI



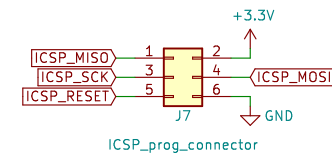
OLED SCREEN - I2C



PROGRAM - FTDI



PROGRAM - ICSP



Be careful with this VCC pin.
It supplies power,
should not be used with
the regulator running

POWER ON POWER OFF system
regulator
battery measurement

Sheet: /
File: Arduino_CPU_Board.sch

Title:

Size: A4
KiCad E.D.A. kicad (5.1.6)-1

Date:

Rev:

Id: 1/1