

Cucumber Report

31-Jul-2022, 10:46:07 pm

Start : Jul 31, 10:46:06.827 pm

End : Jul 31, 10:46:06.852 pm

Duration : 0.025 s

Features

Scenarios

Steps

PASSED - 0
FAILED - 1
SKIPPED - 0

PASSED - 0
FAILED - 1
SKIPPED - 0

PASSED - 0
FAILED - 1
SKIPPED - 2



Feature		Scenario				Step			
Name	Duration	T	P	F	S	T	P	F	S
<u>skill comparision for each students</u>	0.025 s	1	0	1	0	3	0	1	2

Tag	Scenario				Feature			
Name	<i>T</i>	<i>P</i>	<i>F</i>	<i>S</i>	<i>T</i>	<i>P</i>	<i>F</i>	<i>S</i>
@college	1	0	1	0	1	0	1	0
@tag	1	0	1	0	1	0	1	0





#	Feature Name	T	P	F	S	Duration
1	<u>skill comparision for each students</u>	1	0	1	0	0.025 s

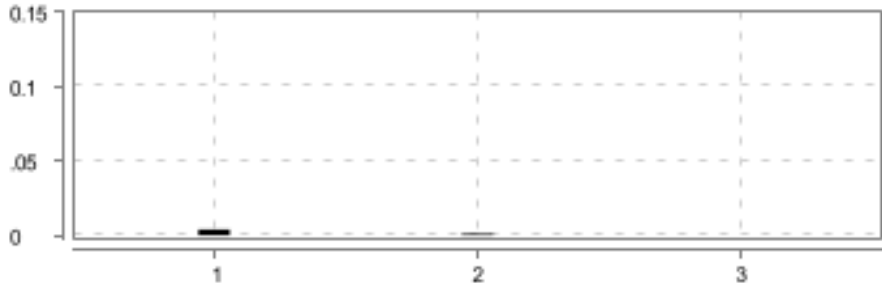



#	Feature Name	Scenario Name	T	P	F	S	Duration
1	<u>skill comparision for each students</u>	<u>skill comparision in college level</u>	3	0	1	2	0.021 s

skill comparison for each students

FAILED	DURATION - 0.025 s	Scenarios Total - 1 Pass - 0 Fail - 1 Skip - 0		Steps Total - 3 Pass - 0 Fail - 1 Skip - 2	
/ 10:46:06.827 pm // 10:46:06.852 pm /					

skill comparison in college level

FAILED	DURATION - 0.021 s		Steps Total - 3 Pass - 0 Fail - 1 Skip - 2	
/ 10:46:06.831 pm // 10:46:06.852 pm /				
skill comparison for each students				
@college @tag				

#	Step / Hook Details	Status	Duration
1	Given login with student url	FAILED	0.004 s
	Step undefined		
2	When compare the overall position skill field with skill comparision indicator in training field in college level	SKIPPED	0.001 s
3	Then logout dashboard	SKIPPED	0.000 s