



# Human Resources Dashboard | Overview

All Gender All Status All Location All Hiredate Filter ☐

## Overview | Click to filter

Hired  
Terminated

Active Employees

7,984

Hired

8,950

Terminated

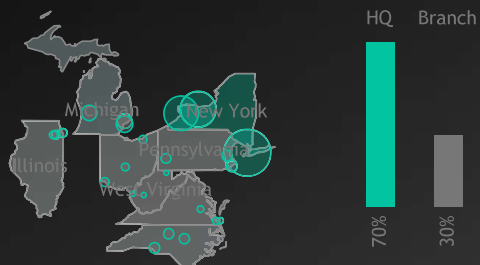
966



### Departments

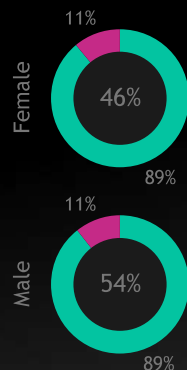
1	Operations	2,429	289
2	Sales	1,634	201
3	Customer Service	1,489	184
4	IT	1,243	
5	Marketing	648	
6	Finance	389	
7	HR		

### Location




## Demographics | Click to filter


### Gender



### Education vs Age

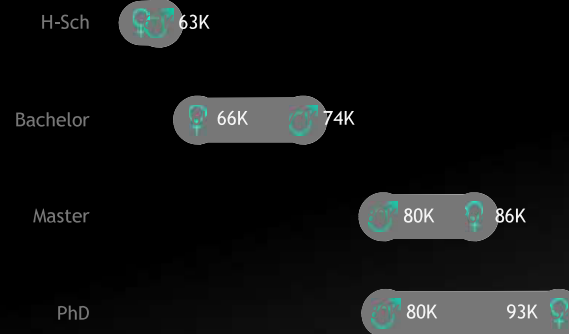


### Education vs Performance



## Income | Click to filter

### Education vs Gender



### Age vs Salary

### Age vs Salary





# Human Resources Dashboard | Details



Info



Export



Follow



## Employee List | Click arrows for filter options

▼ ID	▼ Demographics	▼ Role	▼ Geographics	▼ Salary	▼ Status	▼ Length of Employment
Employee ID	Full Name All  Gender All  Age Groups All  Education Level All	Job Title All  Department All	Location All  State All  City All	Salary To Null	Status All  Year of Hiredate All  Year of Termdate All	Length of Hire To Null
00-10001272	♀ Samuel Burgess 49   Bachelor	Help Desk Technician Customer Service	● Huntington West Virginia	◦ \$66,787	● Hired 30-10-2018 -	6 years
00-10006914	♂ Ethan Case 44   H-Sch	Inventory Specialist Operations	● Detroit Michigan	◦ \$63,874	● Hired 12-10-2022 -	2 years
00-10008169	♂ Barbara Blair 65   Bachelor	Operations Analyst Operations	● Warren Michigan	◦ \$88,579	● Hired 23-11-2022 -	2 years
00-10012470	♀ Amy Davidson 35   Bachelor	Accountant Finance	● Grand Rapids Michigan	◦ \$62,543	● Hired 15-10-2019 -	5 years
00-10017850	♂ Ricky Serrano 24   Bachelor	Sales Specialist Sales	● New York City New York	◦ \$92,123	● Hired 07-10-2016 -	8 years
00-10033114	♂ Kathryn Scott 23   Bachelor	Logistics Coordinator Operations	● New York City New York	◦ \$64,807	● Hired 12-09-2017 -	7 years
00-10047461	♀ Steven Armstrong 32   Bachelor	Accountant Finance	● Naperville Illinois	◦ \$70,778	● Hired 08-08-2016 -	8 years
00-10076576	♂ Erica Kelly 25   Bachelor	Inventory Specialist Operations	● Buffalo New York	◦ \$63,824	● Hired 03-01-2020 -	4 years
00-10076959	Mark Stewart	Marketing Coordinator	Buffalo		Hired	

BAN Hired

8,950

Total Hired. The data is filtered on Status, Location, Gender, Hiredate Year and Action (Education Level,Gender). The Status filter keeps Hired and Terminated. The Location filter keeps Branch and HQ. The Gender filter keeps Female and Male. The Hiredate Year filter keeps 10 of 10 members. The Action (Education Level,Gender) filter keeps 8 members.

## BAN Active

7,984

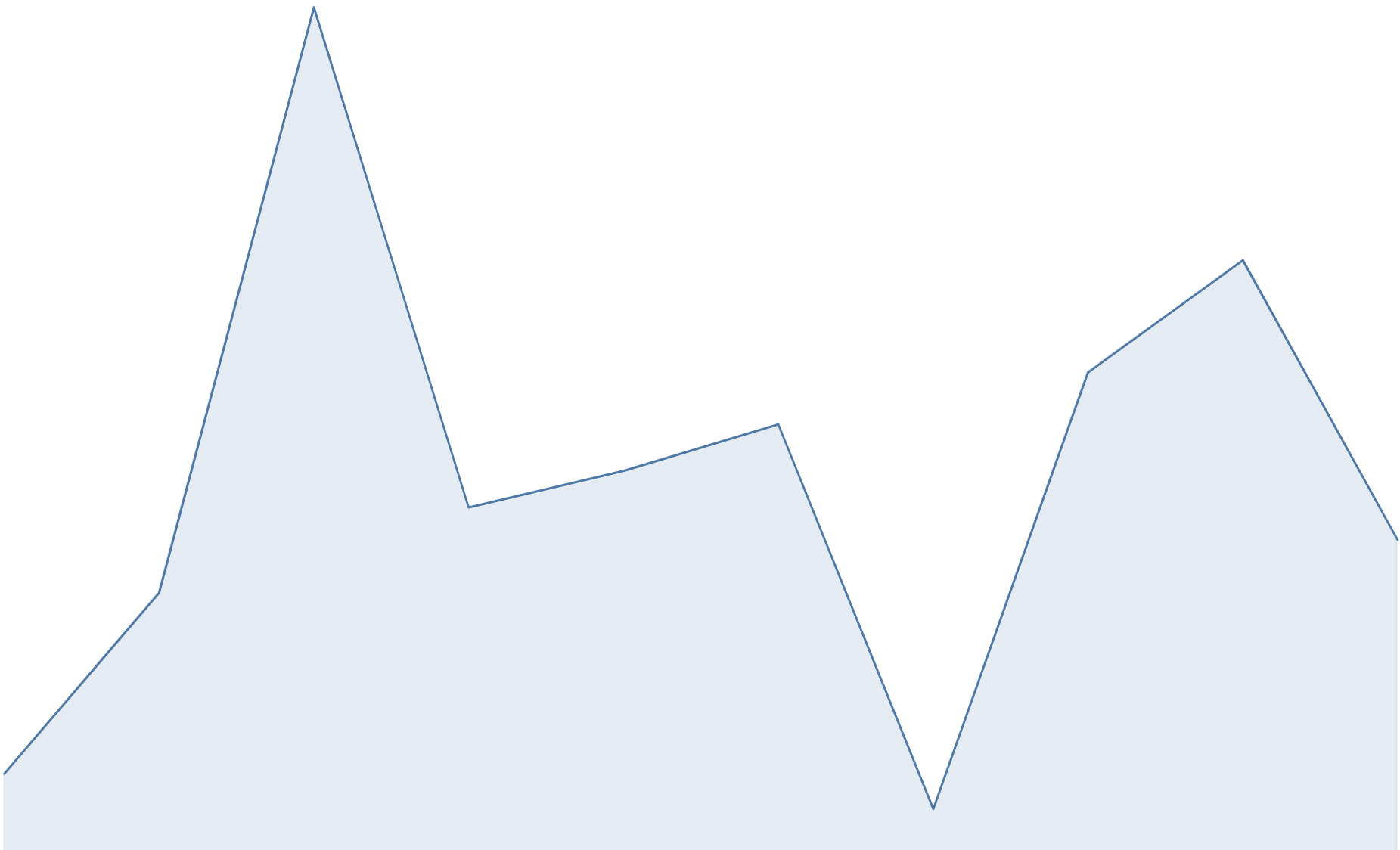
Total Active. The data is filtered on Status, Location, Gender, Hiredate Year and Action (Education Level,Gender). The Status filter keeps Hired and Terminated. The Location filter keeps Branch and HQ. The Gender filter keeps Female and Male. The Hiredate Year filter keeps 10 of 10 members. The Action (Education Level,Gender) filter keeps 8 members.

## BAN Terminated

966

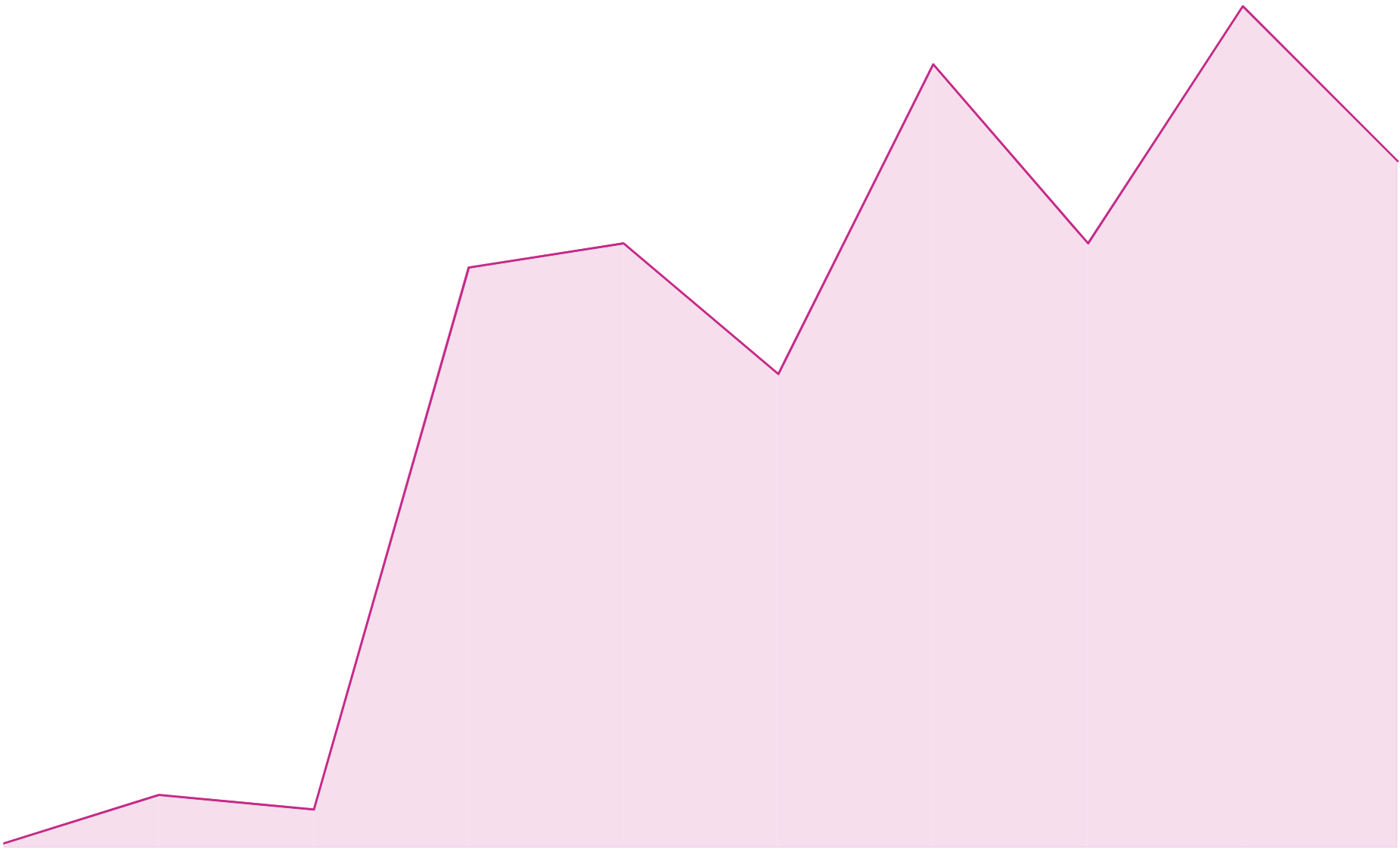
Total Terminated. The data is filtered on Status, Location, Gender, Hiredate Year and Action (Education Level,Gender). The Status filter keeps Hired and Terminated. The Location filter keeps Branch and HQ. The Gender filter keeps Female and Male. The Hiredate Year filter keeps 10 of 10 members. The Action (Education Level,Gender) filter keeps 8 members.

# Hired By Year



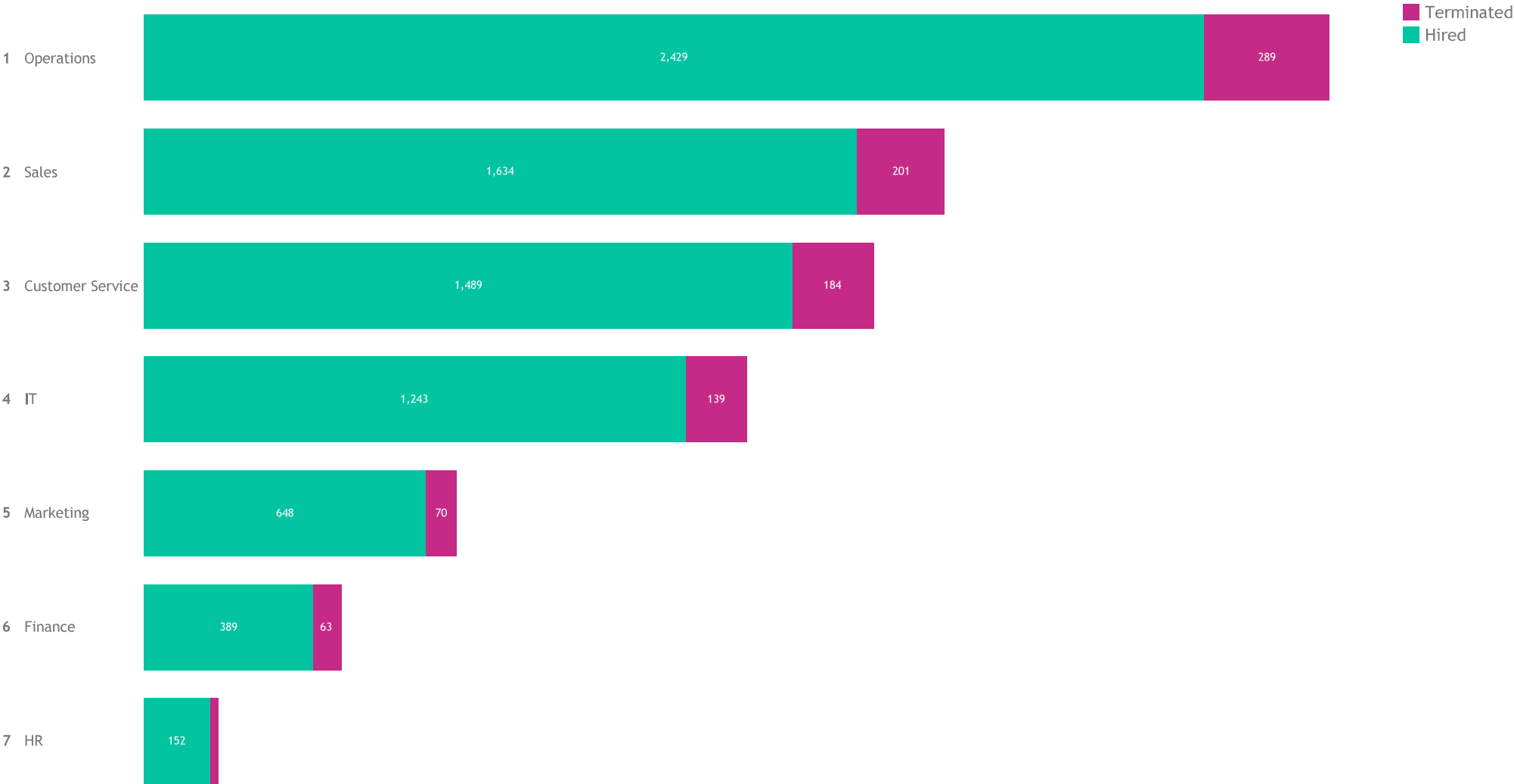
The trends of Total Hired and Total Hired for Hiredate Year. The data is filtered on Status, Location, Gender and Action (Education Level,Gender). The Status filter keeps Hired and Terminated. The Location filter keeps Branch and HQ. The Gender filter keeps Female and Male. The Action (Education Level,Gender) filter keeps 8 members. The view is filtered on Hiredate Year, which keeps 10 of 10 members.

# Terminated By Year



The trends of Total Terminated and Total Terminated for Termdate Year. The data is filtered on Status, Location, Gender, Hiredate Year and Action (Education Level,Gender). The Status filter keeps Hired and Terminated. The Location filter keeps Branch and HQ. The Gender filter keeps Female and Male. The Hiredate Year filter keeps 10 of 10 members. The Action (Education Level,Gender) filter keeps 8 members.

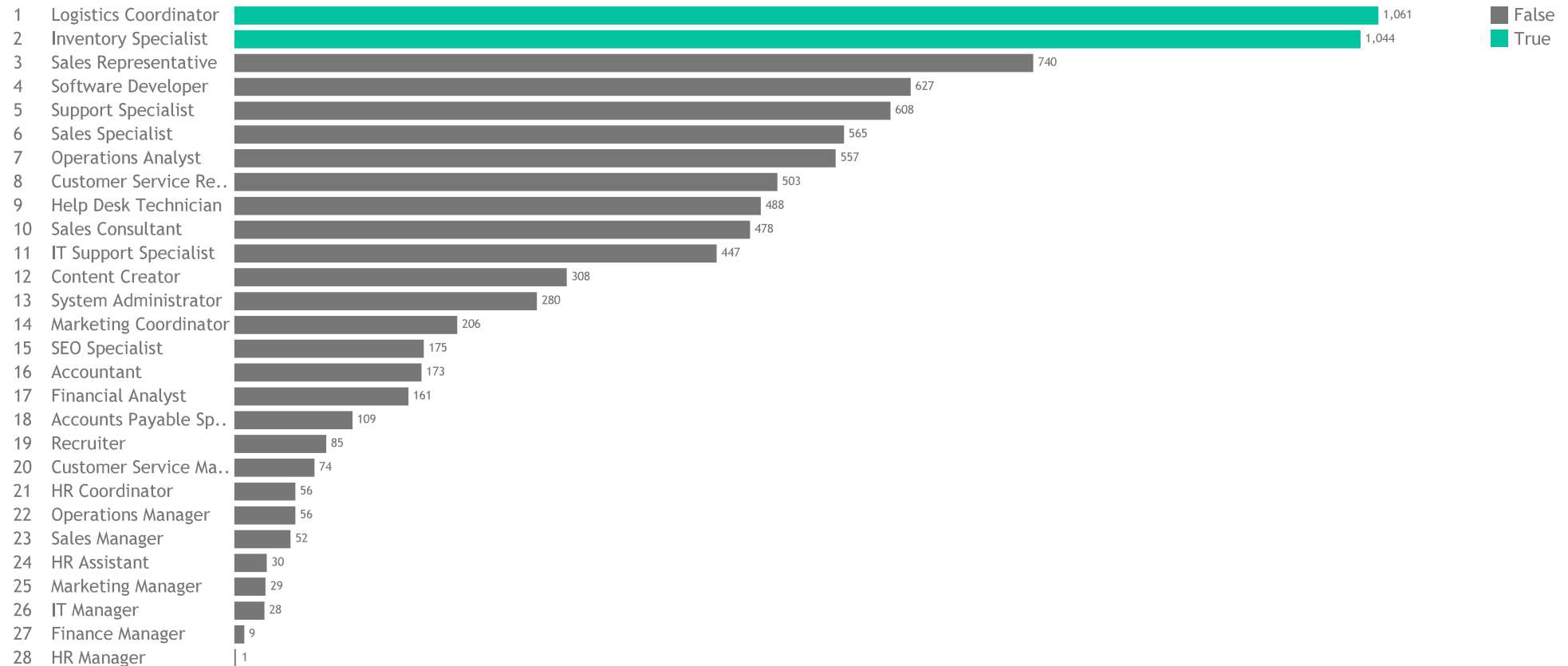
# Departments



Total Hired for each INDEX() broken down by Department. Color shows details about Status. The marks are labeled by Total Hired. The data is filtered on Location, Gender, Hiredate Year and Action (Education Level,Gender). The Location filter keeps Branch and HQ. The Gender filter keeps Female and Male. The Hiredate Year filter keeps 10 of 10 members. The Action (Education Level,Gender) filter keeps 8 members. The view is filtered on Status, which keeps Hired and Terminated.



## Job Titles



Total Hired for each INDEX() broken down by Job Title. Color shows details about Rank Top 2. The marks are labeled by Total Hired. The data is filtered on Tooltip (Status,Department), Status, Location, Gender and Hiredate Year. The Tooltip (Status,Department) filter keeps 14 members. The Status filter keeps Hired and Terminated. The Location filter keeps Branch and HQ. The Gender filter keeps Female and Male. The Hiredate Year filter keeps 10 of 10 members.

States



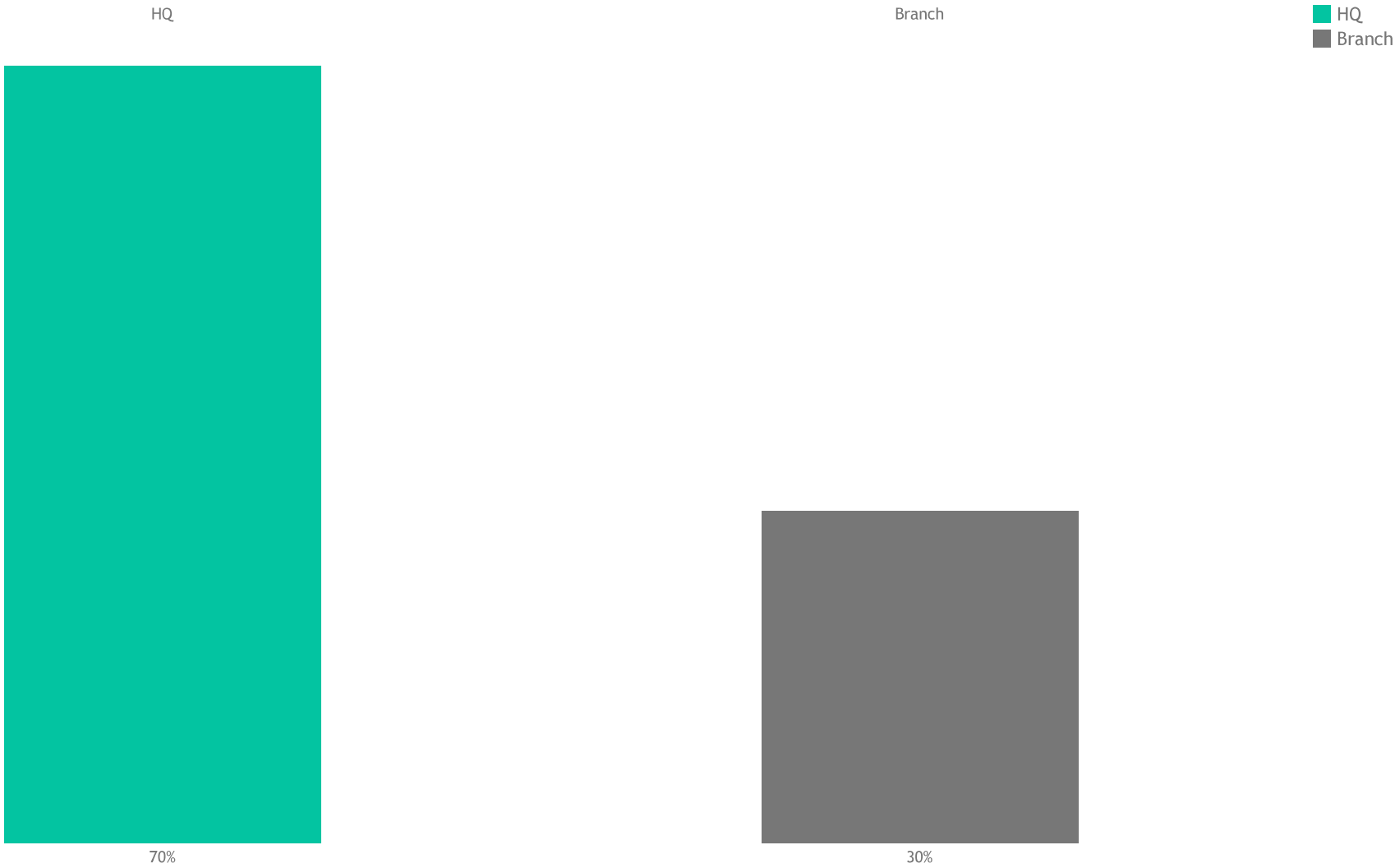
Total Hired for each INDEX() broken down by State. Color shows details about Rank Top 2. The marks are labeled by Total Hired. The data is filtered on Tooltip (Location), Status, Location, Gender and Hiredate Year. The Tooltip (Location) filter keeps 2 members. The Status filter keeps Hired and Terminated. The Location filter keeps Branch and HQ. The Gender filter keeps Female and Male. The Hiredate Year filter keeps 10 of 10 members.

Cities



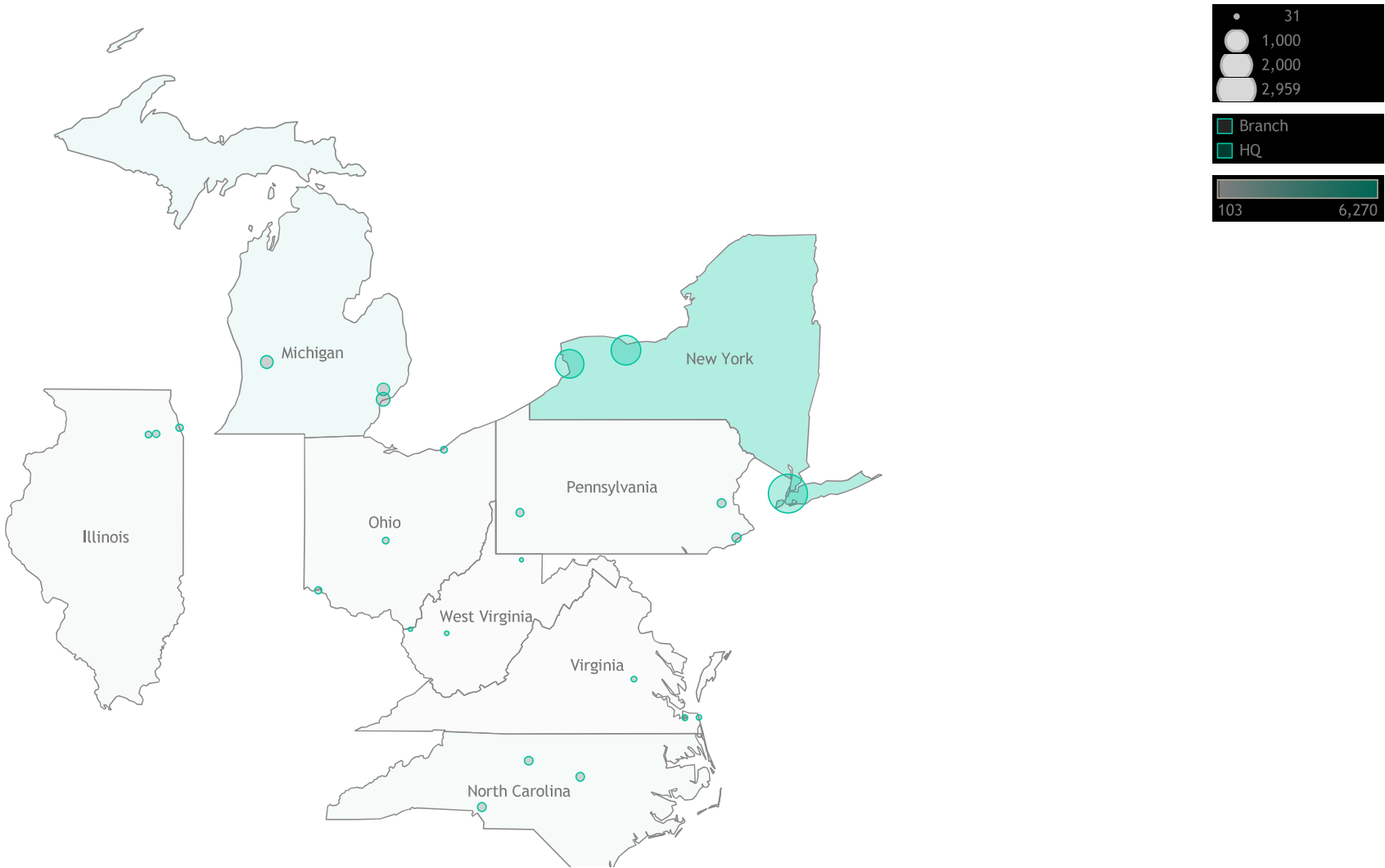
Total Hired for each INDEX() broken down by City. Color shows details about Rank Top 1. The marks are labeled by Total Hired. The data is filtered on Tooltip (Location), Tooltip (State), Status, Location, Gender and Hiredate Year. The Tooltip (Location) filter keeps 2 members. The Tooltip (State) filter keeps 1 member. The Status filter keeps Hired and Terminated. The Location filter keeps Branch and HQ. The Gender filter keeps Female and Male. The Hiredate Year filter keeps 10 of 10 members.

Location



Total Hired for each % Total Hired broken down by Location. Color shows details about Location. The data is filtered on Status, Gender, Hiredate Year and Action (Education Level,Gender). The Status filter keeps Hired and Terminated. The Gender filter keeps Female and Male. The Hiredate Year filter keeps 10 of 10 members. The Action (Education Level,Gender) filter keeps 8 members. The view is filtered on Location, which keeps Branch and HQ.

Map States

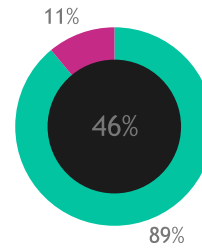


Map based on Longitude (generated) and Latitude (generated). For marks layer State: Color shows Total Hired. The marks are labeled by State. Details are shown for State. For marks layer City: Color shows details about Location. Size shows Total Hired. Details are shown for City and State. The data is filtered on Status, Gender, Hiredate Year and Action (Education Level,Gender). The Status filter keeps Hired and Terminated. The Gender filter keeps Female and Male. The Hiredate Year filter keeps 10 of 10 members. The Action (Education Level,Gender) filter keeps 8 members. The view is filtered on Location, which keeps Branch and HQ.

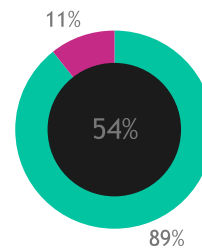
## Gender

Status  
■ Hired  
■ Terminated

Female




Male



AVG(0) and AVG(0) for each Gender. For pane AVG(0): Color shows details about Status. The marks are labeled by % Total Hired. For pane AVG(0) (2): The marks are labeled by % Total Hired. The data is filtered on Location, Hiredate Year and Action (Education Level,Gender). The Location filter keeps Branch and HQ. The Hiredate Year filter keeps 10 of 10 members. The Action (Education Level,Gender) filter keeps 8 members. The view is filtered on Status and Gender. The Status filter keeps Hired and Terminated. The Gender filter keeps Female and Male.

# Age Vs Education



% Total Hired broken down by Education Level vs. Age Groups. Color shows details about Highlight Max. Size shows Total Hired. The marks are labeled by % Total Hired. The data is filtered on Status, Location, Gender, Hiredate Year and Action (Education Level,Gender). The Status filter keeps Hired and Terminated. The Location filter keeps Branch and HQ. The Gender filter keeps Female and Male. The Hiredate Year filter keeps 10 of 10 members. The Action (Education Level,Gender) filter keeps 8 members.

Age Groups

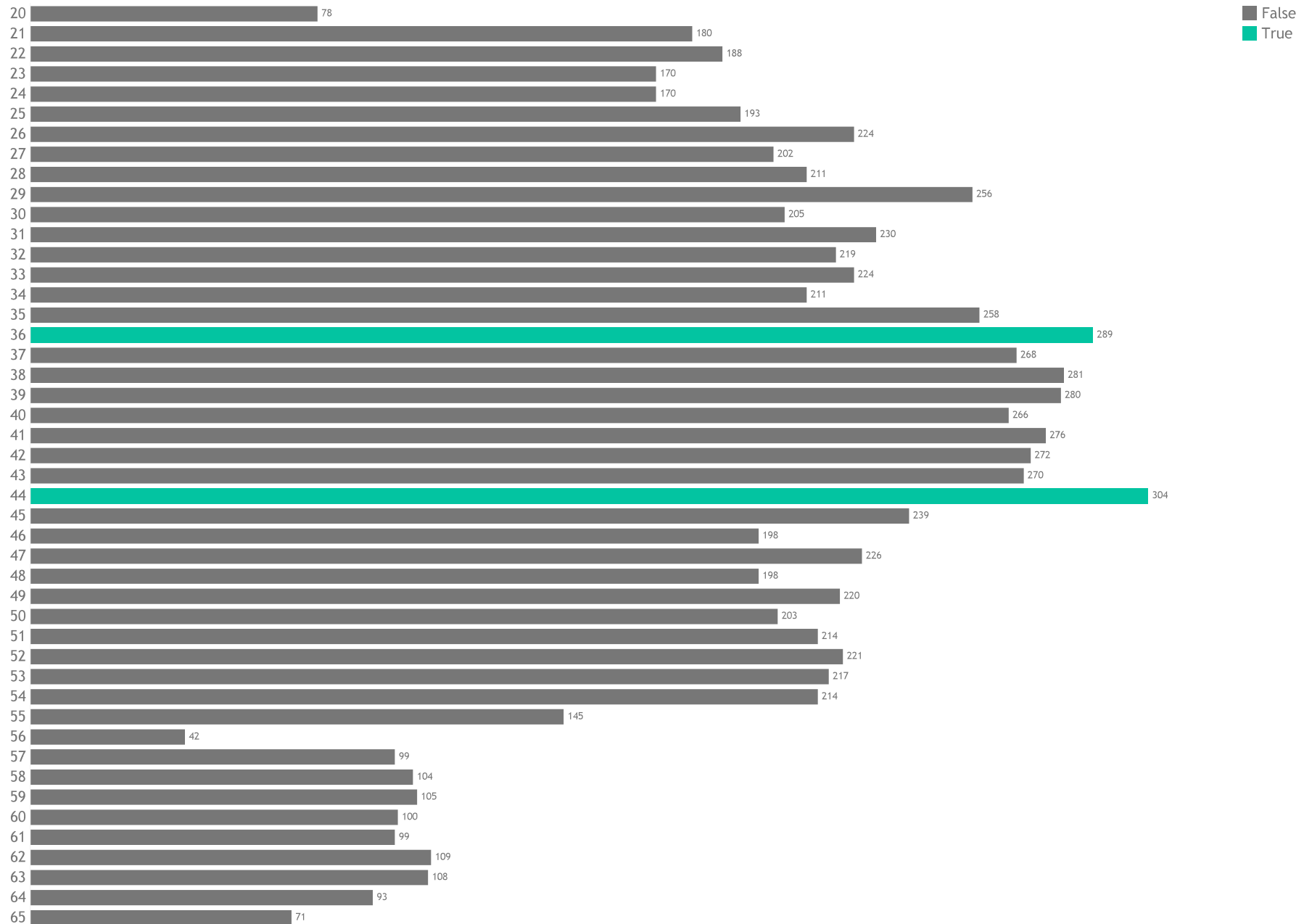
False  
True



Total Hired for each Age Groups. Color shows details about Highlight Max. The data is filtered on Status, Location, Gender, Hiredate Year and Action (Education Level,Gender). The Status filter keeps Hired and Terminated. The Location filter keeps Branch and HQ. The Gender filter keeps Female and Male. The Hiredate Year filter keeps 10 of 10 members. The Action (Education Level,Gender) filter keeps 8 members.



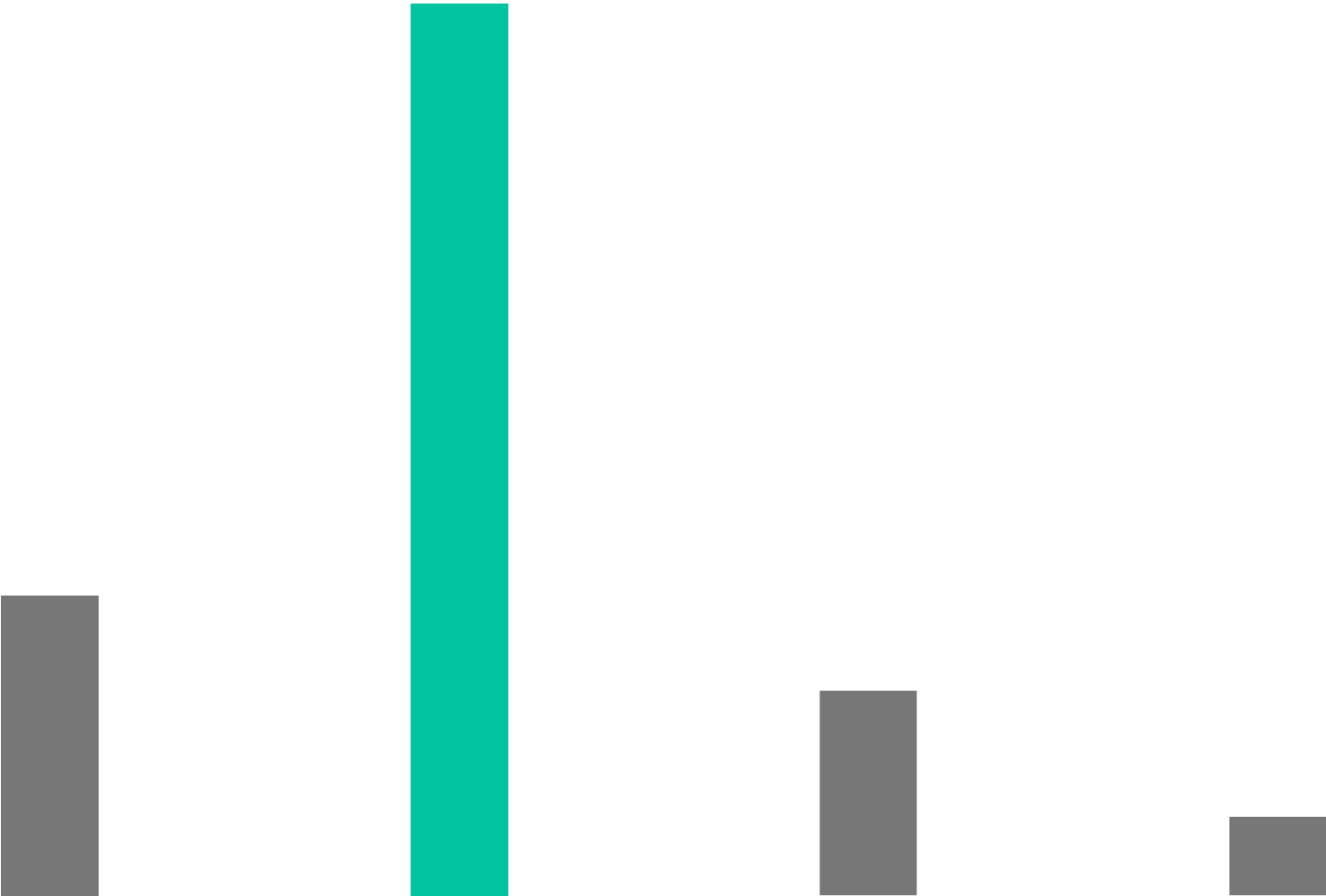
## Age



Total Hired for each Age. Color shows details about Rank Top 2. The marks are labeled by Total Hired. The data is filtered on Tooltip (Location), Tooltip (Age Groups), Status, Location, Gender and Hiredate Year. The Tooltip (Location) filter keeps 2 members. The Tooltip (Age Groups) filter keeps 5 members. The Status filter keeps Hired and Terminated. The Location filter keeps Branch and HQ. The Gender filter keeps Female and Male. The Hiredate Year filter keeps 10 of 10 members.


Education Levels

False  
True



Total Hired for each Education Level. Color shows details about Highlight Max. The data is filtered on Status, Location, Gender, Hiredate Year and Action (Education Level,Gender). The Status filter keeps Hired and Terminated. The Location filter keeps Branch and HQ. The Gender filter keeps Female and Male. The Hiredate Year filter keeps 10 of 10 members. The Action (Education Level,Gender) filter keeps 8 members.

# Education vs Performance



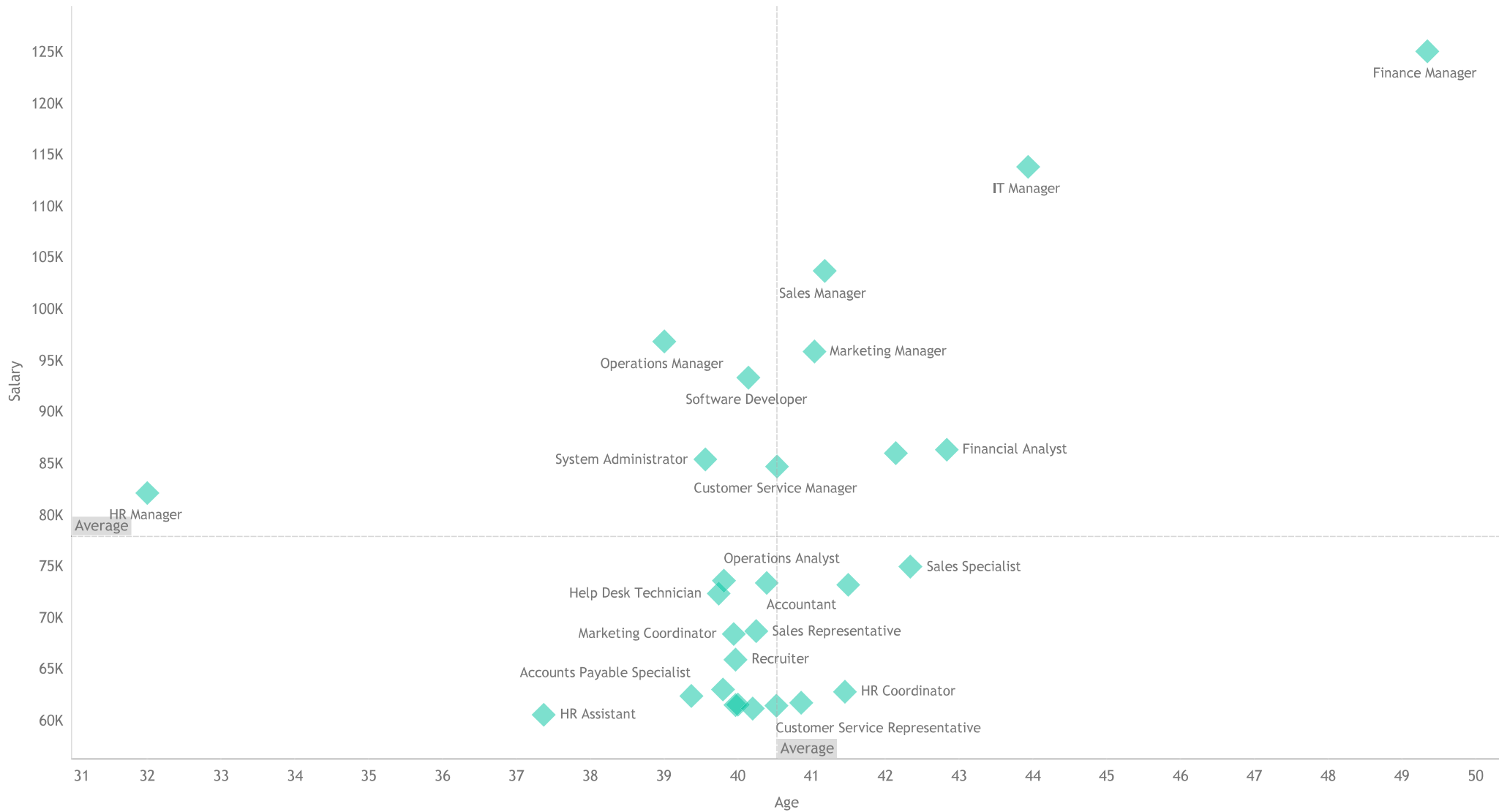
% Total Hired broken down by Education Level vs. Performance Rating. Color shows details about % Highlight Max. Size shows % Total Hired. The marks are labeled by % Total Hired. The data is filtered on Status, Location, Gender, Hiredate Year and Action (Education Level,Gender). The Status filter keeps Hired and Terminated. The Location filter keeps Branch and HQ. The Gender filter keeps Female and Male. The Hiredate Year filter keeps 10 of 10 members. The Action (Education Level,Gender) filter keeps 8 members.

## Gender vs Education Level












The trends of average of Salary and average of Salary for Education Level. For pane Average of Salary (2): Color shows details about Gender. Shape shows details about Gender. The marks are labeled by average of Salary. The data is filtered on Status, Location and Hiredate Year. The Status filter keeps Hired and Terminated. The Location filter keeps Branch and HQ. The Hiredate Year filter keeps 10 of 10 members. The view is filtered on Gender, which keeps Female and Male.

# Age vs Salary



Average of Age vs. average of Salary. The marks are labeled by Job Title. Details are shown for Job Title. The data is filtered on Status, Location, Gender, Hiredate Year and Action (Education Level,Gender). The Status filter keeps Hired and Terminated. The Location filter keeps Branch and HQ. The Gender filter keeps Female and Male. The Hiredate Year filter keeps 10 of 10 members. The Action (Education Level,Gender) filter keeps 8 members.

Selected 15 Employee Details (for print)

00-10033114	 Kathryn Scott 23   Bachelor	Logistics Coordinator Operations	 New York City New York	\$64,807	 Hired 12-09-2017 -	7 years	 Female  Male
00-10080009	 Gabrielle Crane 47   Bachelor	Sales Representative Sales	 Buffalo New York	\$59,328	 Hired 09-01-2023 -	1 years	 Female  Male
00-10113173	 Carol Smith 37   H-Sch	Content Creator Marketing	 Detroit Michigan	\$60,340	 Hired 22-07-2022 -	2 years	 Hired  Terminated
00-10147197	 Henry Mccarthy 40   Bachelor	Operations Analyst Operations	 Buffalo New York	\$56,478	 Hired 10-03-2023 -	1 years	 Branch  HQ
00-10209961	 Daniel Graham 35   Bachelor	Sales Representative Sales	 New York City New York	\$64,892	 Terminated 05-06-2021 - 02-12-2021	0 years	
00-10213612	 Gabriel Harris 48   Bachelor	Operations Analyst Operations	 New York City New York	\$60,624	 Hired 08-10-2021 -	3 years	
00-10256489	 Sue Howe 43   Bachelor	Sales Representative Sales	 Buffalo New York	\$68,287	 Hired 06-05-2024 -	0 years	
00-10270663	 William Wilson 40   Bachelor	Sales Representative Sales	 New York City New York	\$57,572	 Hired 11-08-2017 -	7 years	
00-10274812	 Heather Madden 52   Bachelor	Inventory Specialist Operations	 Rochester New York	\$67,571	 Hired 15-10-2021 -	3 years	
00-10289289	 Robert Shields 46   Bachelor	Help Desk Technician Customer Service	 New York City New York	\$61,403	 Terminated 22-01-2024 - 20-07-2024	0 years	
00-10331931	 Gabriella Abbott 35   PhD	Sales Specialist Sales	 New York City New York	\$78,790	 Terminated 11-09-2017 - 09-03-2018	1 years	
00-10338423	 Amanda Bradley 28   PhD	Sales Specialist Sales	 Charleston West Virginia	\$78,128	 Hired 30-08-2023 -	1 years	
00-10392185	 Sherry Carpenter 47   H-Sch	Customer Service Representative Customer Service	 Raleigh North Carolina	\$59,847	 Hired 09-03-2016 -	8 years	
00-10404729	 John Grimes 43   Bachelor	Help Desk Technician Customer Service	 Virginia Beach Virginia	\$58,407	 Terminated 04-03-2022 - 31-08-2022	0 years	
00-10412827	 Savannah Howard 40   H-Sch	Inventory Specialist Operations	 Raleigh North Carolina	\$63,356	 Hired 22-09-2019 -	5 years	

AVG(-1.0), AVG(-1.0), AVG(-1.0), AVG(-1.0), AVG(-1.0) and sum of Length of Hire for each Employee ID. Details are shown for Age Groups, Hiredate Year and Termdate Year. For pane AVG(-1.0): Color shows details about Gender. Shape shows details about Gender. The marks are labeled by Full Name, sum of Age and Education Level. For pane AVG(-1.0) (2): The marks are labeled by Job Title and Department. For pane AVG(-1.0) (3): Color shows details about Location. The marks are labeled by State and City. For pane AVG(-1.0) (4): The marks are labeled by sum of Salary. For pane AVG(-1.0) (5): Color shows details about Status. The marks are labeled by Status, Hiredate and Termdate. For pane Sum of Length of Hire: Color shows details about Status. The marks are labeled by sum of Length of Hire. The view is filtered on Location, Status, Gender, Hiredate Year, Employee ID, Full Name, Age Groups, Education Level, Job Title, Department, State, City, sum of Salary, Hiredate, Termdate Year and sum of Length of Hire. The Location filter keeps Branch and HQ. The Status filter keeps Hired and Terminated. The Gender filter keeps Female and Male. The Hiredate Year filter keeps 10 of 10 members. The Employee ID filter keeps 15 of 8,950 members. The Full Name filter keeps 8,402 of 8,402 members. The Age Groups filter keeps 25-34, 35-44, 45-54, 55+ and <25. The Education Level filter keeps Bachelor, H-Sch, Master and PhD. The Job Title filter keeps 28 of 28 members. The Department filter keeps 7 of 7 members. The State filter keeps 8 of 8 members. The City filter keeps 24 of 24 members. The sum of Salary filter includes everything. The Hiredate filter keeps 3,192 of 3,192 members. The Termdate Year filter keeps 11 of 11 members. The sum of Length of Hire filter includes everything.