

HR Analytics Dashboard

Human Resources

Research & Development

Sales

Count of Employee

1413

Attrition Count

229

Average Age

37

Avg Experience

7.0

Avg Salary

6.5K

Attrition_Count by Gender

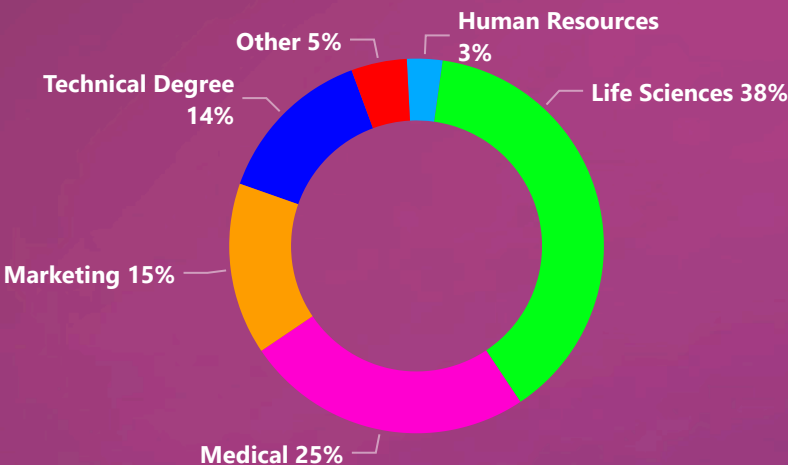
Male

136

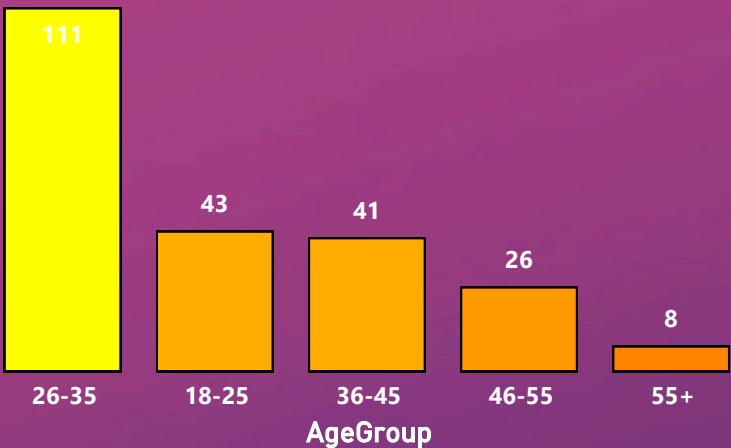
Female

76

Attrition_Count by EducationField

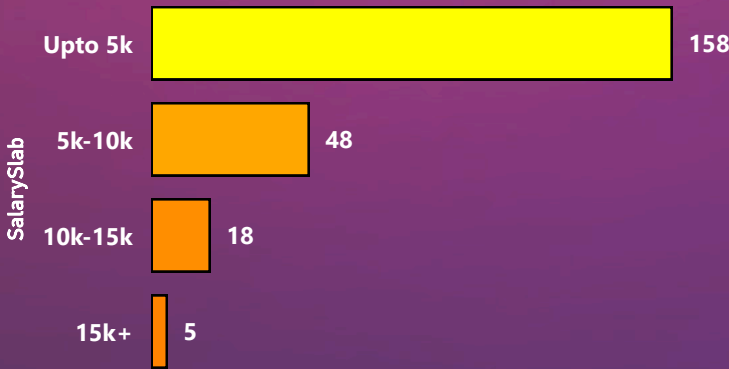


Attrition_Count by AgeGroup



JobRole	1	2	3	4	Total
Sales Representative	7	10	9	7	33
Sales Executive	16	9	18	12	55
Research Scientist	11	10	14	9	44
Research Director	0	1	1	0	2
Manufacturing Director	2	2	3	2	9
Manager	1	2	1	1	5
Laboratory Technician	18	8	21	13	60
Human Resources	5	2	3	2	12
Healthcare Representative	2	2	1	4	9
Total	62	46	71	50	229

Attrition_Count by Salary Slab



Attrition_Count by Experience



Attrition_Count by Job Role

