

Expense Tracker Dashboard

Person

Student

Year


2020

 Generate Report

Select Graph

Monthly Expense

 Show Selected Graph

 Reset

Expense Tracker Dashboard

Person

Student


Year

2020

 Generate Report

Select Graph

Monthly Expense

 Show Selected Graph Reset






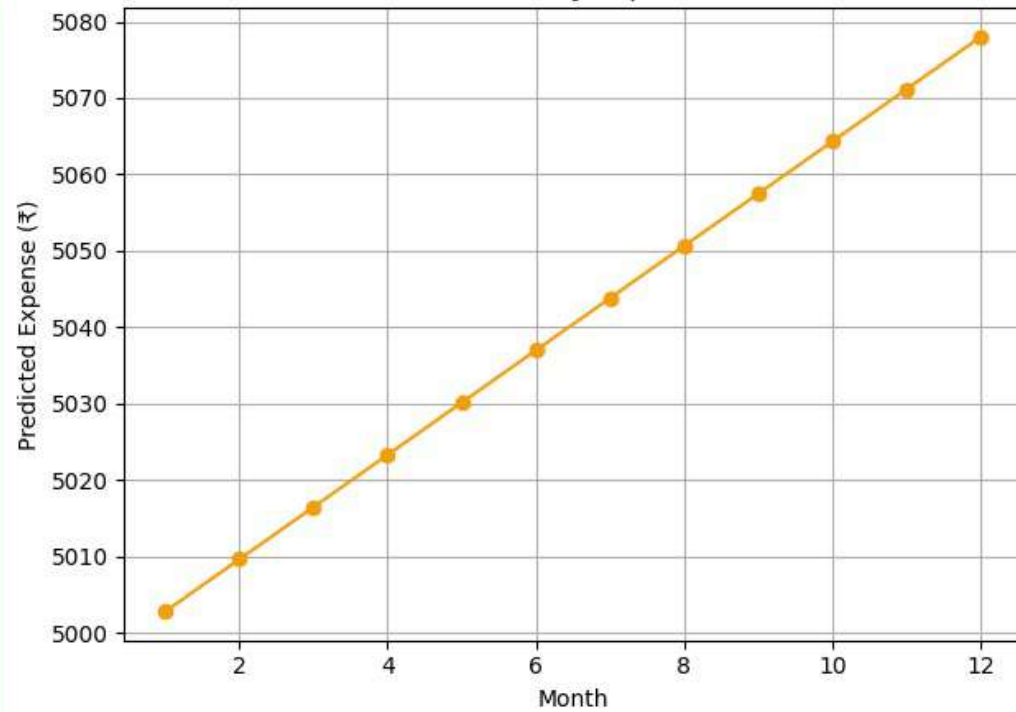
 Year: 2020
 Person: Student
 Income : ₹64390.0
 Expense : ₹53981.0
 Savings : ₹10409.0

Figure 1

Forecasted Monthly Expenses (2021)



Expense Tracker Dashboard

Person

ent

Year

0

Rate Report

t Graph

Next Year)

Selected Graph

Reset

020

Student

: ₹64390.0

: ₹53981.0

Savings : ₹10409.0

