

# ANALYSIS OF CRYPTO CURRENCY GROWTH IN LAST 5 YEAR

Year, Qu... ▾

✓ ☐ 2013

✓ ☐ 2014

✓ ☐ 2015

✓ ☐ 2016

✓ ☐ 2017

✓ ☐ 2018

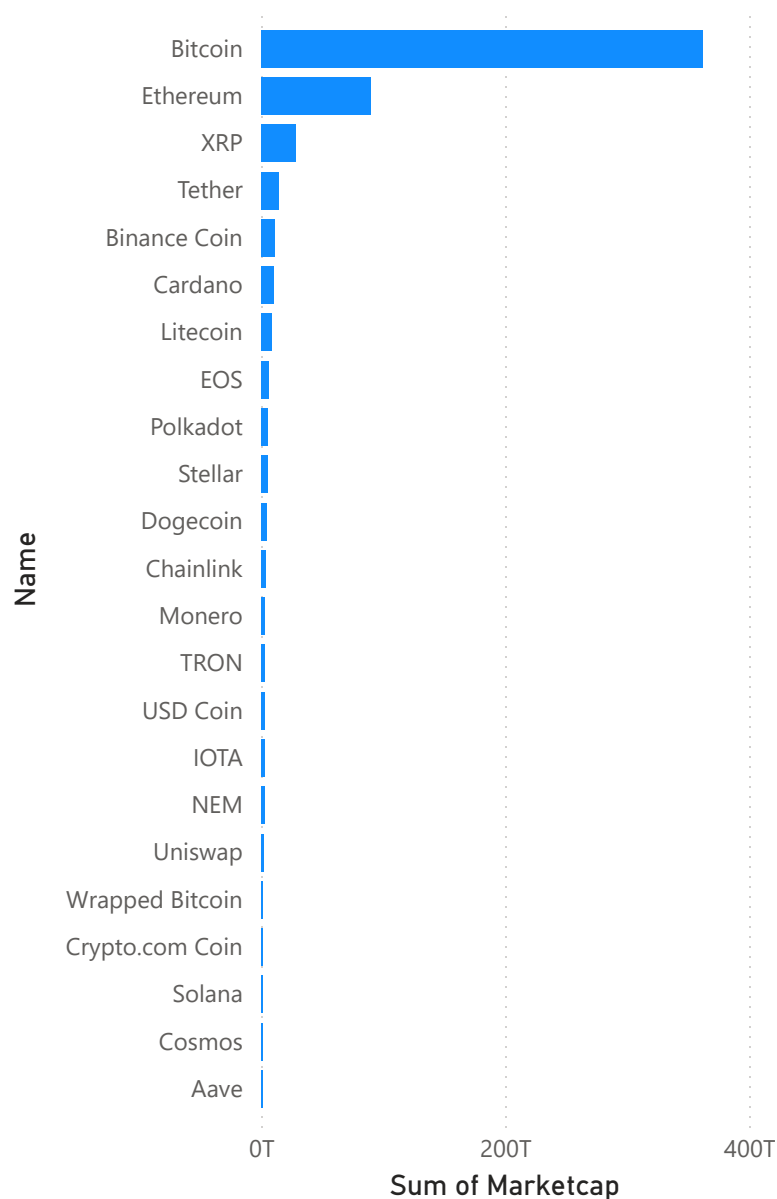
✓ ☐ 2019

✓ ☐ 2020

✓ ☐ 2021

Symbol	Sum of Marketcap
AAVE	871,375,598,872.77
ADA	10,447,146,081,729.67
ATOM	1,126,342,764,539.61
BNB	11,298,898,801,247.00
BTC	361,540,292,806,636.60
CRO	1,388,779,631,767.58
DOGE	4,859,070,845,681.55
DOT	5,290,731,251,713.87
EOS	5,778,001,750,802.91
ETH	90,117,014,487,265.53
LINK	3,455,079,156,205.60
ITC	8,776,010,338,488.53
<b>Total</b>	<b>572,153,981,647,772.60</b>

Sum of Marketcap by Name



572.1...

Sum of Marketcap

112.08T

Sum of Volume

37.68M

Sum of High

35.34M

Sum of Low

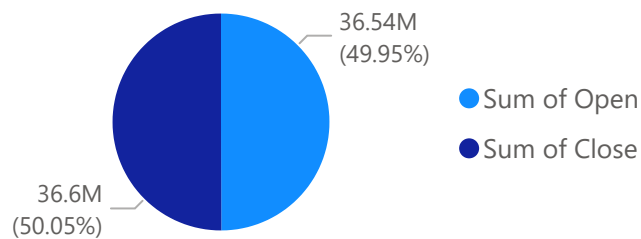
36.54M

Sum of Open

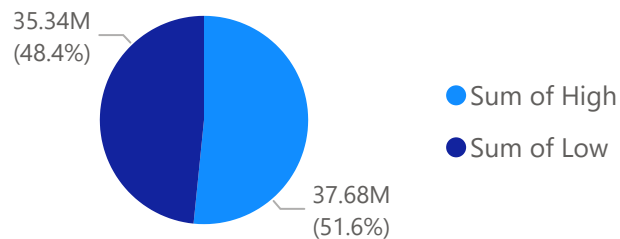
36.60M

Sum of Close

Sum of Open and Sum of Close



Sum of High and Sum of Low



Sum of Marketcap

Sum of Volume

