

118.69M

Total sales

7

Total no. of rows

21M

mexico Sales

59.96K

Max gross scale price

06-08-2024 00...

Today's date

169.81K

Average Sales

3

blank rows

152.54K

Avg Sale Price

06-08-2024

00:27:40

Now

7

no. of employe

5

Distinct count

45.30M

Mexico and france total sales

68.81M

IN

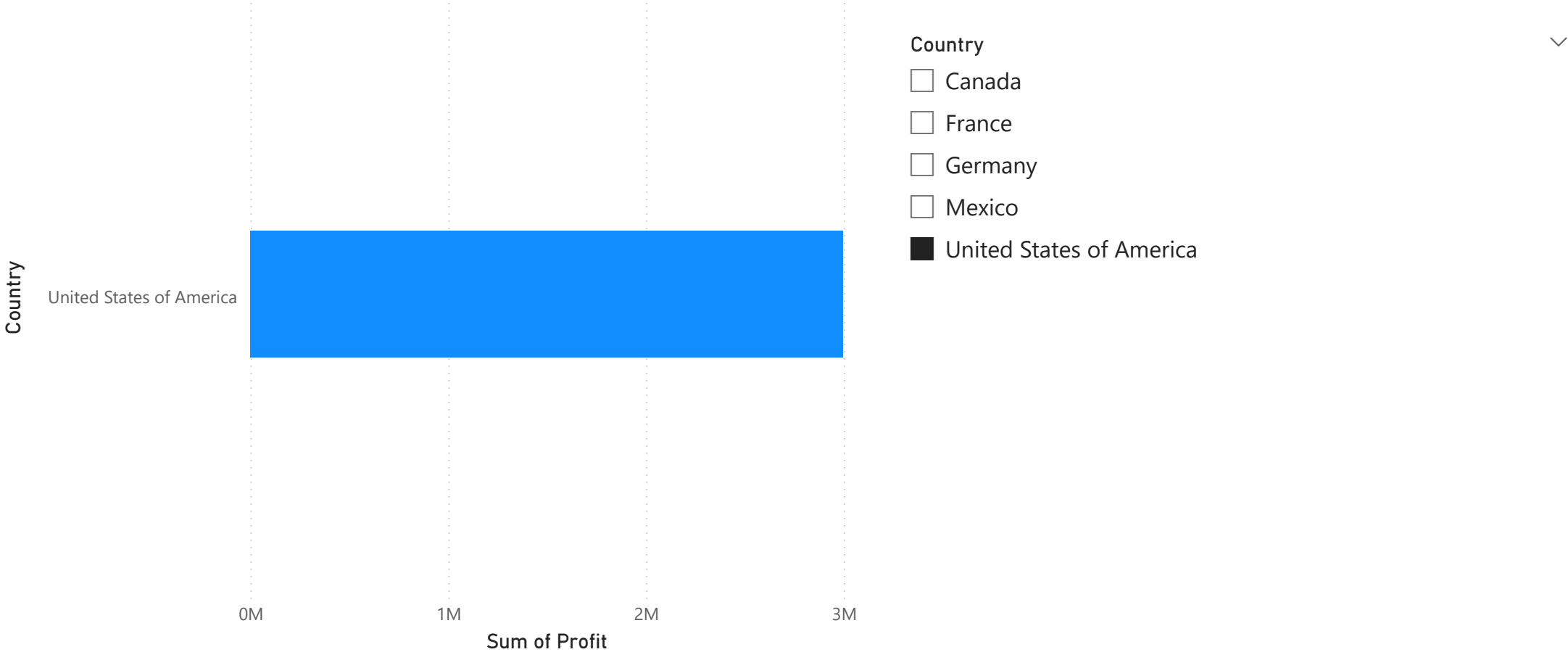
7

occupied rows

-5.48K

Min Profit

Profit byUnited States of America



Page 1

58K

1

Page 2

33K

2

Page 3

25K

3

Page 4

4163

5

17K

4

ⓧ

[See details](#)

17K

6

59K

7

84K

8

4163

9

75K

10

2791

11

1474

12

81K

13

24K

14

28K

15

15K

16

blinkit

India's Lat Minute App

FILTER PANEL

Outlet Location Type

All

Outlet Size

All

Item Type

All

\$1.20M

TOTAL SALES

\$141

AVG SALES

8523

NO. OF ITEMS

3.9

AVG RATING

TotalSales

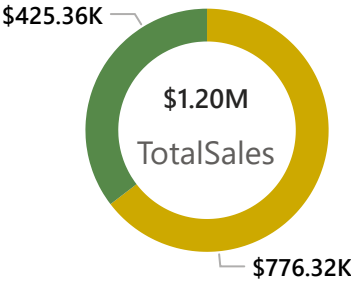
AvgSales

No. Of Items

Avg Rating

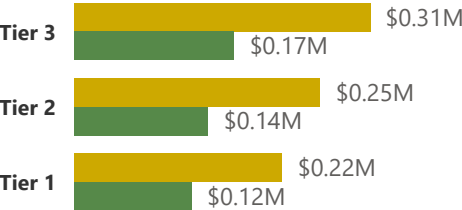
FAT CONTENT

Item ... Low Fat Regular

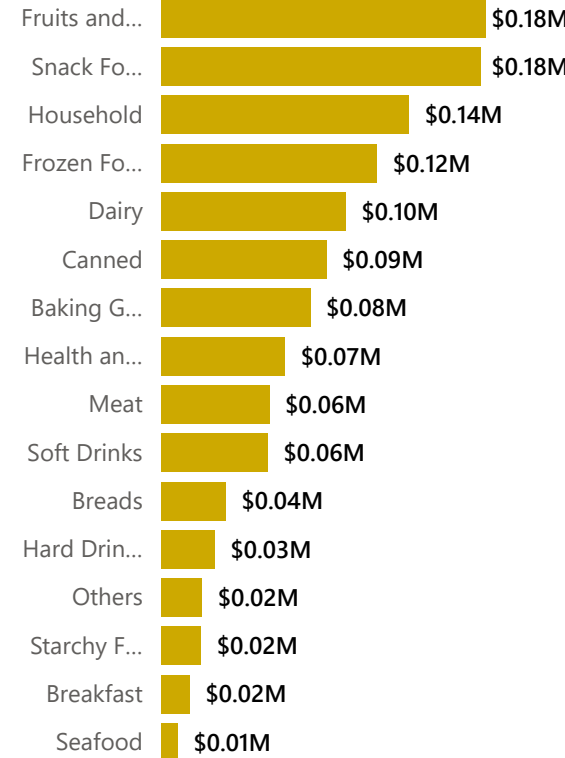


FAT BY OUTLET

Item ... Low Fat Regular

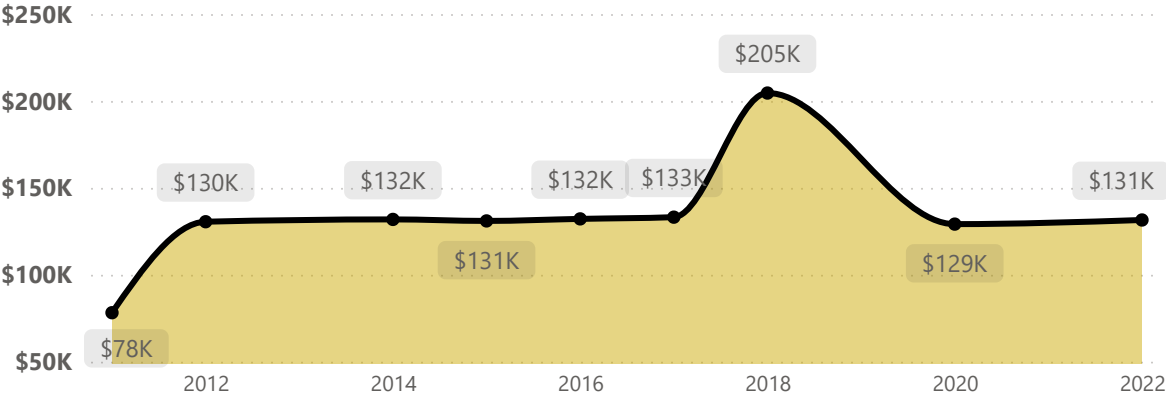


ITEM TYPE



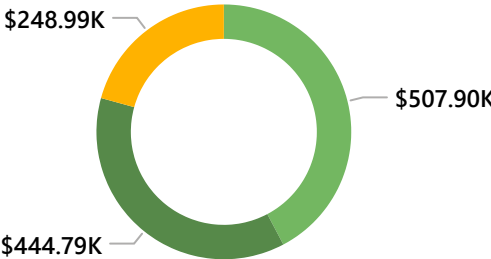
TotalSales

OUTLET ESTABLISHMENT

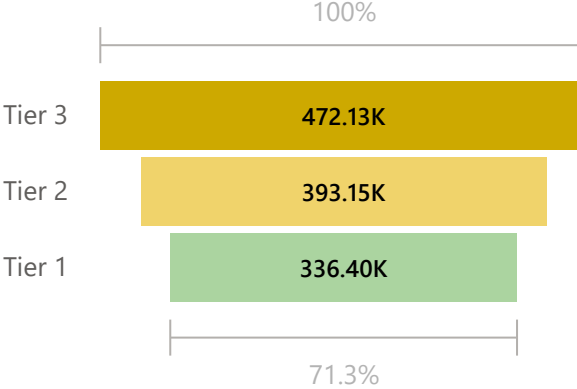


OUTLET SIZE

Outlet ... Medium Small High



OUTLET LOCATION



OUTLET TYPE

Outlet Type	TotalSales	No. Of Items	AvgSales	Item Visibility
Supermarket Type1	\$787.55K	5577	\$141	0.06
Grocery Store	\$151.94K	1083	\$140	0.10
Supermarket Type2	\$131.48K	928	\$142	0.06
Supermarket Type3	\$130.71K	935	\$140	0.06