

HR ANALYTICS DASHBOARD

Associates
Degree

Bachelor's
Degree

Doctoral Degree

High School

Master's Degree

1470

OverAll Employees

237

Attrition

16.12%

Attrition Rate

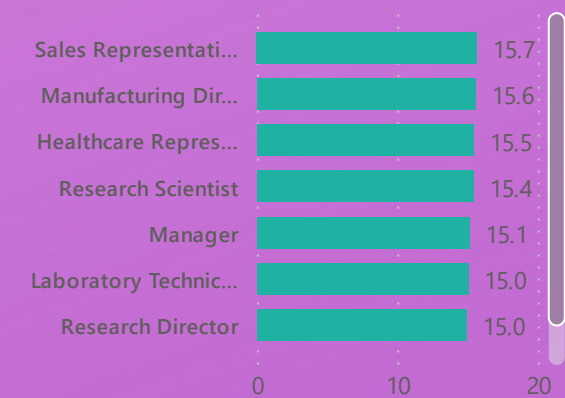
1233

Active Employees

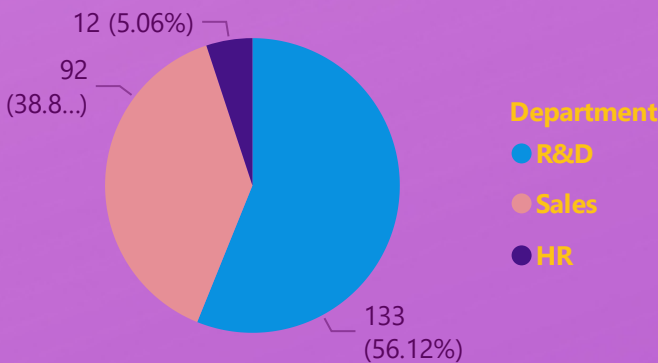
37

Average Age

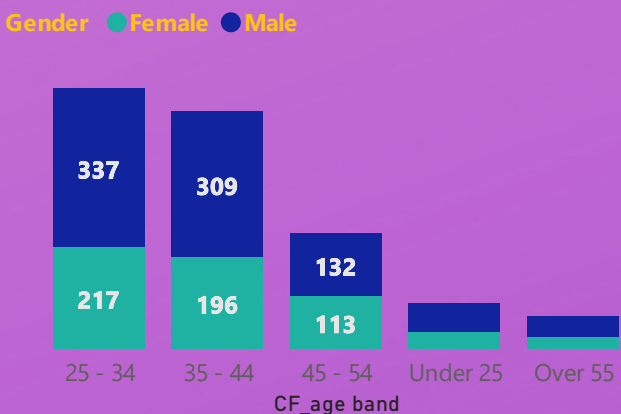
Average Hike by Job



Department Wise Attrition



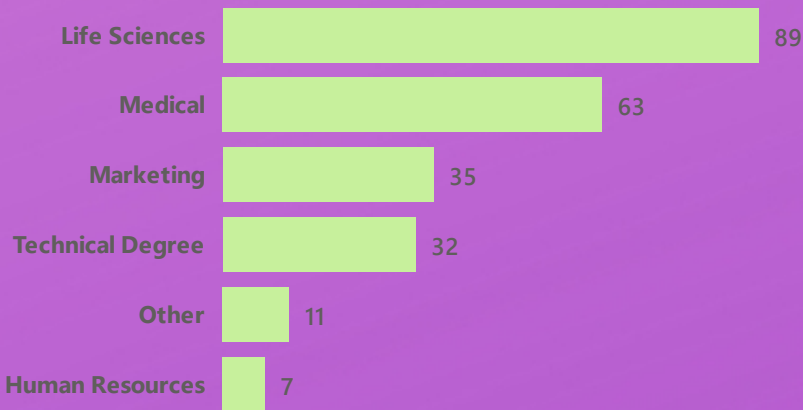
Number Of Employee By Age Group



Job Satisfaction

Job Role	1	2	3	4	Total
Sales Representative	12	21	27	23	83
Sales Executive	69	54	91	112	326
Research Scientist	54	53	90	95	292
Research Director	15	16	27	22	80
Manufacturing Director	26	32	49	38	145
Manager	21	21	27	33	102
Laboratory Technician	56	48	75	80	259

Education Field Wise Attrition



Attrition Rate By Gender Of Different Ages

