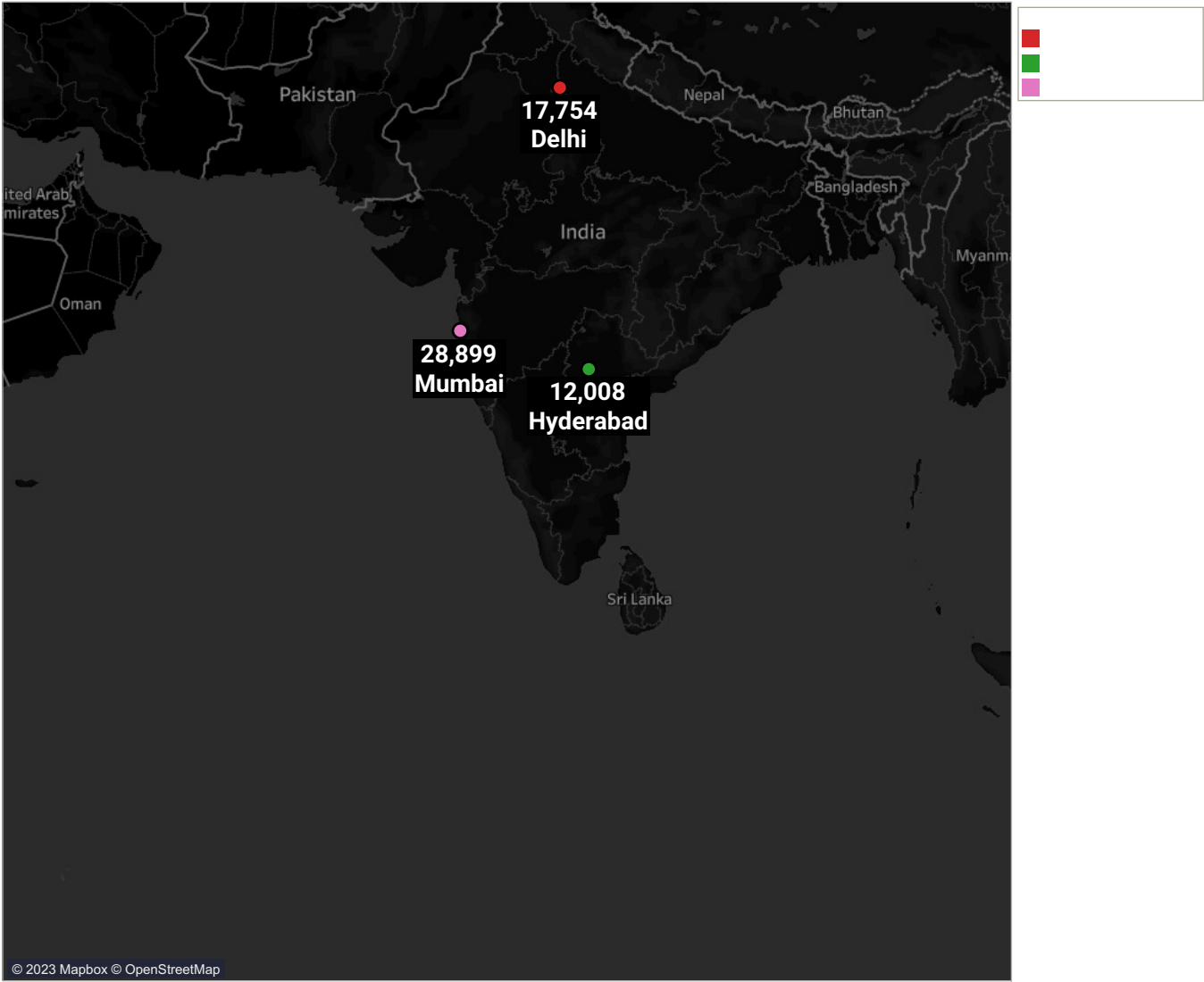


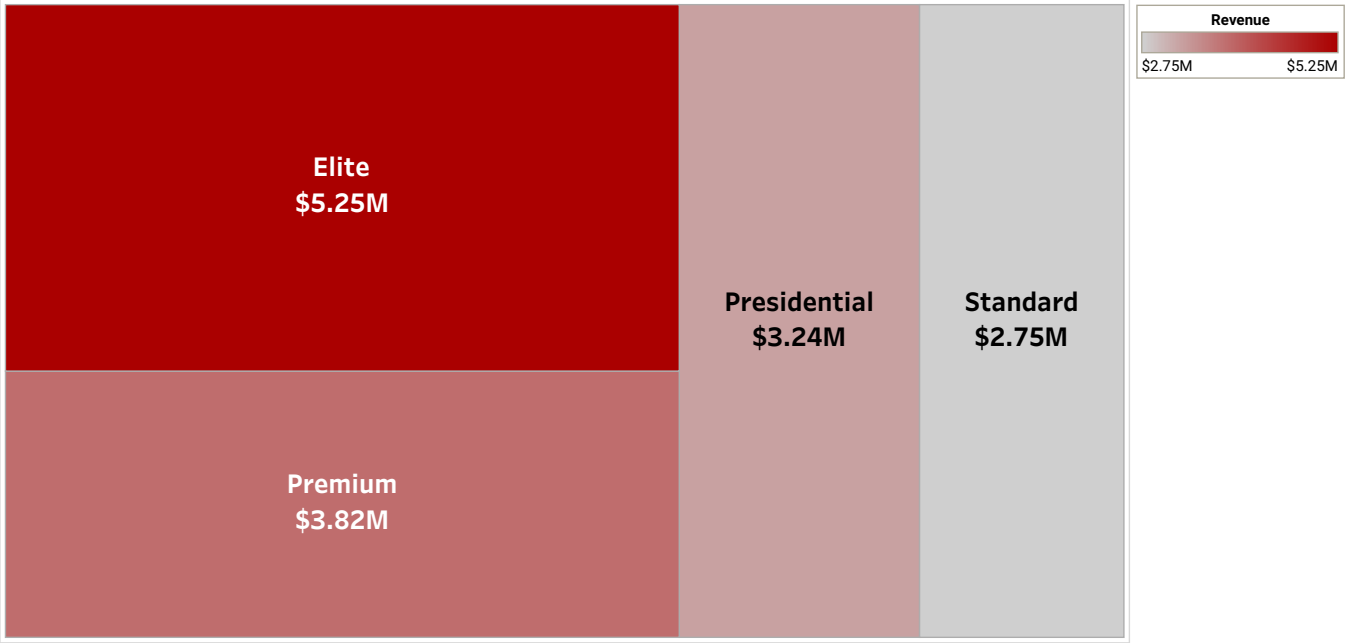
Radisson Analysis Story

| | | | |
|--|---|---|--|
| Mumbai has made Highest Number of Successful Bookings-28,899 | Elite and Premium room classes are the top 2 highest revenue contributors | Other Platforms and Make your trip contributed 42% of the total checkout bookings | All properties have average 25% cancellation rate and 50% Occupancy rate |
|--|---|---|--|



Radisson Analysis Story

| | | | |
|--|---|---|--|
| Mumbai has made Highest Number of Successful Bookings-28,899 | Elite and Premium room classes are the top 2 highest revenue contributors | Other Platforms and Make your trip contributed 42% of the total checkout bookings | All properties have average 25% cancellation rate and 50% Occupancy rate |
|--|---|---|--|



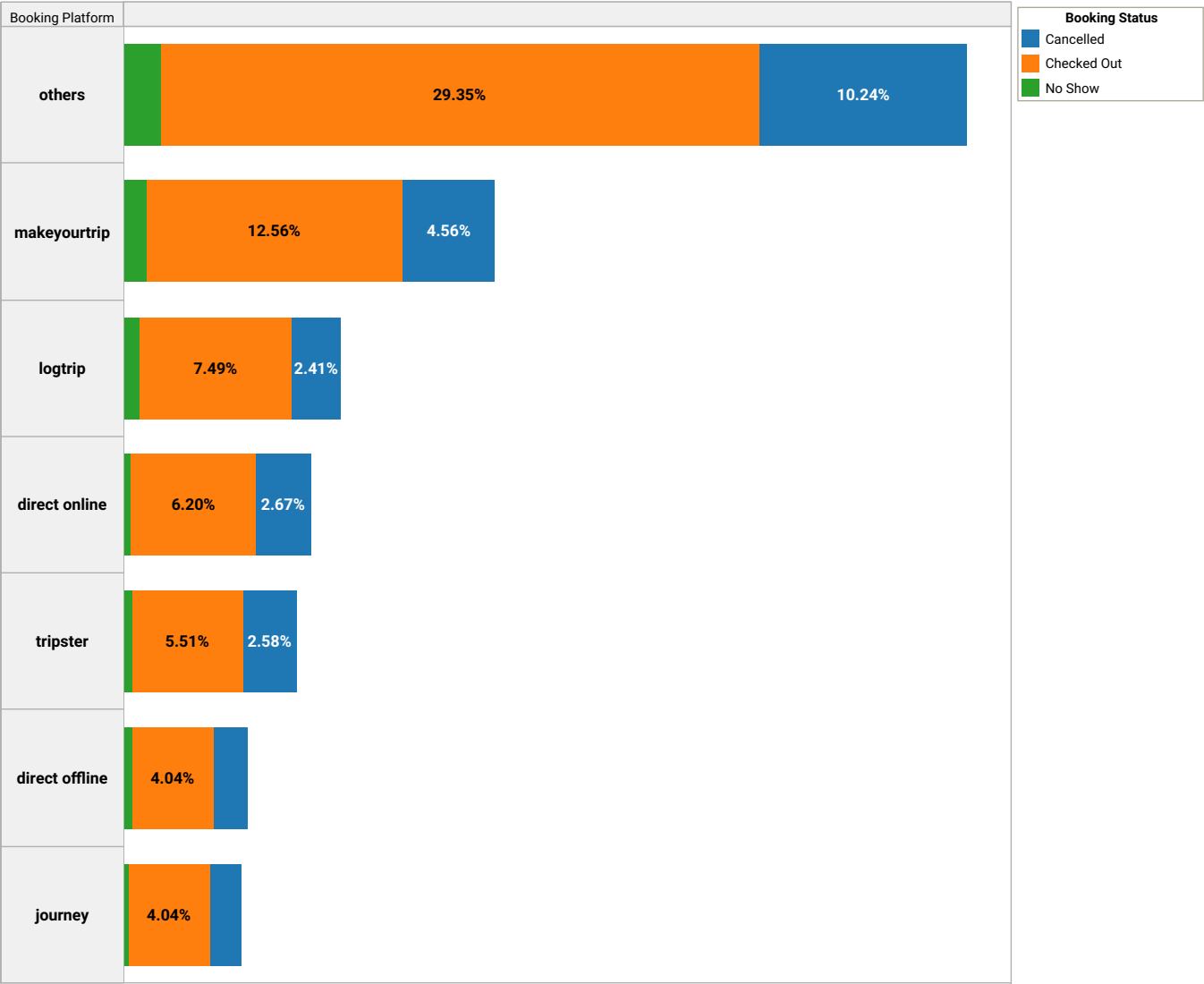
Radisson Analysis Story

Mumbai has made Highest Number of Successful Bookings-28,899

Elite and Premium room classes are the top 2 highest revenue contributors

Other Platforms and Make your trip contributed 42% of the total checkout bookings

All properties have average 25% cancellation rate and 50% Occupancy rate



Radisson Analysis Story

| | | | |
|--|---|---|--|
| Mumbai has made Highest Number of Successful Bookings-28,899 | Elite and Premium room classes are the top 2 highest revenue contributors | Other Platforms and Make your trip contributed 42% of the total checkout bookings | All properties have average 25% cancellation rate and 50% Occupancy rate |
|--|---|---|--|

| Property Na.. | Property Id .. | Revenue | Capacity | Successful Booki.. | Occupancy % | Cancelled Bookings % | |
|------------------|----------------|---------|----------|--------------------|-------------|----------------------|--|
| Radisson Bay | 16562 | \$0.73M | 6,542 | 3,538 | 54.08% | 35.29% | |
| | 17562 | \$0.74M | 5,528 | 2,508 | 45.37% | 28.00% | |
| Radisson Blu | 16561 | \$0.83M | 4,860 | 3,230 | 66.46% | 35.71% | |
| | 17561 | \$1.04M | 5,672 | 3,788 | 66.78% | 20.55% | |
| Radisson City | 16560 | \$0.86M | 6,338 | 3,429 | 54.10% | 18.57% | |
| | 17560 | \$1.33M | 8,203 | 4,409 | 53.75% | 22.73% | |
| | 18560 | \$0.63M | 7,264 | 4,859 | 66.89% | 22.50% | |
| Radisson Exotica | 16559 | \$1.72M | 8,027 | 5,353 | 66.69% | 24.04% | |
| | 17559 | \$1.33M | 6,737 | 4,516 | 67.03% | 22.99% | |
| | 18559 | \$0.68M | 8,534 | 3,868 | 45.32% | 32.53% | |
| Radisson Grands | 16558 | \$0.57M | 3,473 | 2,311 | 66.54% | 22.00% | |
| | 17558 | \$1.09M | 6,801 | 3,688 | 54.23% | 31.58% | |
| | 18558 | \$0.70M | 6,051 | 3,281 | 54.22% | 17.19% | |
| Radisson Palace | 16563 | \$1.39M | 7,801 | 5,246 | 67.25% | 21.50% | |
| | 17563 | \$1.41M | 6,933 | 4,637 | 66.88% | 29.35% | |