

STORE SALES DASHBOARD

Sales

1.6M

Orders

22K

Profit

175.3K

Delivery

-4

Region

Central

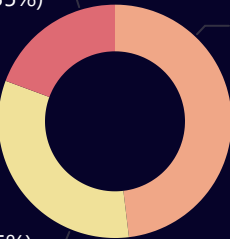
East

South

West

Sales Segment

303.06K (19.35%)



753K (48.09%)

509.74K (32.55%)

Segment

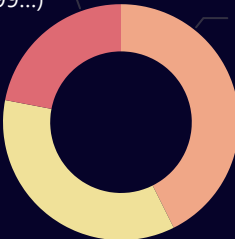
Consumer

Corporate

Home Office

Sales Profit

344.39K (21.99...)



667.42K (42.62%)

553.99K (35.38%)

Payment Mode

COD

Online

Cards

Sales Category

Office Sup...

0.64M

Technology

0.47M

Furniture

0.45M

Sales Sub-Category

Phones

0.20M

Chairs

0.18M

Binders

0.17M

Storage

0.15M

Sales Ship Mode

Standard Class

0.42M

Second Class

0.15M

First Class

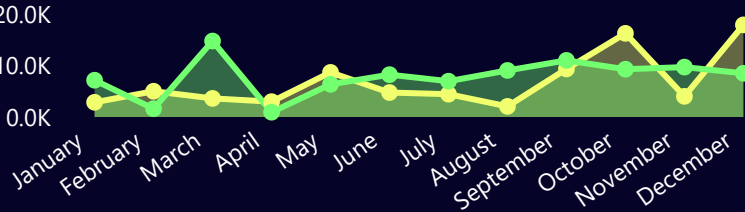
0.10M

Same Day

0.04M


Profit by Month and Year

Year ● 2022 ● 2023



Sales by Month and Year

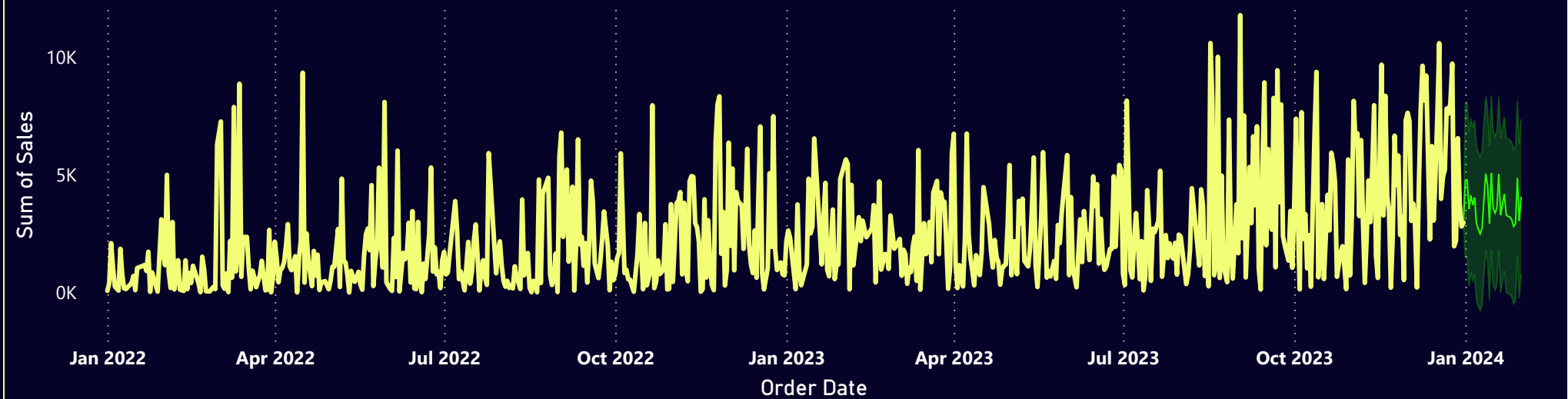
Year ● 2022 ● 2023



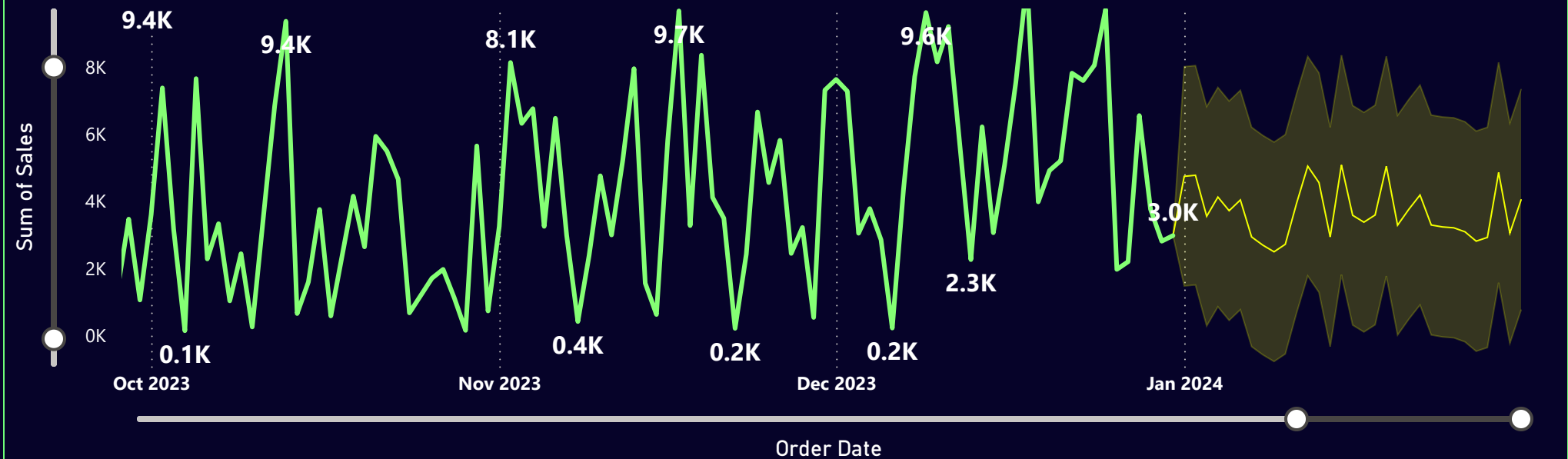
Sales & Profit by State



Sales Forecast - 1 Month



Sales Forecast - 1 Month



Sales by State

