

Road_Surface

All

ROAD ACCIDENT ANALYSIS

Weather_Conditions (groups)

All

total cy casualties

195.7K

-11.9%

total cy accident

144.4K

-11.7%

cy fatal casualties

2.9K

-32.5%

cy serious casualties

27.0K

-16.2%

cy sight casualties

165.8K


-10.6%

casualties by vichle type



AGRICULTURE

399



BIKE

15610



BUS

6573



CAR

155804



OTHERS

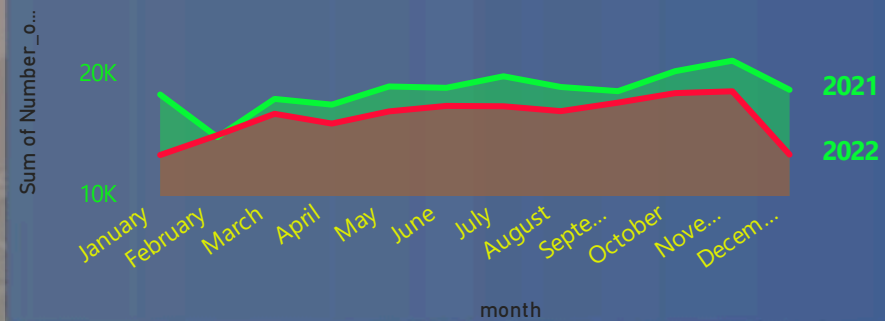
1446



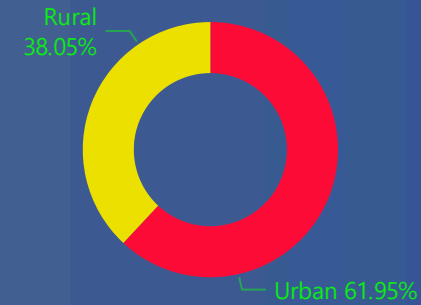
VAN

15905

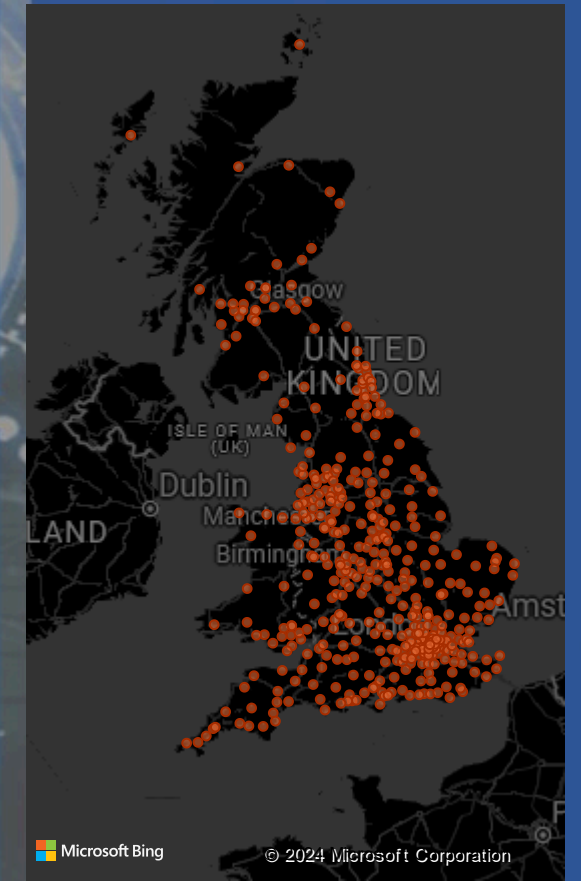
cy casualties and py casualties monthly trend



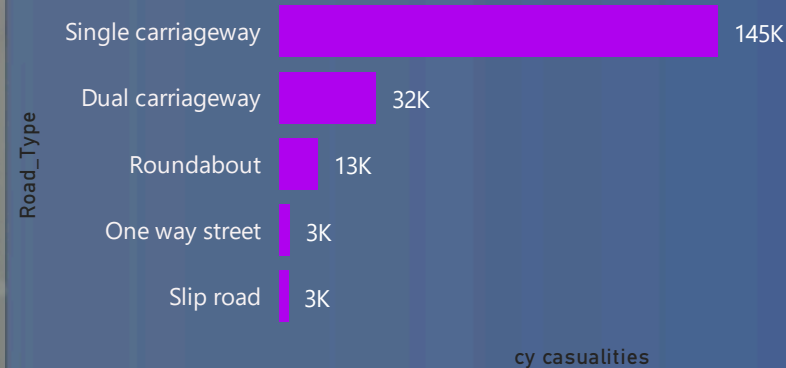
cy casualties by Urban_or_Rural_



casualties by Locationl_



cy casualties by Road_Type



casualties by light cond._

