

Week_num2	Previous_Week_Revenue	Current_Week_Revenue	Week_over_week
52	2218689	1828191	-17.60%
51	1078915	2218689	105.64%
50	1131281	1078915	-4.63%
49	2108686	1131281	-46.35%
48	1047120	2108686	101.38%
47		1047120	
45	1063063	1099070	3.39%
44	934631	1063063	13.74%
43	1080205	934631	-13.48%
42	2123952	1080205	-49.14%
41		2123952	
39	1117638	994184	-11.05%
38		1117638	
36	1116901	2209849	97.86%
35	1085576	1116901	2.89%
34	1074741	1085576	1.01%
33	982974	1074741	9.34%
32	2235740	982974	-56.03%
31	1040273	2235740	114.92%
30	1041929	1040273	-0.16%
29		1041929	
27	1103545	1044817	-5.32%
26	1115663	1103545	-1.09%
25		1115663	

# CREDIT CARD TRANSACTION REPORT

REVENUE

55M

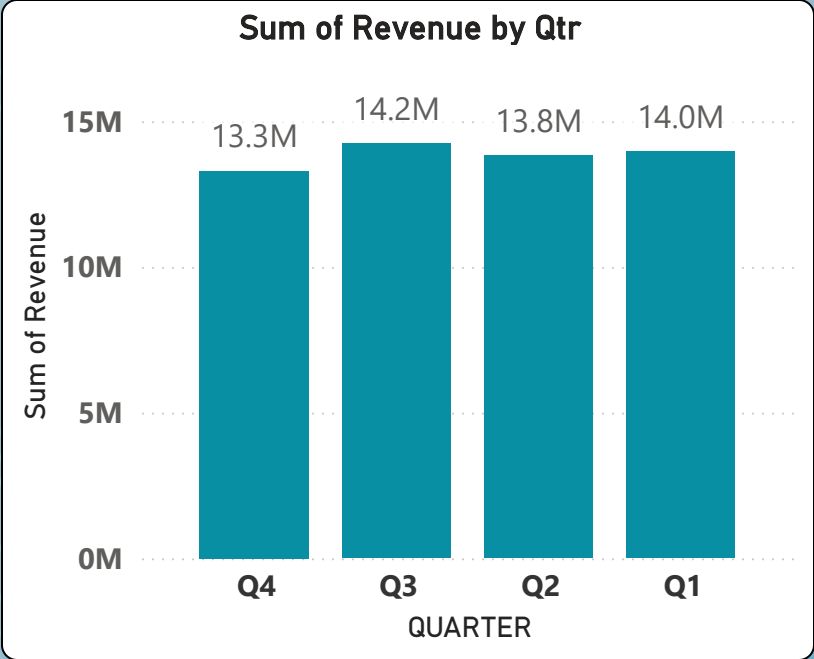
TRANSACTION AMOUNT

45M

INTEREST

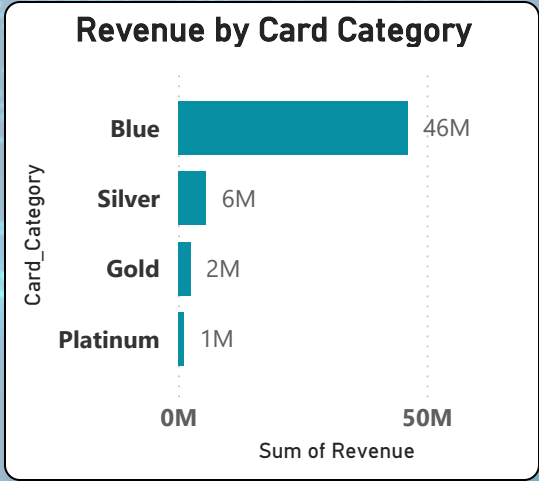
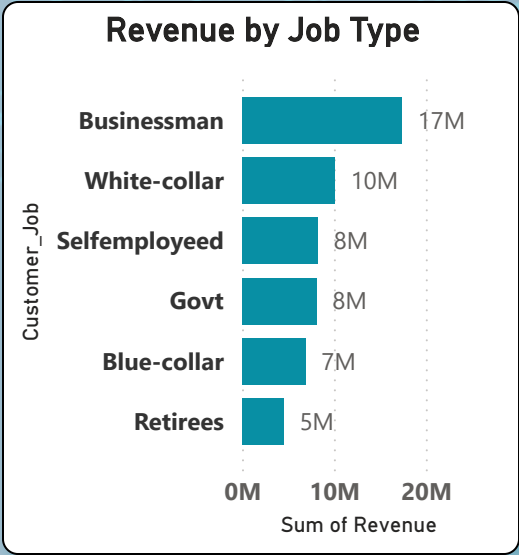
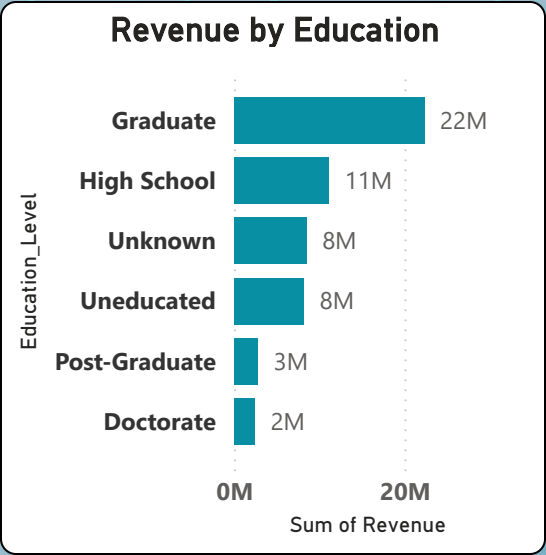
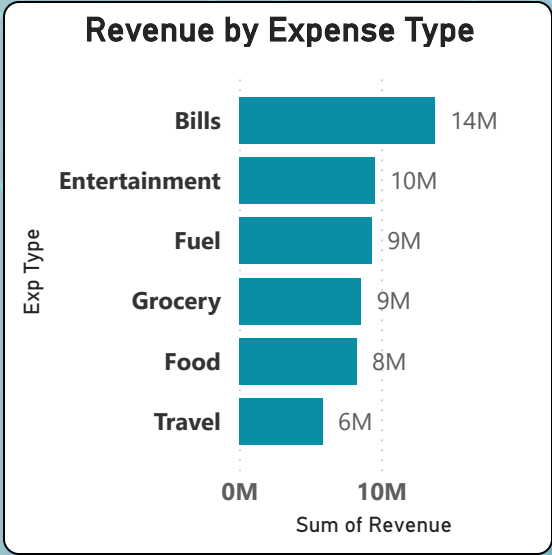
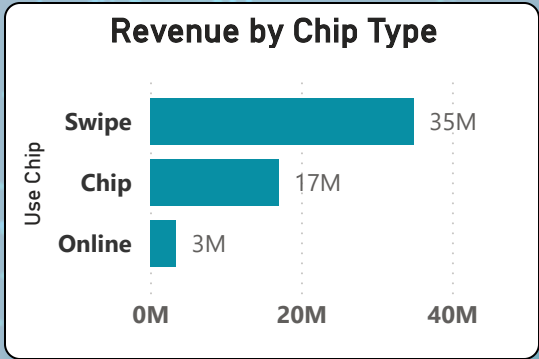
8M

Card_Category	Sum of Revenue	Sum of Total_Trans_Amt	Sum of Interest_Earned
Blue	46,139,397.74	36957875	6495888
Silver	5,586,332.28	4586746	812081
Gold	2,454,072.16	2024078	373784
Platinum	1,135,608.05	953314	161629
Total	55,315,410.23	44522013	7843382



WEEK START DATE

All



# CREDIT CARD CUSTOMER REPORT

REVENUE

55M

INCOME

576M

INTEREST

8M

Q4

Q3

Q2

Q1

WEEK START DATE

All



Silver

Blue

Gold

Platinum

Swipe

Online

Chip

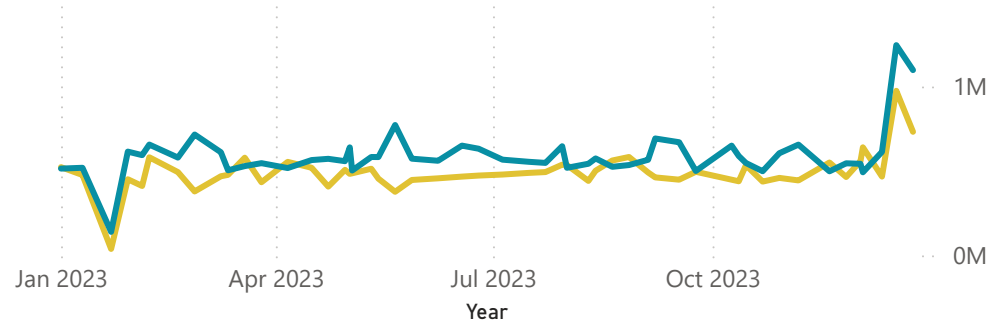
M

30.22M

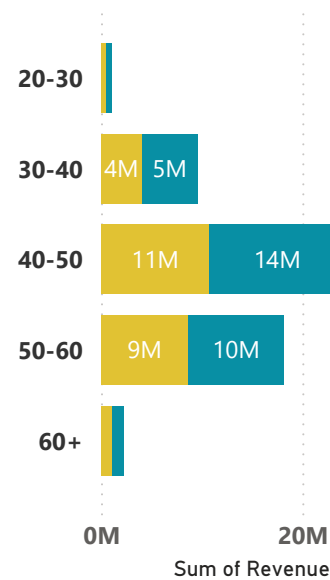
F

25.09M

Revenue by Week

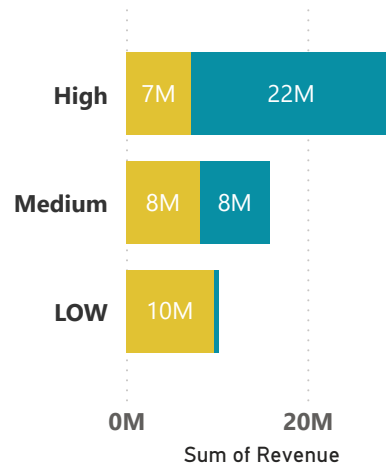


Revenue by Age Goup

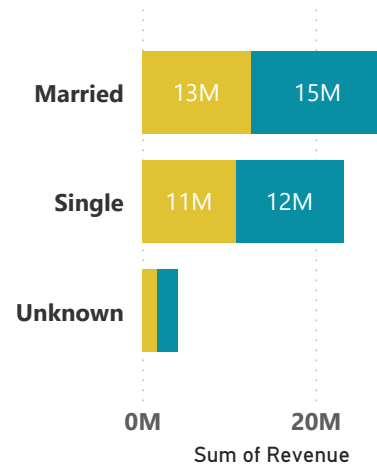


Customer_Job	Sum of Revenue	Sum of Income	Sum of Interest_Earned
Blue-collar	6,904,278.57	72262158	952801
Businessman	17,387,832.31	186959919	2539390
Govt	8,111,701.37	88773989	1160016
Retirees	4,535,184.24	48675030	630359
Selfemployeed	8,261,757.81	75313288	1119742
White-collar	10,114,655.93	103930055	1441074
Total	55,315,410.23	575914439	7843382

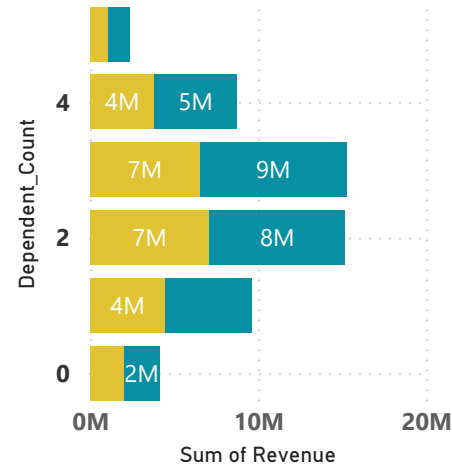
Revenue by Income Group



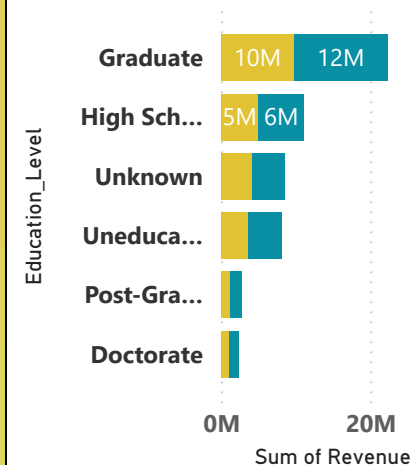
Revenue by Marital Status



Revenue by Job Tyoe



Revenue by Education Level



Top 5 State

