

blinkit

India's Last Minute App

Outlet Location Type

All

Outlet Size

All

Item Identifier

All

\$425.36K

TOTAL SALES

\$142

AVG SALES

3006

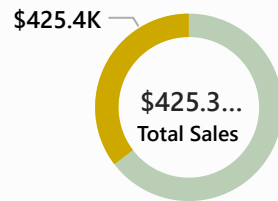
NUMBER OF ITEMS

3.9

AVG RATING

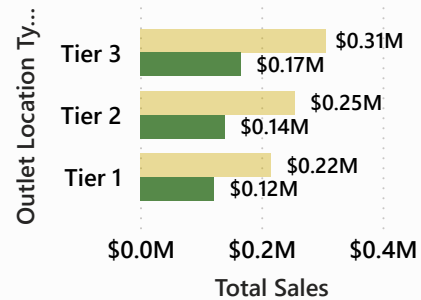
Total Sales by Item Fat Content

Low Fat Regular



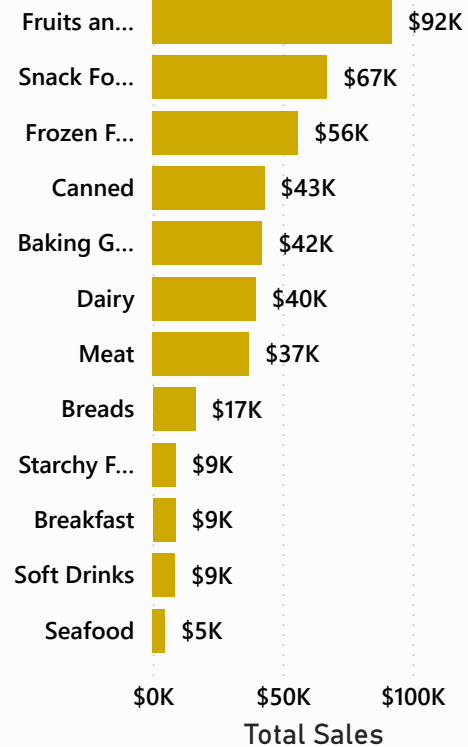
Total Sales by Outlet Location Type and Item Fat Content

Low Fat Regular

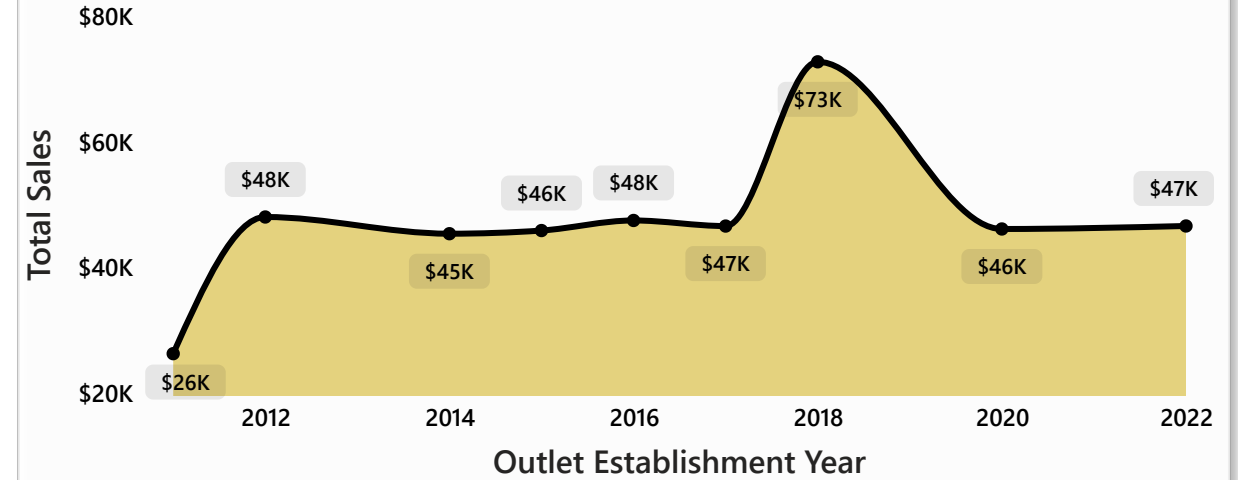


Total Sales by Item Type

Item Type

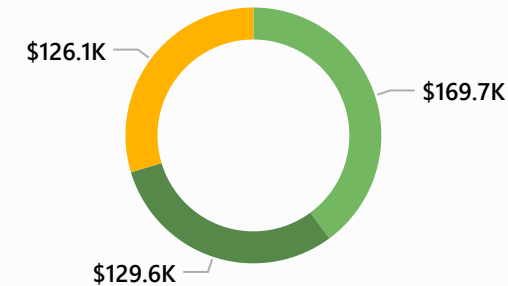


Total Sales by Outlet Establishment Year

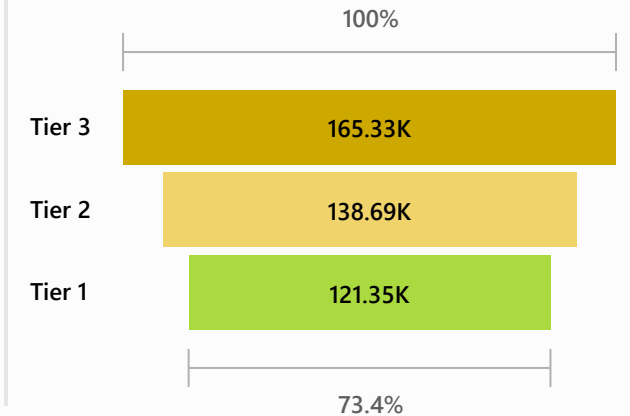


Total Sales by Outlet Size

Medium Small High



Sum of Sales by Outlet Location Type



Outlet Type

Outlet Type	Total Sales	Average Rating	Average Sales	Number of Items	Average of Item Visibility
Supermarket Type1	\$279.66K	3.92	\$142	1968	0.06
Grocery Store	\$52.12K	3.91	\$138	378	0.11
Supermarket Type3	\$46.94K	3.94	\$142	330	0.06
Supermarket Type2	\$46.63K	3.92	\$141	330	0.07