

# Patient Report

Patient c...

5191

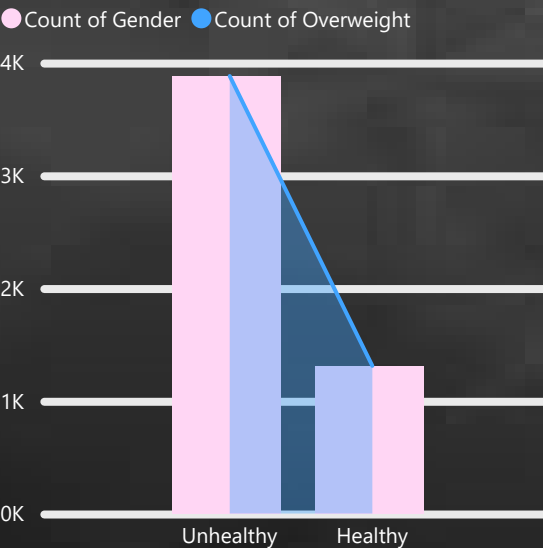
Count of Zone

Healthrisk

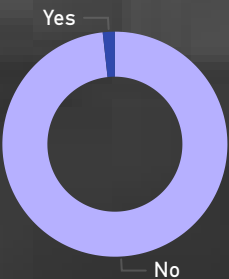
5

Count of healthRisk

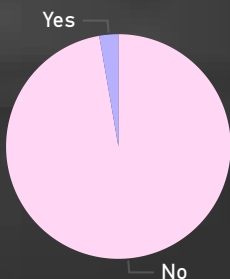
Count of Gender and Count of Overweight by ...



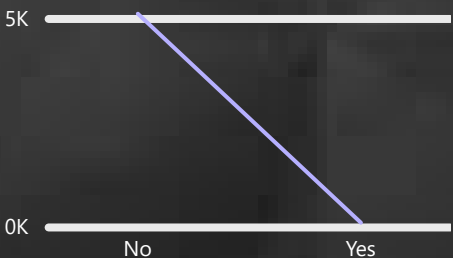
%GT Count of Zone ...



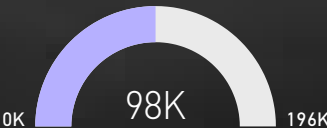
%GT Count of Zone ...



Count of Zone by Str...



Sum of Measurement




Healthy People

5191  
Count of Healthy

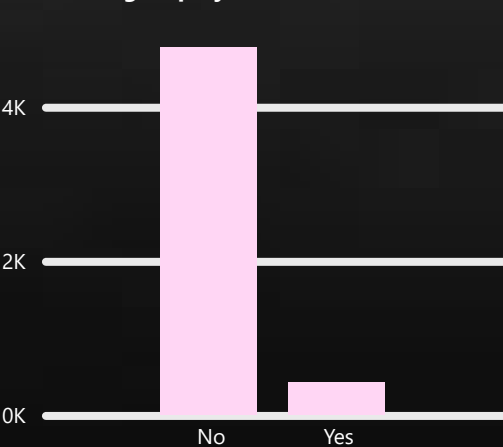
Healthy People

1409  
Count of Overweight

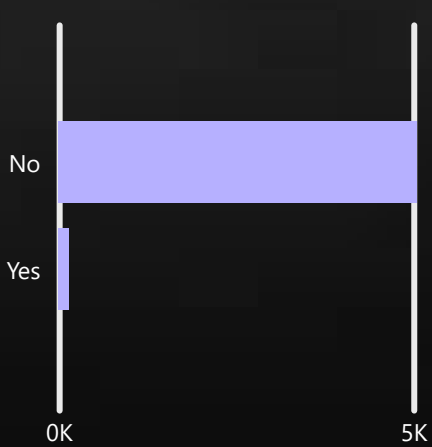
Count of BloodPressure and First AgeGrp by BMI



Count of AgeGrp by Diabetes



Count of Zone by HeartAttack



Count of Health by Gender, healthRisk and Healthy

