

Assignment-2

Name :- Sakshi Guleria

Student ID :- 8777021

Course Name :- The Emerging Interface

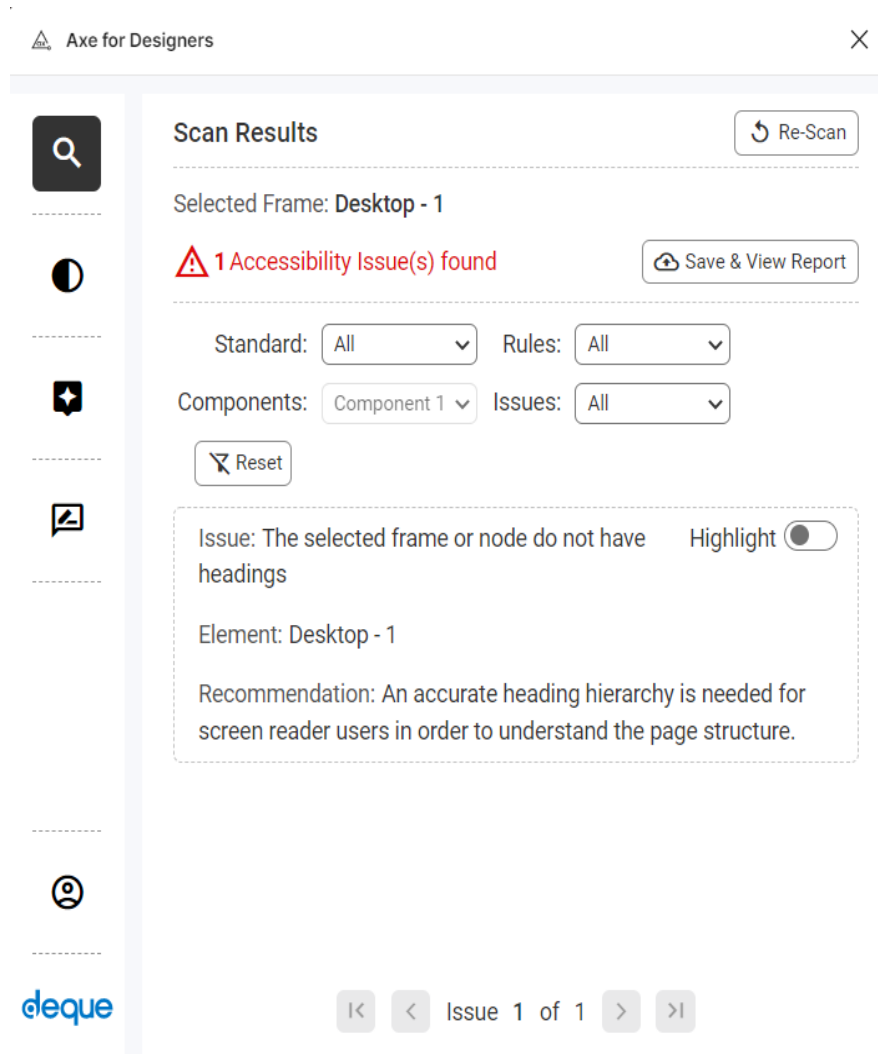
Course Code :- INFO3130

Instructor Name :- Mr. Tuan Truong

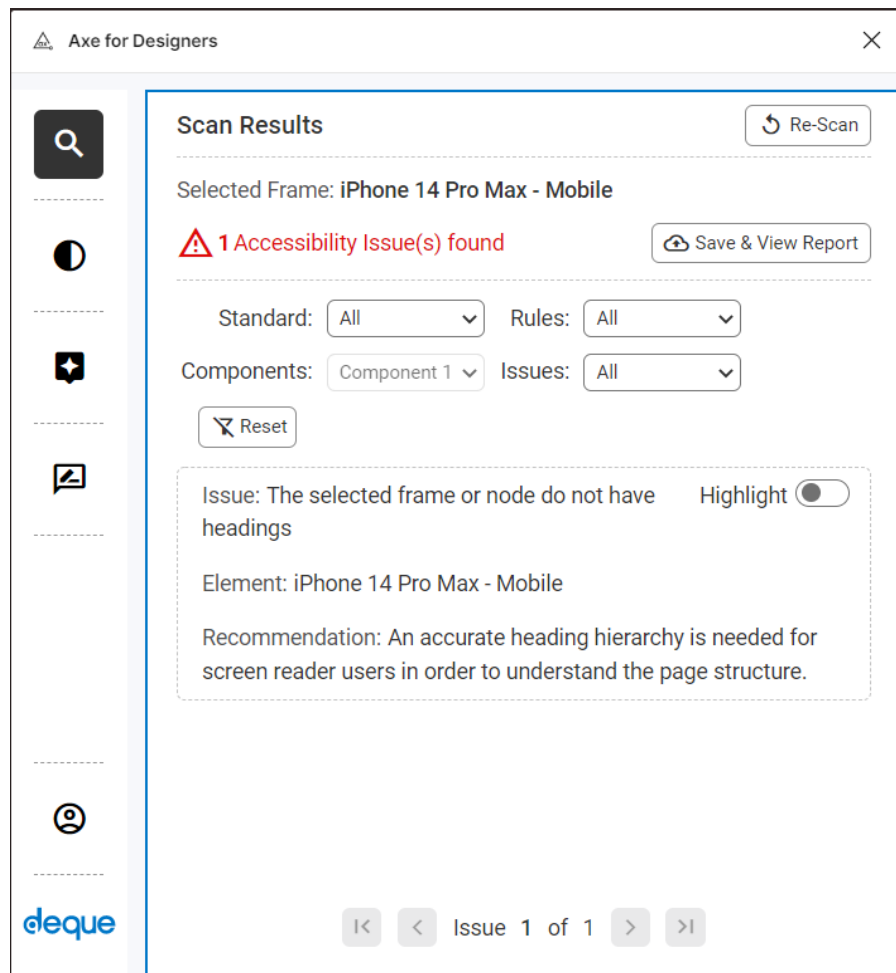
I have designed a portfolio website on figma and visual studio code. I have use three types of frames – Desktop, Mobile and Tablet to show the responsiveness of the website. I have used axe developer tool to evaluate accessibility and responsiveness. Then I have linked my website to GitHub repository to make it responsive and provided all the screenshots and links below.

Figma axe audit images


1. Desktop









2. Mobile



3. Tablet


 Axe for Designers ×

Scan Results

↻ Re-Scan

Selected Frame: iPad Pro 11" - Tablet

 **1 Accessibility Issue(s) found** ☁ Save & View Report

Standard: All Rules: All

Components: Component 1 Issues: All

🔄 Reset

Issue: The selected frame or node do not have headings Highlight ☒

Element: iPad Pro 11" - Tablet

Recommendation: An accurate heading hierarchy is needed for screen reader users in order to understand the page structure.

⏪ ⏴ Issue 1 of 1 ⏵ ⏩

Figma Link:

<https://www.figma.com/file/nC4YUxZ8We8eZmkzBuhQuV/Portfolio-Assignment2?node-id=0%3A1>

GitHub Repo:

https://github.com/SakshiGuleria/Assignment2_SG-7021

Website Link:

https://sakshiguleria.github.io/Assignment2_SG-7021/