

# HR Analytics Dashboard

Education ▼

All ▼

Employee Count

1,470

Attrition Count

237

Attrition Rate

16%

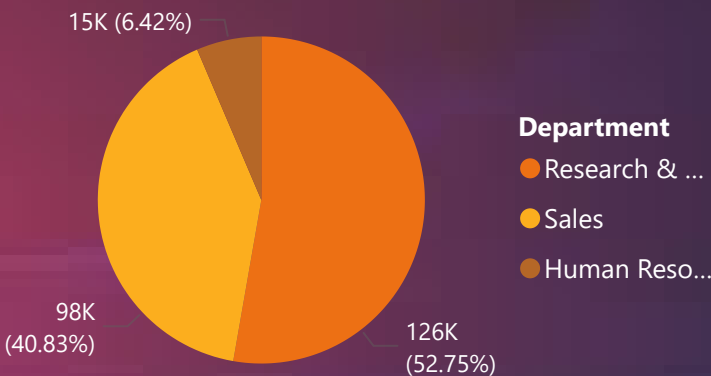
Activated Employees

1,233

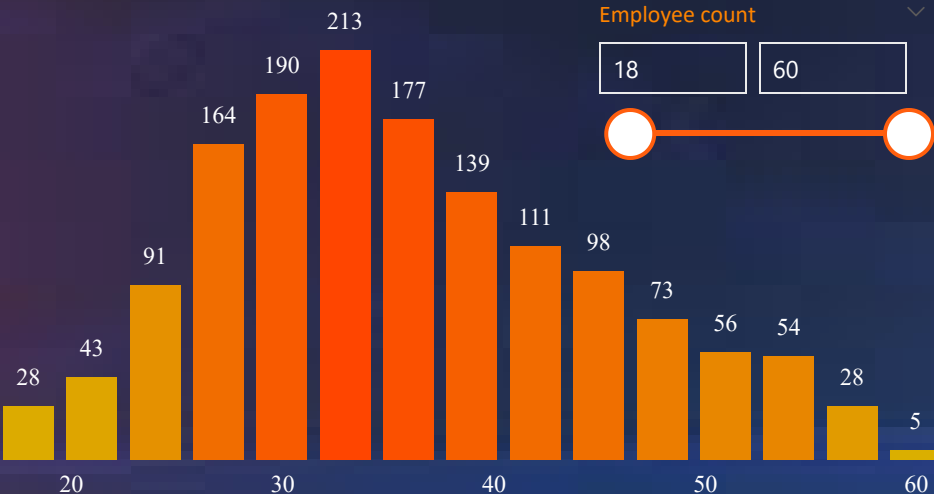
Avg. Age

58

Department Wise Attrition




No. of Employees by Age Group



Job Satisfaction Rating

JobRole	1	2	3	4	Total
Healthcare Repres...	26	19	43	43	131
Human Resources	10	16	13	13	52
Laboratory Techni...	56	48	75	80	259
Manager	21	21	27	33	102
Manufacturing Dir...	26	32	49	38	145
Research Director	15	16	27	22	80
Research Scientist	54	53	90	95	292
Sales Executive	69	54	91	112	326
Sales Representative	12	21	27	23	83
Total	289	280	442	459	1470

Education Field-wise Attrition



Attrition Rate by Gender for Different Age Group

