

HR Analysis Dashboard

1470

Total Employee

1233

Current Employee

237

Total Attrition

16.12%

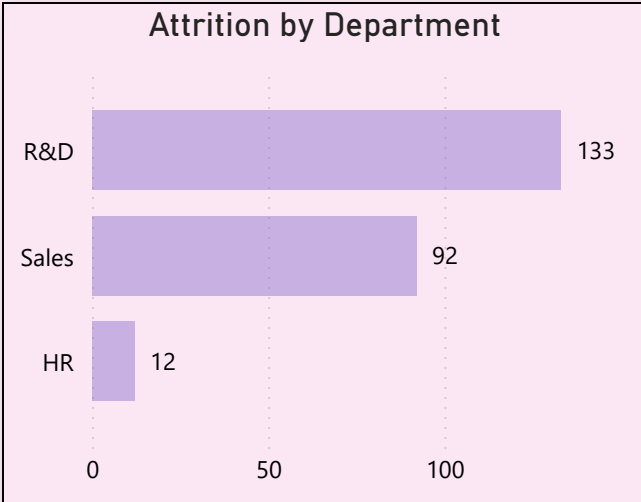
Attrition rate

37

Average of Age

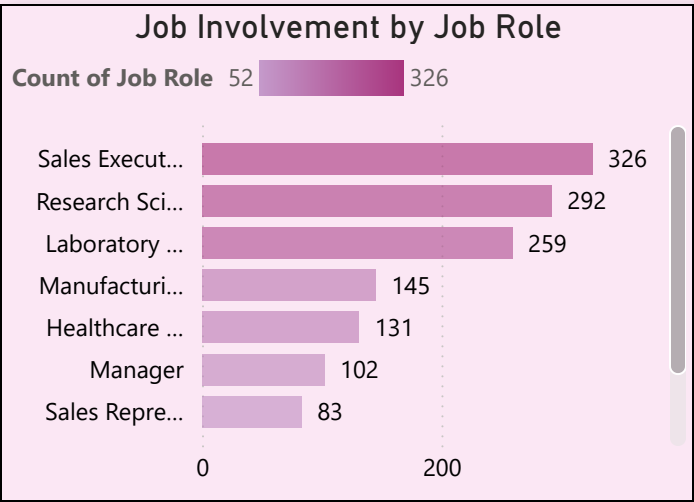
6.50K

Avg Monthly Income



Job Satisfaction Rating

Job Role	1	2	3	4
Healthcare Representative	26	19	43	43
Human Resources	10	16	13	13
Laboratory Technician	56	48	75	80
Manager	21	21	27	33
Manufacturing Director	26	32	49	38
Research Director	15	16	27	22
Research Scientist	54	53	90	95
Sales Executive	69	54	91	112
Sales Representative	12	21	27	23
Total	289	280	442	459



7

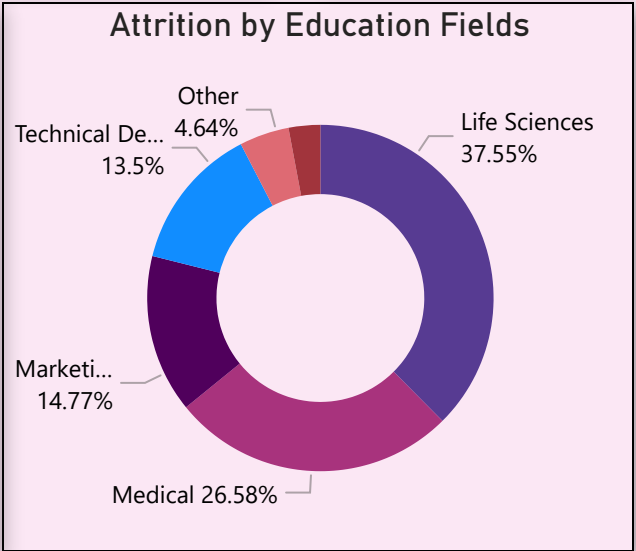
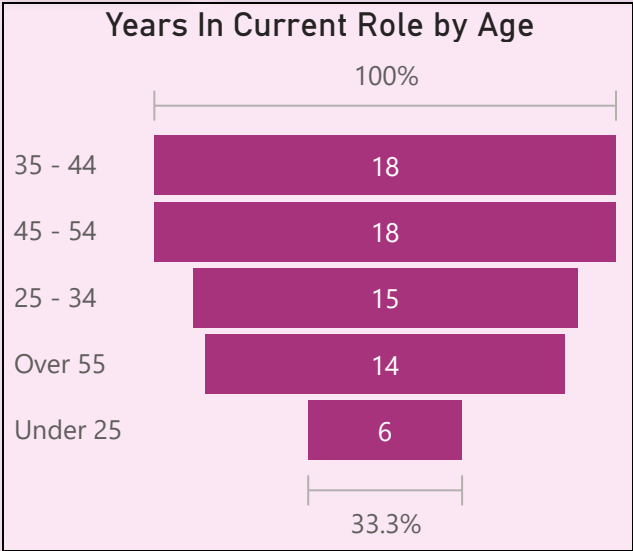
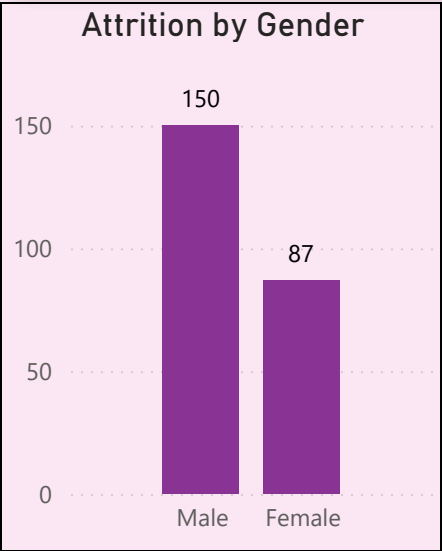
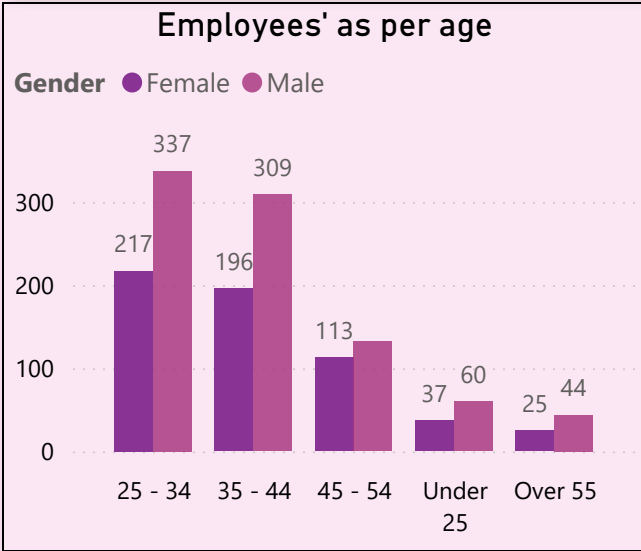
Years at Company

Department

HR

R&D

Sales



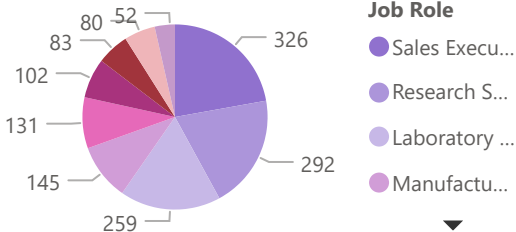
588

Count of Female

882

Count of Male

Count of Employees by Job Role




HIDE

16.12%

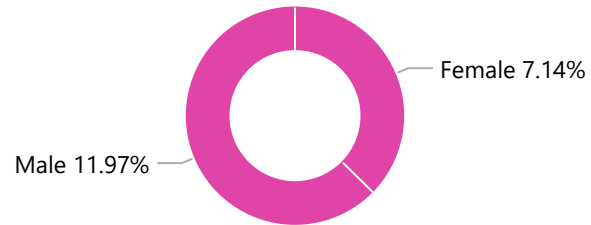
Attrition rate

Attrition rate by Age and Gender




CF_age band ● 45 - 54

Attrition rate by Age and Gender



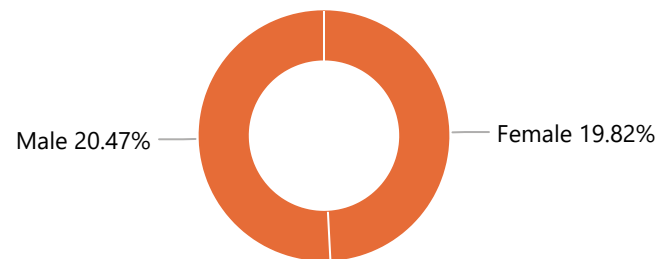
CF_age band ● 35 - 44

Attrition rate by Age and Gender



CF_age band ● Over 55

Attrition rate by Age and Gender



CF_age band ● 25 - 34

Attrition rate by Age and Gender



CF_age band ● Under 25

Department

Personal Info

Age

All

Gender

All