

Global Airbnb Performance Dashboard



2,79,712
Listings

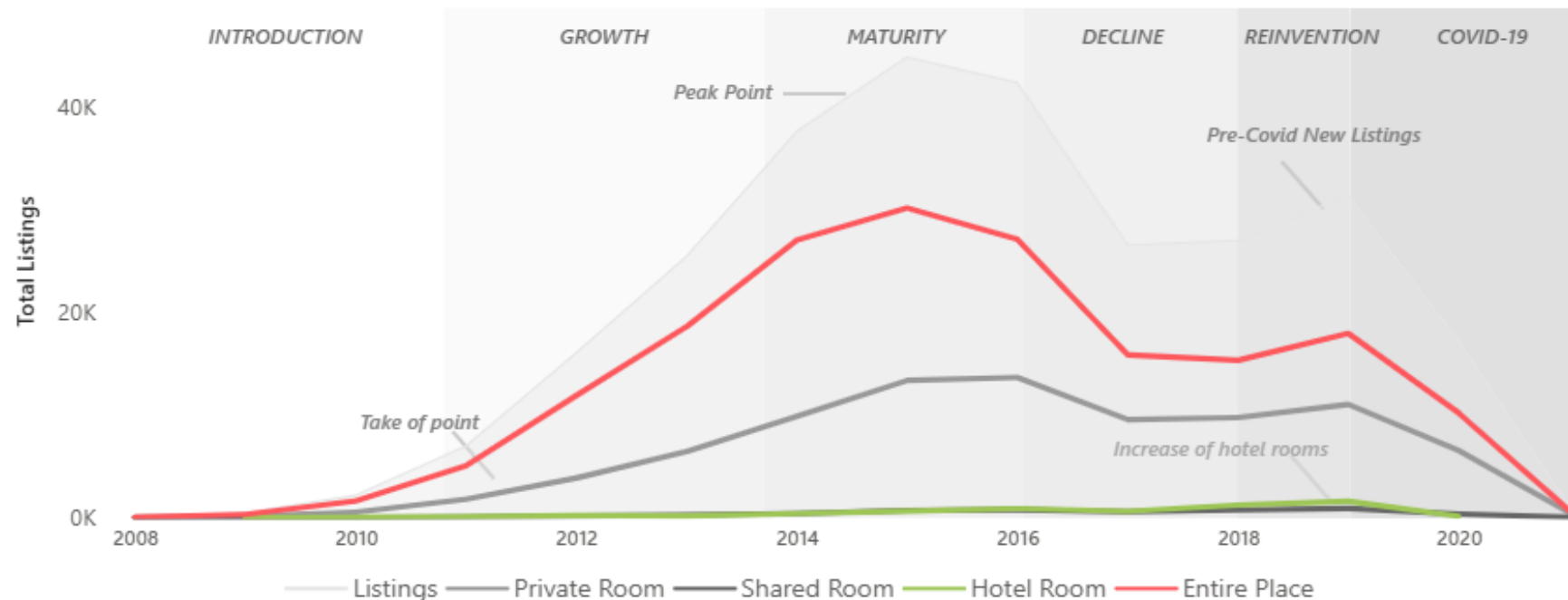
10
Cities

1,82,024
Hosts

144
Property Types

5,373K
Reviews

New Listings

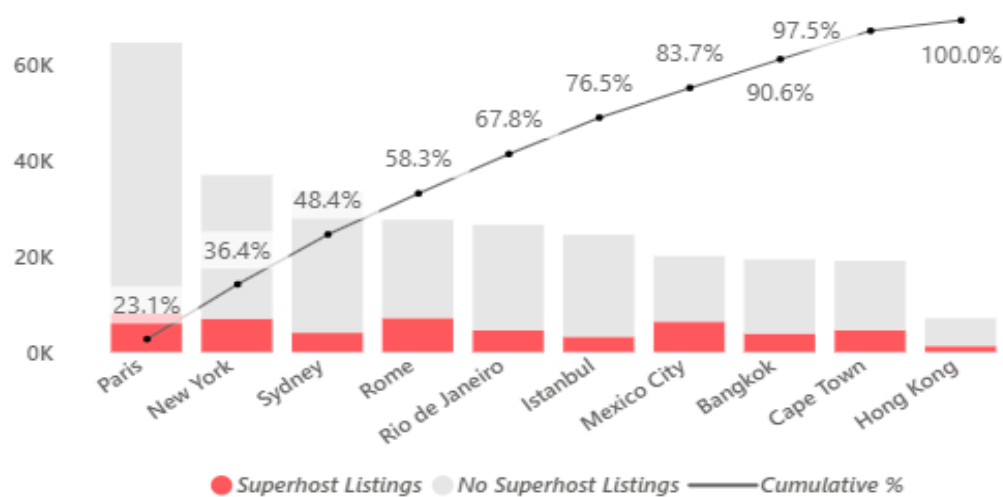


In 2015, Airbnb reached the **highest** number of new listing. 2016 and 2017 saw a restraint also due to a tightening in local regulations. Despite this, Airbnb became **profitable** in the second half of 2016, and 2017 marked the first full year of generating income. From 2018, there was a new growth stopped in 2019 by the **COVID-19** pandemic.

Global Airbnb Performance Dashboard

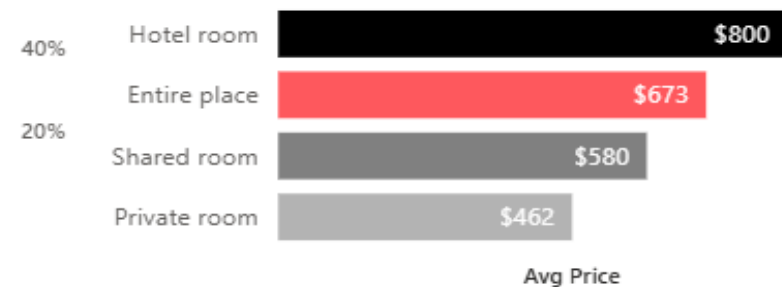


Market Share by City



Paris, NYC, and Sydney account for almost half of the total listings and 48% of total reviews.

Paris is the city with the most listings and reviews. A possible driver is the prices for hotel rooms being twice as much as Airbnb!



Ratings

Select the detail level



Overall Rating



Detailed Rating

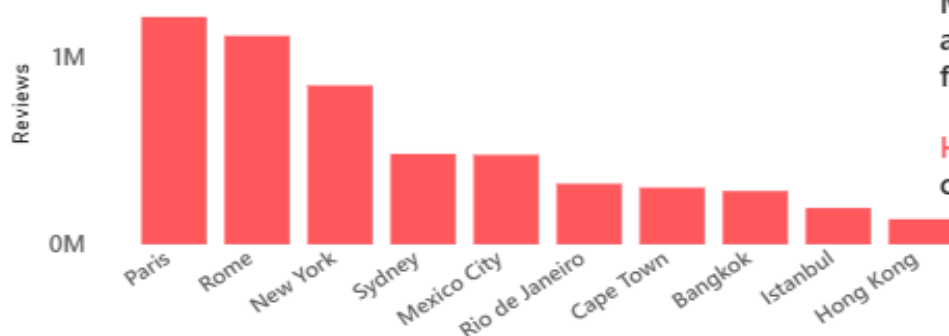
| city | Accuracy | Cleanliness | Communication | Location | value |
|----------------|----------|-------------|---------------|----------|-------|
| Hong Kong | 9.2 | 9.0 | 9.4 | 9.6 | 9.0 |
| Istanbul | 9.3 | 9.1 | 9.5 | 9.4 | 9.2 |
| Paris | 9.6 | 9.2 | 9.7 | 9.7 | 9.3 |
| Sydney | 9.5 | 9.2 | 9.7 | 9.7 | 9.3 |
| New York | 9.6 | 9.3 | 9.7 | 9.6 | 9.4 |
| Rio de Janeiro | 9.6 | 9.4 | 9.8 | 9.8 | 9.3 |
| Bangkok | 9.5 | 9.4 | 9.6 | 9.2 | 9.3 |
| Rome | 9.6 | 9.5 | 9.7 | 9.6 | 9.4 |
| Cape Town | 9.6 | 9.5 | 9.7 | 9.7 | 9.5 |
| Mexico City | 9.7 | 9.6 | 9.8 | 9.8 | 9.6 |

Mexico and Rio are the overall best-rated cities, HK and Istanbul the Worst ones. Cleanliness and Value for money ratio are the two metrics generally scoring the lowest.

Global Airbnb Performance Dashboard



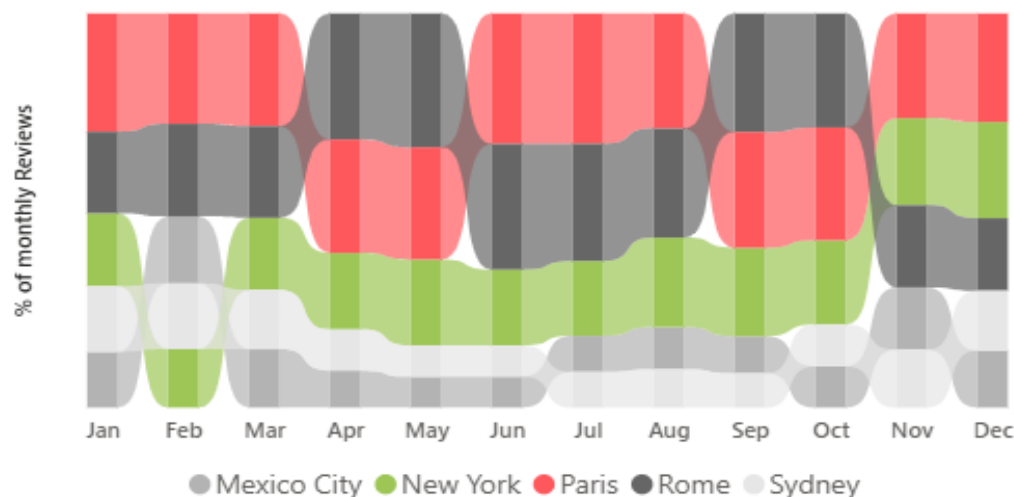
Review Frequency



Reviews provide information about the **customer order frequency**. Most of **Paris** has a **highest number of reviews**, followed by Rome and New York, indicating **Strong customer engagement** and booking frequency in these cities

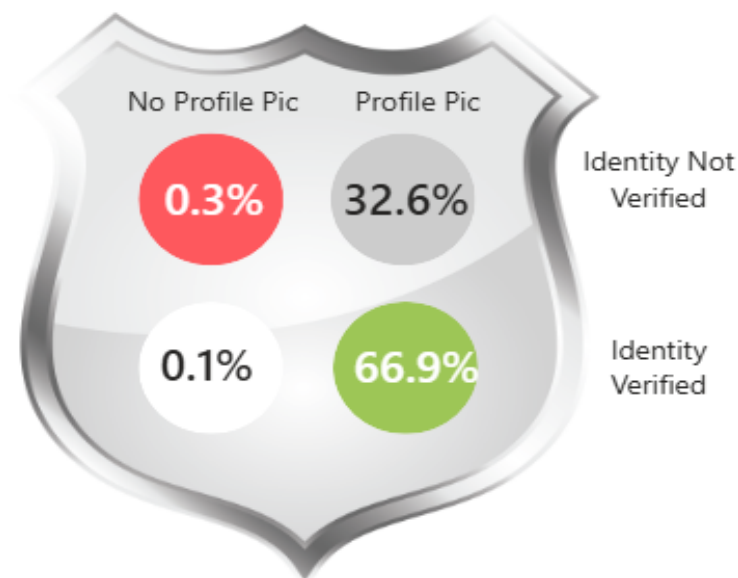
Hong Kong and **Istanbul** shows the **lowest review** counts, suggesting comparatively lower booking activity

Seasonality



Over two-thirds of Airbnb hosts are fully verified, while nearly all hosts provide at least one trust signal, keeping unverified and anonymous profile to minimum

Ratings



Over two-thirds of Airbnb hosts are fully verified, while nearly all hosts provide at least one trust signal, keeping unverified and anonymous profile to minimum