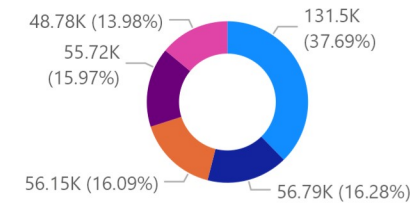


Trip Data Analysis

Sum of trip_distance by Vehicle



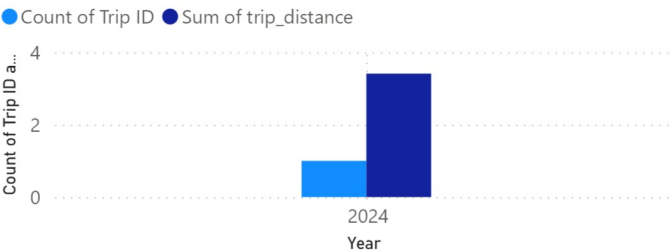
- Vehicle
- UberX
 - Uber Comfort
 - Uber Black

Drop Off Time

01-06-2024 00:21:33

265
Count of LocationID

Count of Trip ID and Sum of trip_distance by Year

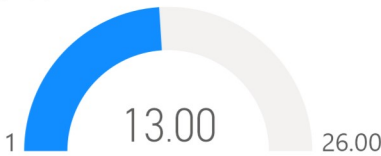


Year	Quarter	Month	Day	Year	Quarter	Month	Day
2024	Qtr 2	June	1	2024	Qtr 2	June	1

PULocationID

229

Sum of fare_amount and Sum of passenger_count



3.41
Sum of trip_distance

Sum of trip_distance	Count of Trip ID	Year	Quarter	Month
10,047.69	2971	2024	Qtr 2	June
9,055.99	2648	2024	Qtr 2	June
8,161.85	2546	2024	Qtr 2	June
9,277.48	2830	2024	Qtr 2	June
10,331.01	2894	2024	Qtr 2	June
9,364.01	2442	2024	Qtr 2	June
3,48,933.81	103728			

13.00
Sum of fare_amount