

E-MART SALES DASHBOARD

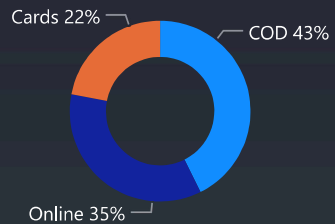
Central

East

South

West

Sales by Payment-Mode



SALES

2M

QUNATITY

22K

PROFIT

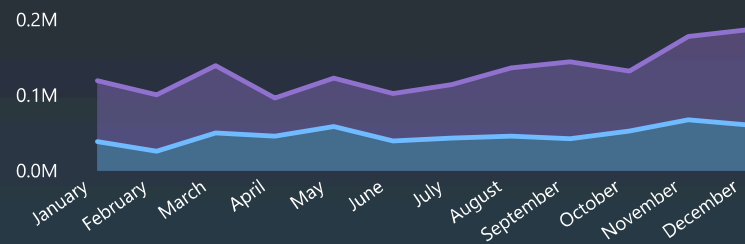
175K

SHIP DAYS

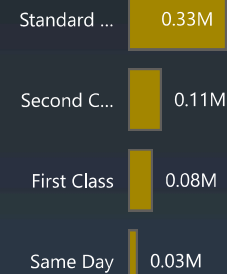
5

Monthly Sales of YoY

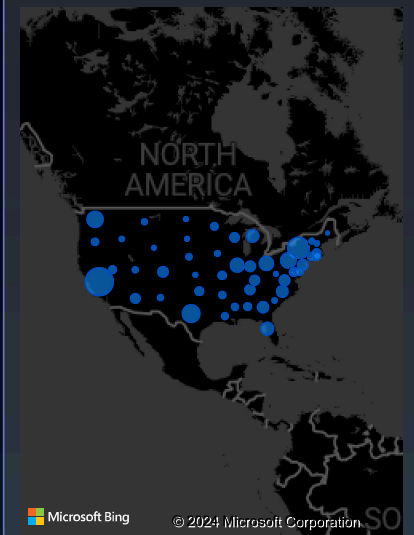
Year ● 2019 ● 2020



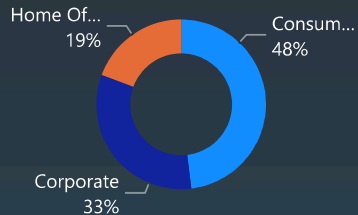
Sales by ShipMode



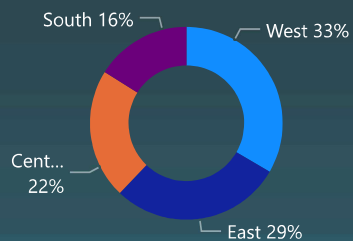
Sales and Profit by State



Sales by Segment

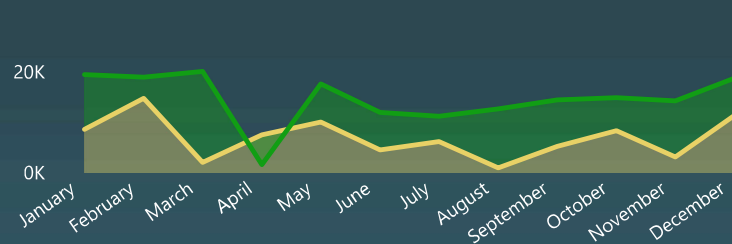


Sales by Region




Monthly Profits of YoY

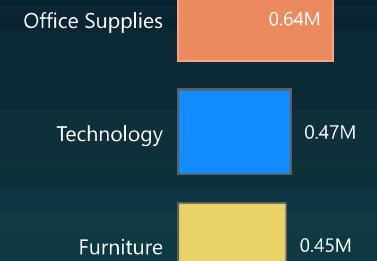
Year ● 2019 ● 2020



Sales by Sub-Category



Sales by Category



E-Mart Sales Forecast of 15 Days

