

# COFFEE SHOP SALES ANALYSIS JANUARY 2023 - JUNE 2023

TOTAL SALES

698K

TOTAL PRODUCTS

7145K

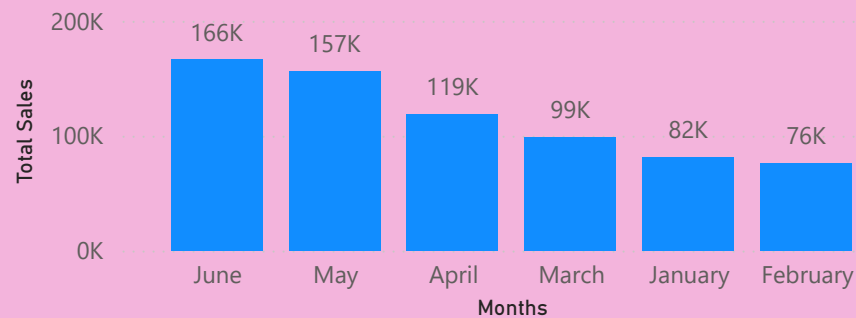
TOTAL STORES

3

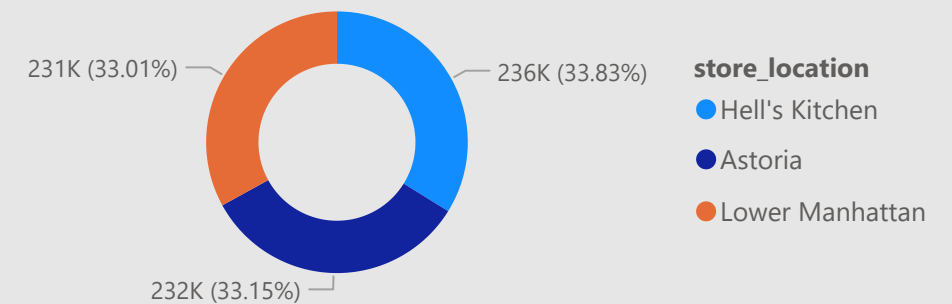
MONTHS

- ☐ April
- ☐ February
- ☐ January
- ☐ June
- ☐ March
- ☐ Mav

Total Sales By Month



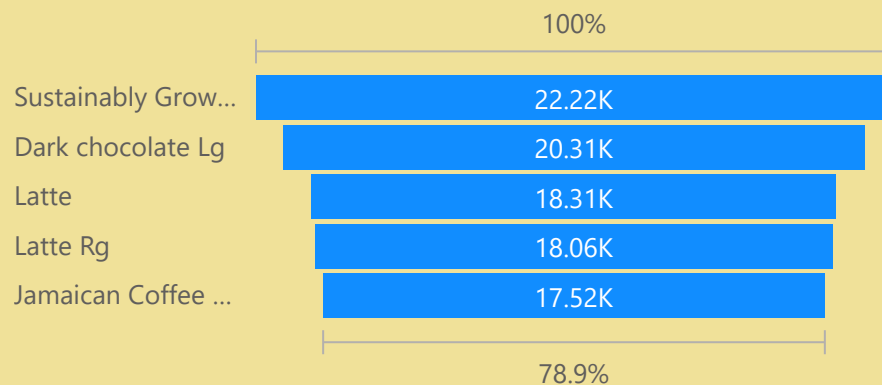
Total Sales by Each Store



STORES

- ☐ Astoria
- ☐ Hell's Kitchen
- ☐ Lower Manhattan

Top 5 Sold Products



CATEGORY WISE SALES VALUE

