

## **Project Development**

### **Phase Model**

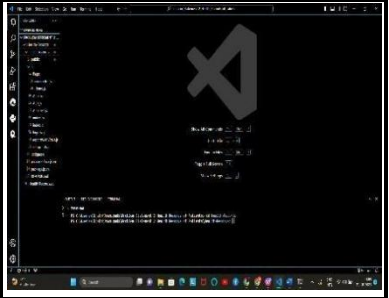
### **Performance Test**

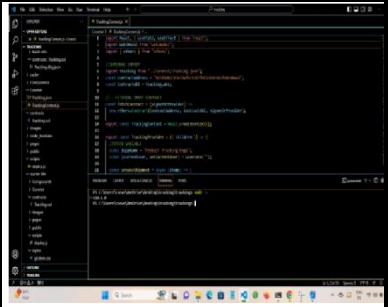
<b>Date</b>	<b>26 October 2023</b>
<b>Team ID</b>	<b>NM2023TMID01475</b>
<b>Project Name</b>	<b>Food Tracking System</b>
<b>Maximum Marks</b>	<b>10 Marks</b>

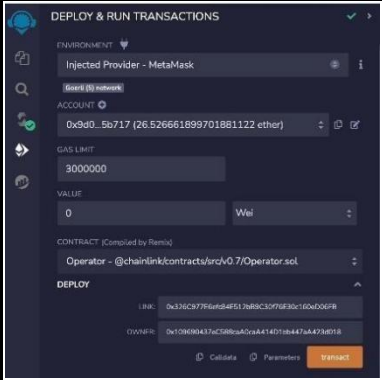
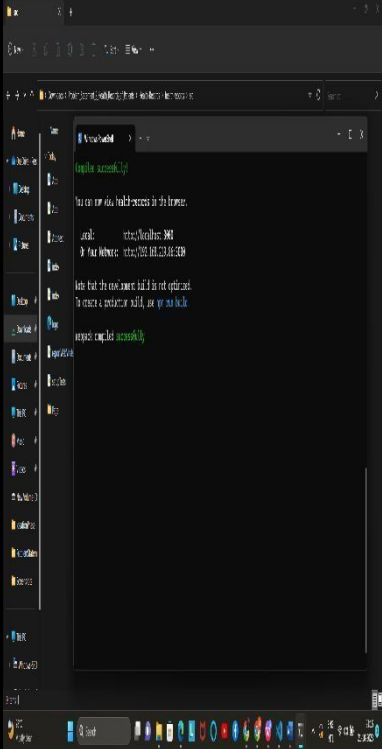
#### **Model Performance Testing:**

Project team shall fill the following information when working for blockchain.

<b>S.No.</b>	<b>Parameter</b>	<b>Values</b>	<b>Screenshot</b>

1.	Information gathering	Setup all the Prerequisite:	
----	-----------------------	-----------------------------	---

2.	Extract the zip files	Open to vs code	
----	-----------------------	-----------------	---

3.	Remix Ide platform exploring	<p>Deploy the smart contract code</p> <p>Deploy and run the transaction. By selecting the environment - inject the MetaMask.</p>	
4	Open file explorer	<p>Open the extracted file and click on the folder.</p> <p>Open src, and search for utiles.</p> <p>Open cmd enter commands</p> <ol style="list-style-type: none"> <li>1.npm install</li> <li>2. npm bootstrap</li> <li>3. npm start</li> </ol>	
5	{LOCALHOST ADDRESS} IP	<p>copy the address and open it to chrome so you can see the fron end of your project.</p>	