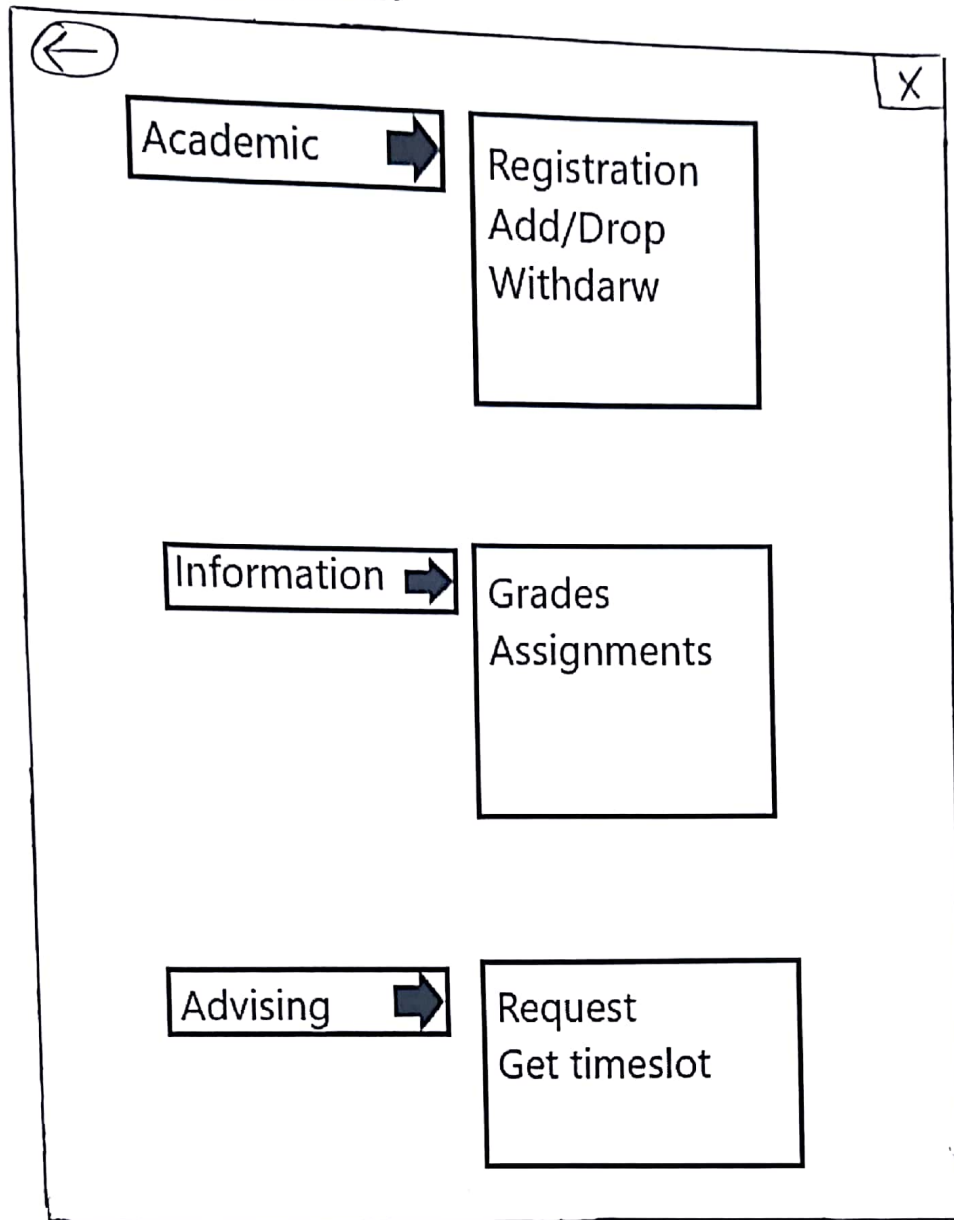



- Menu Selection:



A hand-drawn diagram of a menu selection interface. It features a window with a back arrow icon in the top-left corner and a close 'X' icon in the top-right corner. The interface is organized into three rows. Each row consists of a button on the left and a corresponding menu box on the right. The first row has a button labeled 'Academic' with a right-pointing arrow, followed by a box containing 'Registration', 'Add/Drop', and 'Withdarw'. The second row has a button labeled 'Information' with a right-pointing arrow, followed by a box containing 'Grades' and 'Assignments'. The third row has a button labeled 'Advising' with a right-pointing arrow, followed by a box containing 'Request' and 'Get timeslot'.

Academic →	Registration Add/Drop Withdarw
Information →	Grades Assignments
Advising →	Request Get timeslot

- Form Fill-in:




A hand-drawn diagram of a login form. It features a window with a back arrow icon in the top-left corner and a close 'X' icon in the top-right corner. The title 'Login' is centered at the top. Below the title, there are two labels, 'ID:' and 'Password:', each followed by a rectangular input field.

Login

ID:

Password:



A hand-drawn diagram of a registration form. It features a window with a back arrow icon in the top-left corner and a close 'X' icon in the top-right corner. The title 'Registration' is centered at the top. Below the title, there are six rows, each with a label 'Course 1:' through 'Course 6:' followed by a rectangular input field.

Registration

Course 1:

Course 2:

Course 3:

Course 4:

Course 5:

Course 6:

• **Direct Manipulation:**

Registration

←

X

Course

Course

Course

Course

Course

Course

Course

Course

Course

Course

Course

Total Credit Hours:

Save