

Sales Overview

Year

2019

2020

2021

2022

2023

MonthShort

Jan

Feb

Mar

Apr

May

Jun

Jul

Aug

Sep

Oct

Nov

Dec

CustomerCity

All

SubCategory

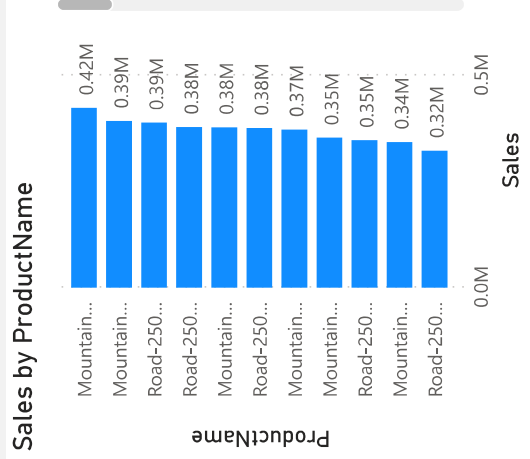
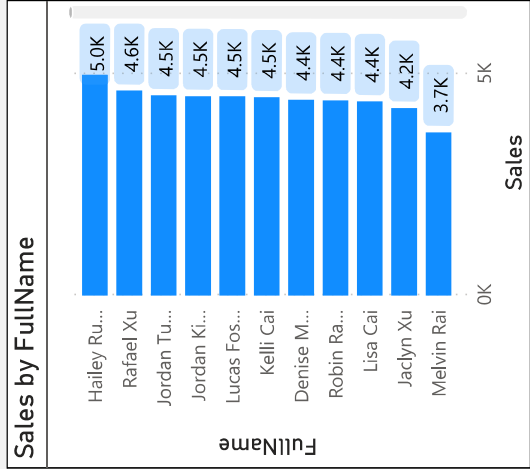
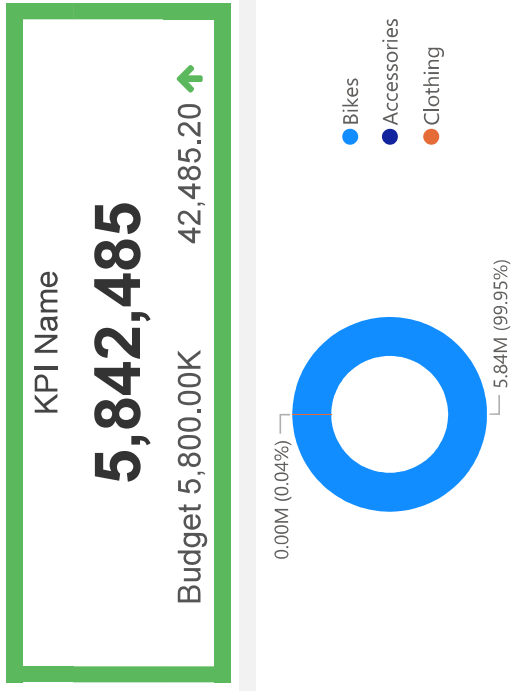
All

ProductCategory

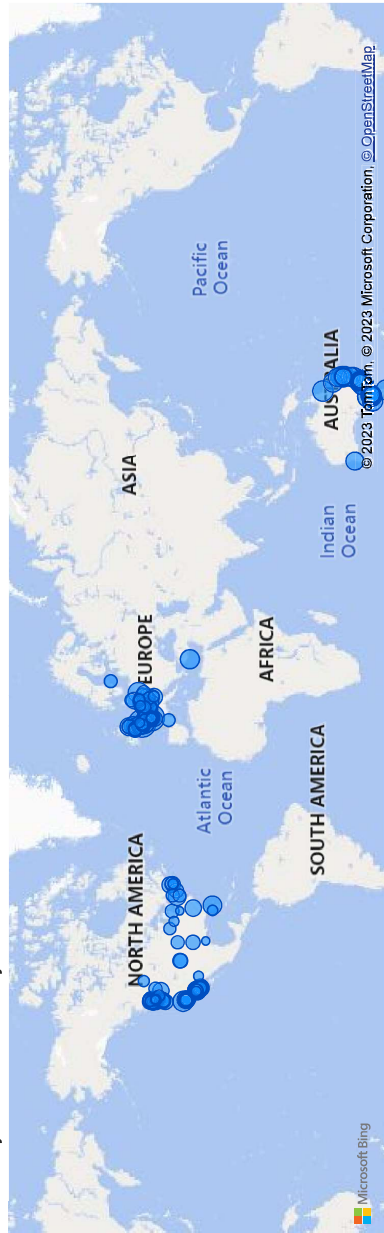
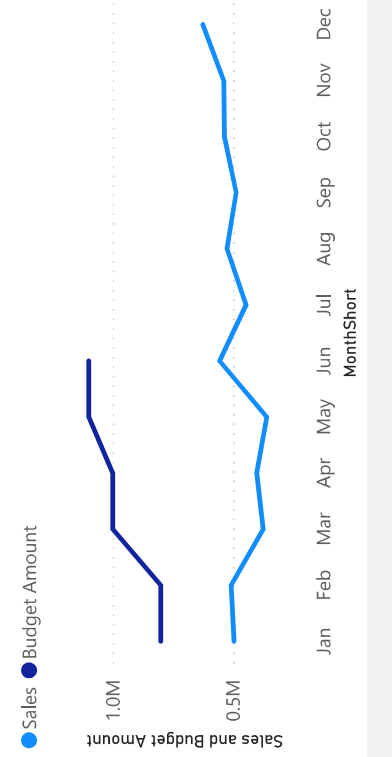
All

ProductName

All



Sales by CustomerCity



Customer Details

Year

2019202020212022

MonthShort

JanFebMarAprMayJunJulAugSepOctNovDec

CustomerCity

All

SubCategory

All

ProductCategory

All

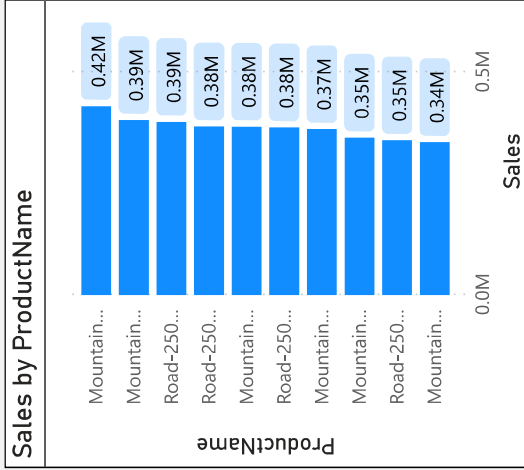
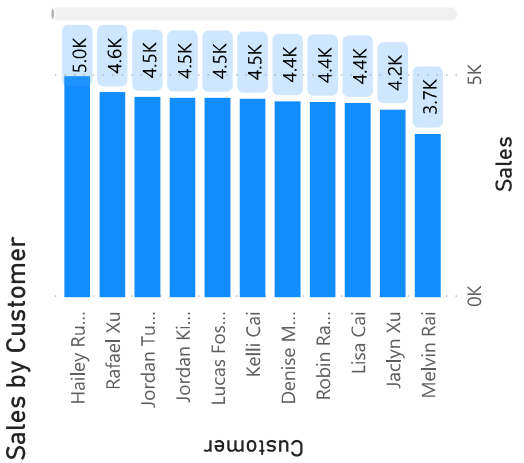
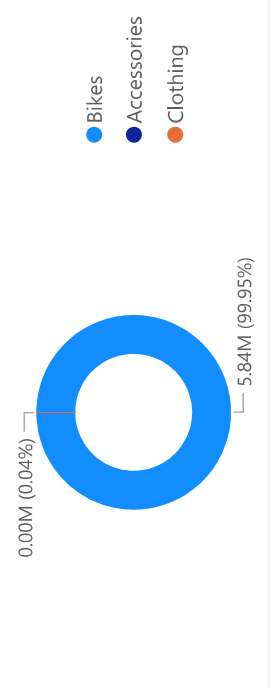
ProductName

All

KPI Name

5,842,485

Budget 5,800.00K 42,485.20



Customer	Jan	Feb	Mar	Apr	May	Jun	Jul	Aug	Sep	Oct	Nov	Dec
Aaron Hayes												
Aaron Hughes												
Aaron Kumar												
Aaron Li												
Aaron Nelson												
Abby Patel												
Abby Raman												
Abby Subram												
Abigail Bailey												
Total	495,364.13	506,994.19	373,483.01	400,335.61	358,877.89	555,160.14	444,558.23	523,917.38	486,177.45	535,159.48	537,955.52	62