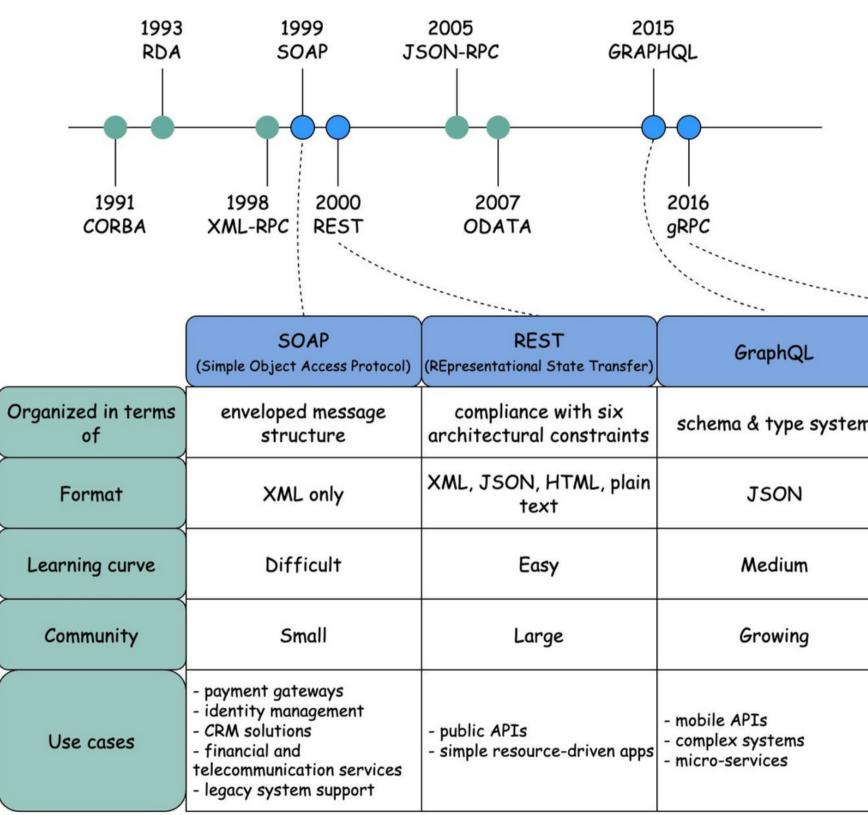
# HOW DO YOU EXECUTE A COLLECTION ON POSTMAN, NEWMAN, GITHUB ACTIONS, AND JENKINS?

Salhi Fayza





### **API Architectural Styles Comparison**



bhQL	RPC (Remote Procedure Call)
type system	local procedure call
ON	JSON, XML, Protobuf, Thrift, FlatBuffers
dium	Easy
wing	Large
tems es	- command and action- oriented APIs - high performance communication in massive micro-services systems

Salhi Fayza



Role of Postman in API Testing: Postman is a popular API testing tool that allows testers to design, test, and document APIs. Testers can create and execute API requests, automate testing workflows, and perform functional, regression, and load testing. Postman provides a user-friendly interface to manage and monitor API development, making it an essential tool for testing APIs during different phases of the software development life cycle.

Salpi Fayza

	Collection	Products	
ိ dummyJs	SON New Import	2.Products + •••	~ Ē₿
Collections	+ = · · · · · · · · · · · · · · · · · ·	2.Products       ▷ Share       ♀ Fork       0       ► Run       Save         Authorization       Pre-request Script ●       Tests ●       Variables ●       Runs       Run collection	ooo
APIs APIs Environments Mock Servers Monitors oC Flows History	<ul> <li>2.Products</li> <li>GET Get all products</li> <li>GET Get a single product</li> <li>GET Search products</li> <li>GET Limit and skip products</li> <li>GET Get all products categories</li> <li>GET Get products of a category</li> <li>POST Add a new product</li> <li>PUT Update a product</li> <li>DEL Delete a product</li> <li>3.Users</li> <li>4.Carts</li> <li>5.Posts</li> </ul>	<pre>These tests will execute after every request in this collection. Learn more about Postman's execution order *  1  pm.test("Status code is 200", function () { 2     pm.response.to.have.status(200); 3</pre>	戸 く い い い い い い
	Requ	uests	

Galhi Fayza

## Number of iterations.

ိ dummyJ	SON New Import	2.Products	▶ Runner	+ 000
Collections	+ =	RUN ORDER	Deselect All	Select All Res
oo APIs	<ul> <li>&gt; 1.Authentification</li> <li>~ 2.Products</li> </ul>	GET Get all pro		
Environments	GET Get all products GET Get a single product	GET Get a sing GET Search pr	le product oducts	
Mock Servers	GET Search products GET Limit and skip products	_	skip products oducts categories	
Monitors	GET Get all products categories GET Get products of a category POST Add a new product	GET Get produ	icts of a category v product	
¤(a Flows	PUT Update a product	PUT Update a           PUT Update a           DEL Delete a p		
ری History	> 3.Users > 4.Carts			
	> 5.Posts	Delay bety	veen itera	tions

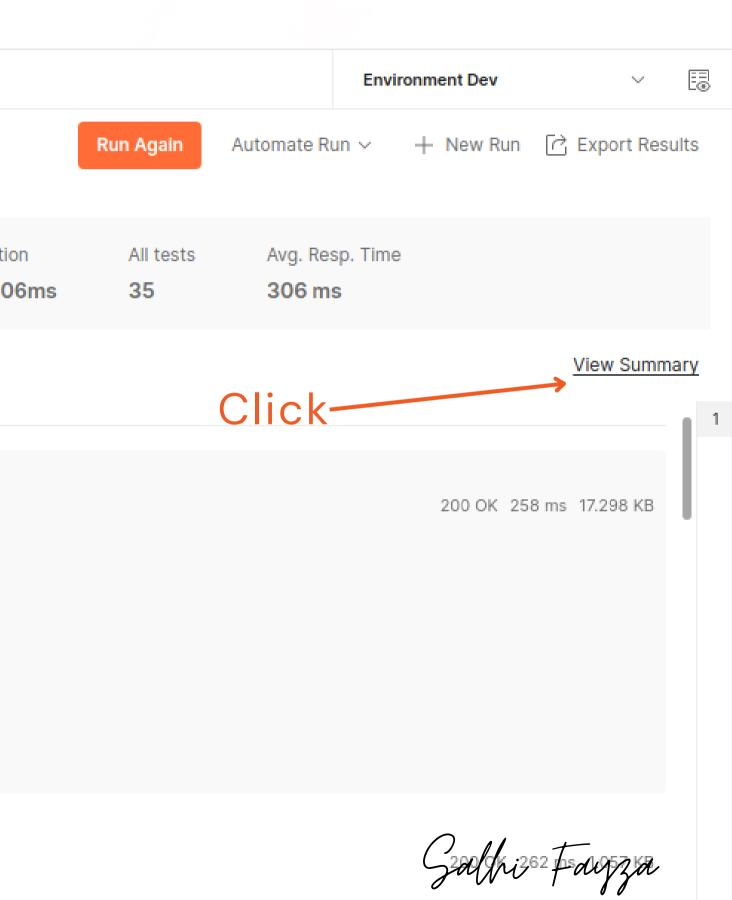
Environment Dev

### Ē $\sim$ Choose how to run your collection set Run manually Run this collection in the Collection Runner. Schedule runs Periodically run collection at a specified time on the Postman Cloud. Automate runs via CLI Configure CLI command to run on your build pipeline. **Run configuration** Iterations Delay 0 ms Data Select File Persist responses for a session ③ > Advanced settings Glick Galhi Fayza

Run 2.Products

്റ dummyJs	SON New Import	☐ 2.Products ► 2.Products +	000
Collections Collections APIs Environments Mock Servers	New Import   + =   >   >   1.Authentification   >   1.Authentification      2.Products   GET Get all products   GET Get a single product   GET Search products   GET Limit and skip products   GET Get all products categories   GET Get products of a category		000 Duratio 3s 800
Monitors oC Flows J History	<ul> <li>POST Add a new product</li> <li>PUT Update a product</li> <li>DEL Delete a product</li> <li>3.Users</li> <li>4.Carts</li> <li>5.Posts</li> </ul>	https://dummyjson.com/products         PASS       Status code is 200         PASS       Response time is less than 500ms         PASS       Content-Type is present         PASS       Successful POST request         PASS       Status code name has OK         PASS       Response body has a product iPhone 9	
		https://dummyjson.com/products/1	

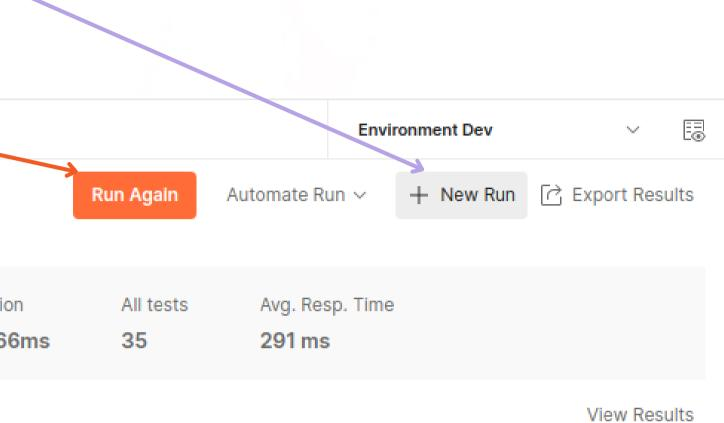
#### PASS Status code is 200



### I can run my collection again with new information.

### I can run my collection again with same information.

ိ dummyJ	SON	New Import	2.Products	► 2.Products		000
Collections	+ = > 1.Authentification	000	2.Products - R	un results , 13:23:50 · View all runs		
oo APIs	<ul> <li>✓ 2.Products</li> <li>GET Get all produ</li> </ul>		Source Runner	Environment Environment Dev	Iterations 1	Durati 3s 76
Environments	GET Get a single p GET Search produ GET Limit and skip	icts	RUN SUMMARY			
Mock Servers	GET Get all produ GET Get products	cts categories	▶ GET Get all	products		
o(a Flows	POST Add a new pro			ingle product products		
√_ History	DEL Delete a proc > 3.Users > 4.Carts	luct		nd skip products products categories		:
	> 5.Posts		<ul> <li>GET Get pro</li> <li>POST Add a</li> </ul>	new product		
			<ul> <li>PUT Update</li> <li>DELETE Deleter</li> </ul>	•		







Role of Newman in API Testing: Newman is the command-line companion for Postman. It allows testers to run Postman collections (sets of API requests) from the command line, enabling automation of API testing. Newman is particularly useful for integration with continuous integration/continuous deployment (CI/CD) pipelines, where API tests can be executed automatically, ensuring that new code changes do not introduce regressions in the API functionality.

We need to install nodeJS, newman and newman-reporter-htmlextra : NodeJS:

https://nodejs.org/en

Node.js<sup>®</sup> is an open-source, cross-platform JavaScript runtime environment.

## Download for Linux (x64)

18.18.2 LTS

Recommended For Most Users

Other Downloads | Changelog | API Docs Other Downloads | Changelog | API Docs

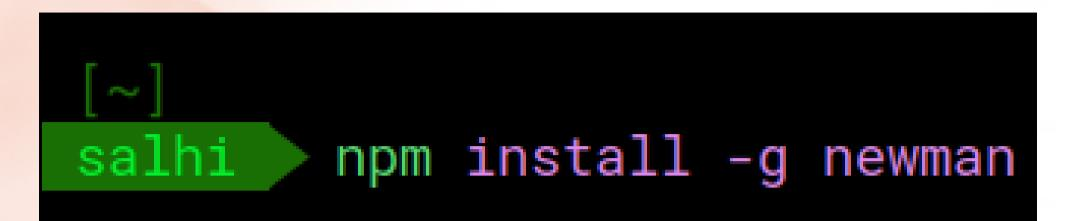
For information about supported releases, see the release schedule.

21.0.0 Current

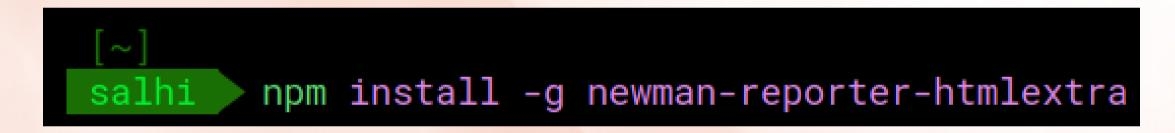
Latest Features

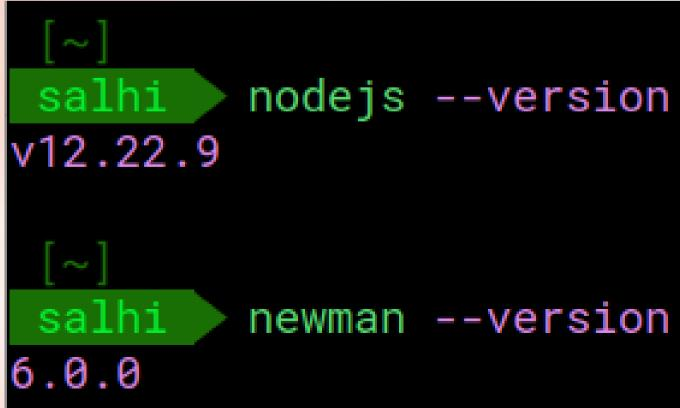
Salpi Fayza

### Newman:



### newman-reporter-htmlextra:





Salhi Fayza

### Rı

습 Home / Docum	ments / <b>newma</b>	n			: Q		
nt							
ed		0	0	0			
e	.git	EnvironmentD ev.postman_	Products. postman_	workspace. postman_			
ments		environmen	collection.js	globals.json			
nloads	[]	salhi@salhi-VivoB	Book-ASUSLaptop-X	509JB-X509JB:~/Docu	nents/newman		
c							
		te/newmanl					
res	[~/Documen salhi > 1						
E	salhi /	master ls Dev.postman_e	_	son workspace.	postman_glob	oals.json	
os P	salhi /	master ls	_	son workspace.	postman_glob	als.json	
E	salhi > 7 Environment Products.po [~/Documen	<pre>master ls Dev.postman_en stman_collect: ts/newman]</pre>	_	son workspace.	postman_glob	oals.json	
os P	salhi > 7 Environment Products.po [~/Documen	master ls Dev.postman_en stman_collect:	_	son workspace.	postman_glob	oals.json	
os ish Bin top	salhi > 7 Environment Products.po [~/Documen	<pre>master ls Dev.postman_en stman_collect: ts/newman]</pre>	_	son workspace.	postman_glob	oals.json	
os ish Bin cop	salhi > 7 Environment Products.po [~/Documen	<pre>master ls Dev.postman_en stman_collect: ts/newman]</pre>	_	son workspace.	postman_glob	oals.json	
os ish Bin cop	salhi Environment Products.po [~/Documen salhi	<pre>master ls Dev.postman_en stman_collect: ts/newman]</pre>	_	son workspace.	postman_glob	oals.json	
os ish Bin cop ~/Documents/nev	salhi Environment Products.po [~/Documen salhi >>>>>>>>>>>>>>>>>>>>>>>>>>>>>>>>>>>>	<pre>master ls Dev.postman_er stman_collect: ts/newman] master</pre>	ion.json	son workspace.			
os ishBin top ~/Documents/nev alhi ♪ ↗ maste	salhi Environment Products.po [~/Documen salhi salhi wman] mewm	<pre>master ls Dev.postman_en stman_collect: ts/newman] master an run Pro</pre>	ion.json ducts.post	tman_collec	tion.json	-e	
os ish Bin top ~/Documents/nev	salhi Environment Products.po [~/Documen salhi salhi wman] mewm	<pre>master ls Dev.postman_en stman_collect: ts/newman] master an run Pro</pre>	ion.json ducts.post	tman_collec	tion.json	-e	

	executed
iterations	1
requests	9
test-scripts	16
prerequest-scripts	12
assertions	35
total run duration: 3.8s	

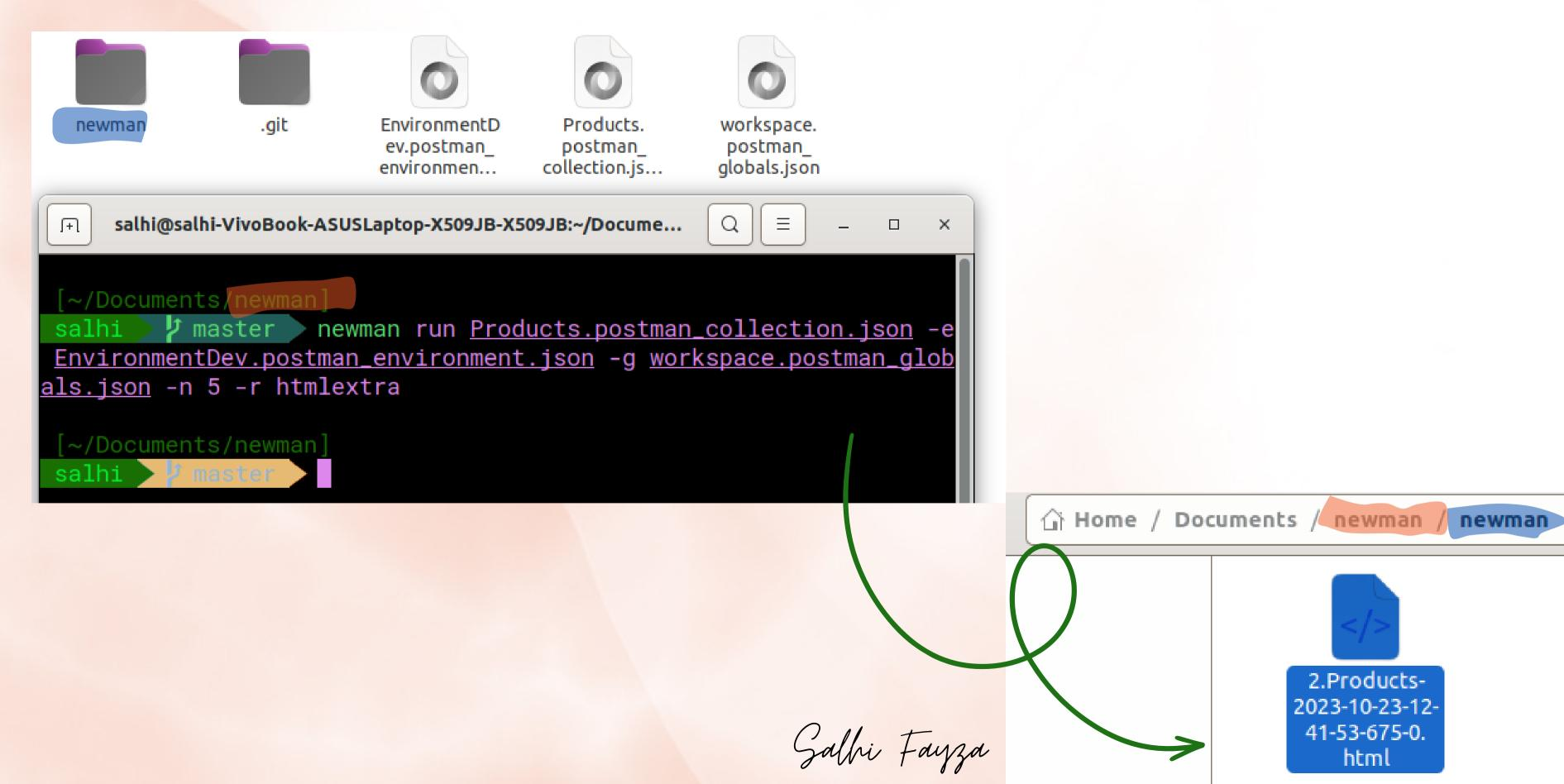
total data received: 25.15kB (approx)

average response time: 389ms [min: 264ms, max:

		failed
		0
		0
		0
		0
		0
1141ms,	s.d.:	270ms]

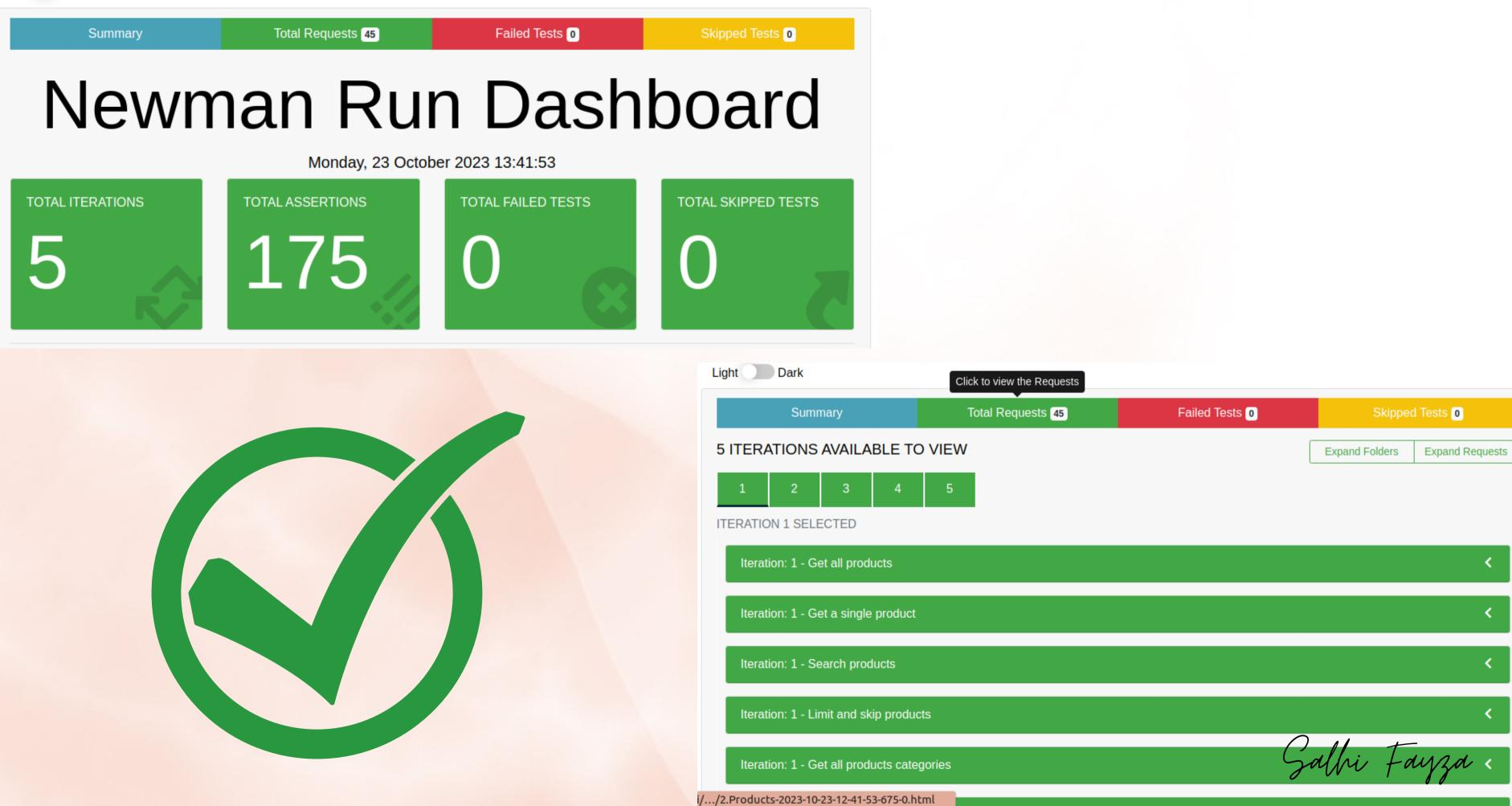
Salhi Fayza

## Run Your collection with number of iterations "5" and reporter-htmlextra



## **Open your reporter HTML:**

Light Dark



Click to view the Requests		
Total Requests 45	Failed Tests 0	Skipped Tests 0
ΞW		Expand Folders Expand Requests
5		



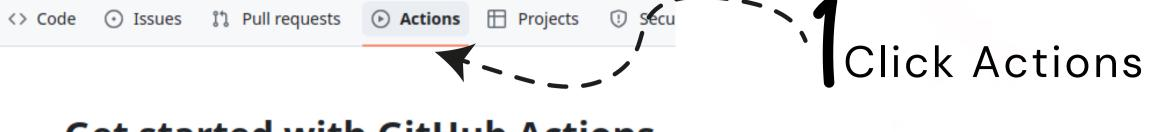
Role of GitHub Actions in API Testing: GitHub Actions is a CI/CD and automation platform integrated into GitHub repositories. In the context of API testing, GitHub Actions can be configured to automatically trigger API tests whenever changes are pushed to the repository. This helps ensure that API tests are run consistently and promptly, providing rapid feedback to developers. GitHub Actions can also be configured to deploy changes to different environments based on the test results.

salli Fauza



RewmanAPIs Private				⊙ Unwatch 1
ះ main → ជា tags	5	Go to file	Add file 🕶	<> Code -
SalhiFayza Delete .github/workflow	s/blank.yml		b28467e now	🕲 8 commits
EnvironmentDev.postman_environ	update collection			3 hours ago
Products.postman_collection.json	update collection			3 hours ago
README.md	Create README.md			3 hours ago
workspace.postman_globals.json	update collection			3 hours ago
README.md				Ø
newmanAPIs 🖉				

Salhi Fayza



### **Get started with GitHub Actions**

Build, test, and deploy your code. Make code reviews, branch management, and

Skip this and set up a workflow yourself →

Q Search workflows

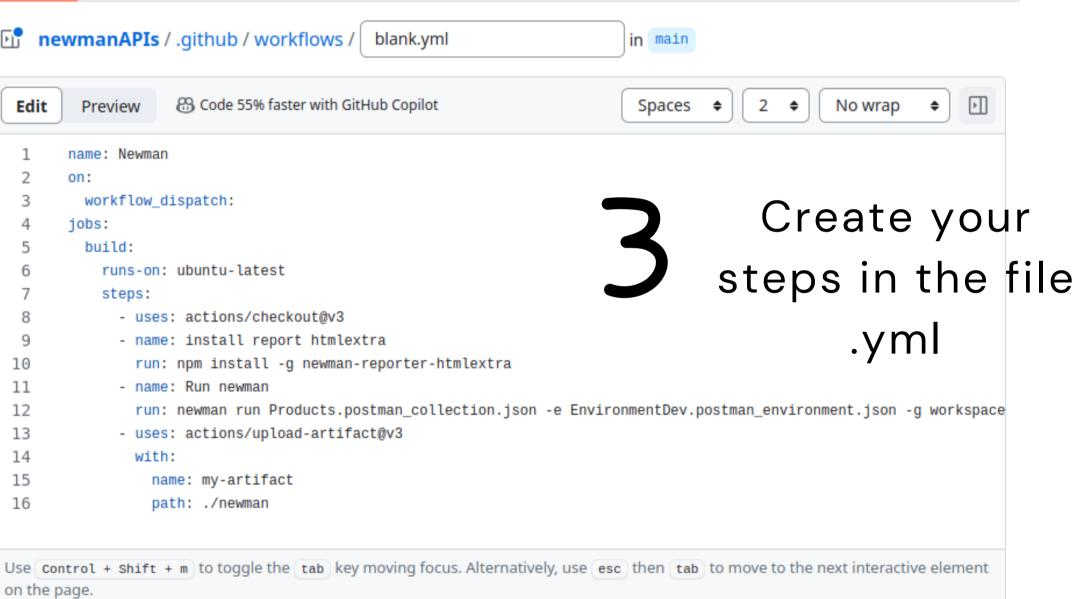
# Suggested for this repository Simple workflow By GitHub Start with a file with the minimum necessary structure. Configure

## Click Configure

#### newmanAPIs / .github / workflows / Ŀ

Edit	Preview	🔠 Code 55% faster with GitHu
1	name: Newman	n
2	on:	
3	workflow_	dispatch:
4	jobs:	
5	build:	
6	runs-on	: ubuntu-latest
7	steps:	
8	- uses	s: actions/checkout@v3
9	- nam	e: install report htmlextr
10	run	: npm install -g newman-re
11	- nam	e: Run newman
12	run	: newman run Products.post
13	- use	s: actions/upload-artifact
14	wit	h:
15	na	ame: my-artifact
16		ath: ./newman

on the page.



Salhi Fayza

# blank.yml

name: Newman

on:

workflow\_dispatch:

jobs:

build:

runs-on: ubuntu-latest

steps:

- uses: actions/checkout@v3
- name: install report htmlextra

run: npm install -g newman-reporter-htmlextra

- name: Run newman

run: newman run Products.postman\_collection.json -e EnvironmentDev.postman\_environment.json

- -g workspace.postman\_globals.json -n 5 -r htmlextra
  - uses: actions/upload-artifact@v3

with:

name: my-artifact

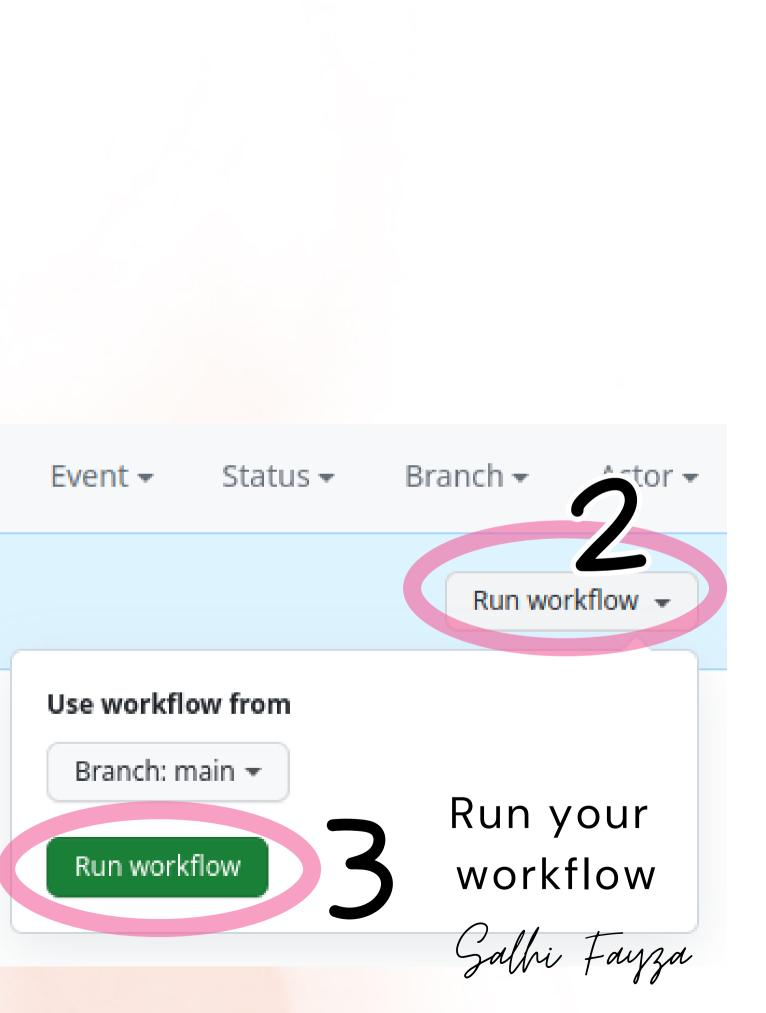
path: ./newman

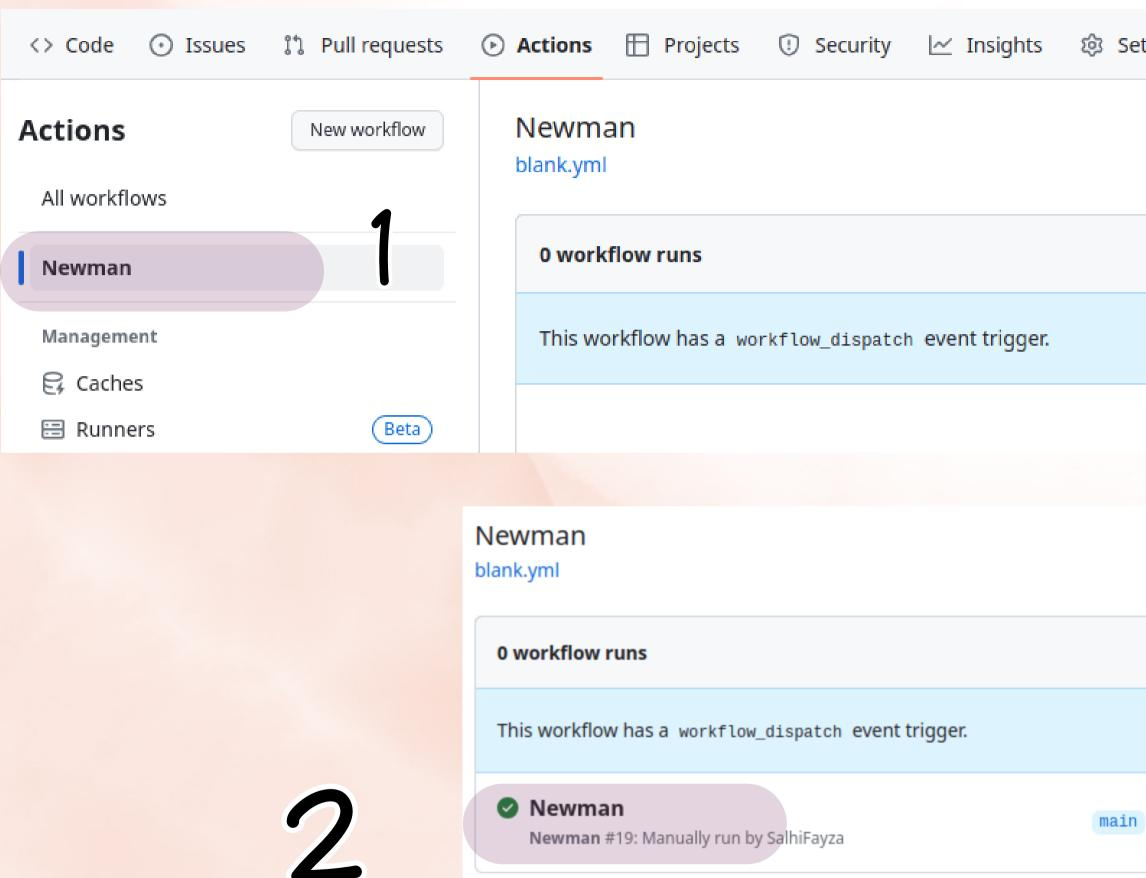
Salhi Fayza

Commit changes	×		Cancel changes Comm	it changes.
commit message				
Create <u>blank.yml</u>		Market	place Documentation	
extended description		Search	Marketplace for Actions	
Add an optional extended description	Fe	eatured	d Actions	
			<b>Cache</b> By actions Cache artifacts like dependencies and build outputs to improve workflow execution time	☆ 3.9k
<ul> <li>Commit directly to the main branch</li> <li>Create a <b>new branch</b> for this commit and start a p Learn more about pull requests</li> </ul>	pull request	9	<b>Upload a Build Artifact</b> <sup>By actions</sup> Upload a build artifact that can be used by subsequent workflow steps	☆ 2.5k
Cancel Com	nmit changes	2	<b>Setup Go environment</b> By actions Setup a Go environment and	☆ 1.2k

message



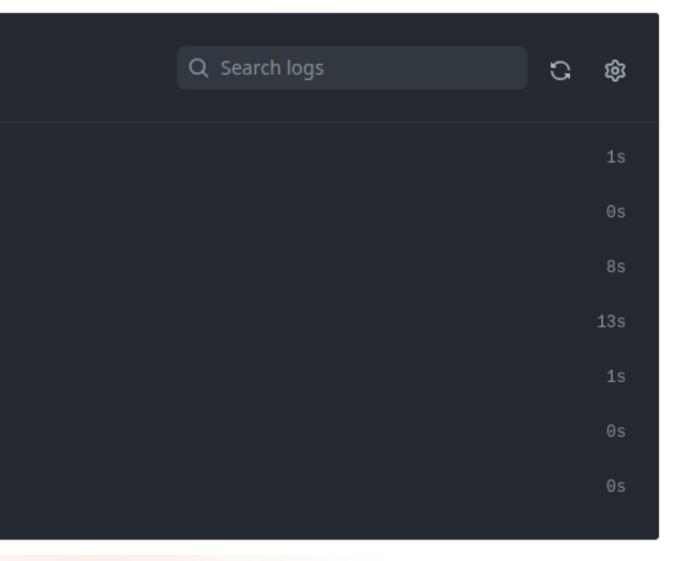




ttings					
	Q Filter wo	rkflow runs		••••	
	Event -	Status <del>-</del>	Branch <del>-</del>	Actor 👻	
			Run wo	rkflow 🗸	
)			⊟ now ⊘ 33s		

Salhi Fayza

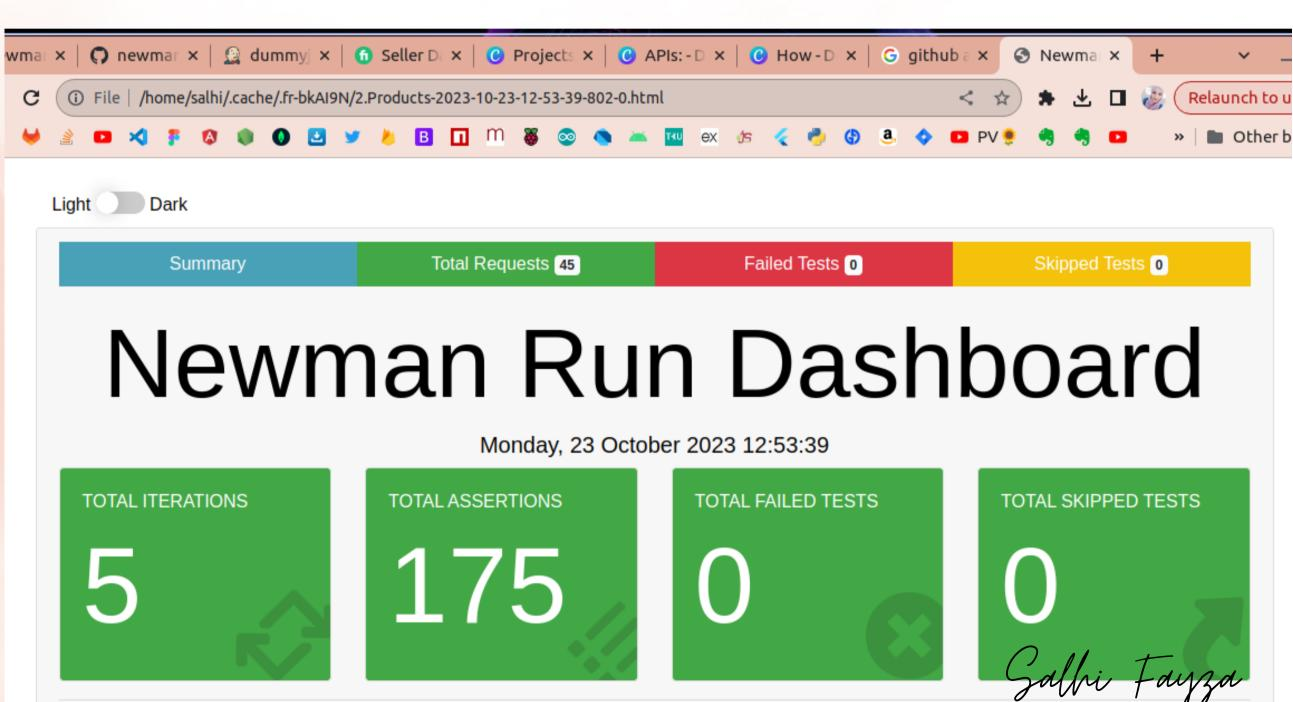
Manually triggered 1 minute ago SalhiFayza -o- f1013e2 main	Status <b>Success</b>	Total duration <b>33s</b>	
<b>blank.yml</b> on: workflow_dispatch	5		
I build	26s 5	$\partial$	<b>build</b> succeeded 1 minute ago in 26s
			> 🥑 Set up job
Artifacts Produced during runtime			> 🥑 Run actions/checkout@v3
Name	Size		> 🥑 install report htmlextra
my-artifact	1.08 MB		> 🥑 Run newman
1			> 🥑 Run actions/upload-artifact@v3
4			> 🥏 Post Run actions/checkout@v3
			> 🥑 Complete job



Salhi Fayza

Extract +	~	my-artif	act.zip				
$\langle \rangle$ $\bigtriangleup$ Location: $\Box$ /							
Name ~	Size	Туре	Modified				
2.Products-2023-10-23-12-53-39-802-0.html	1.1 MB	HTML docu	23 October 2023, 12:53				



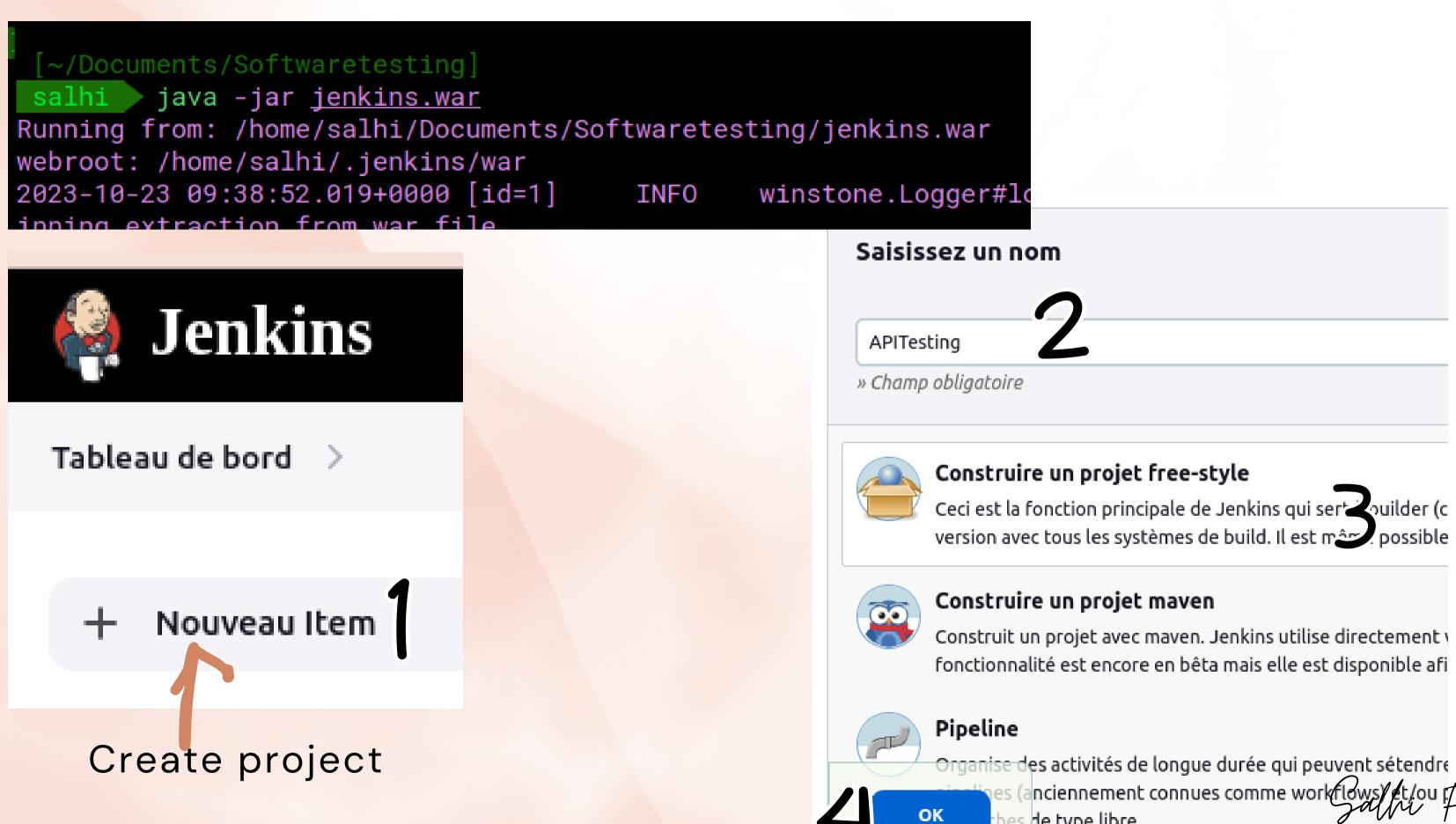




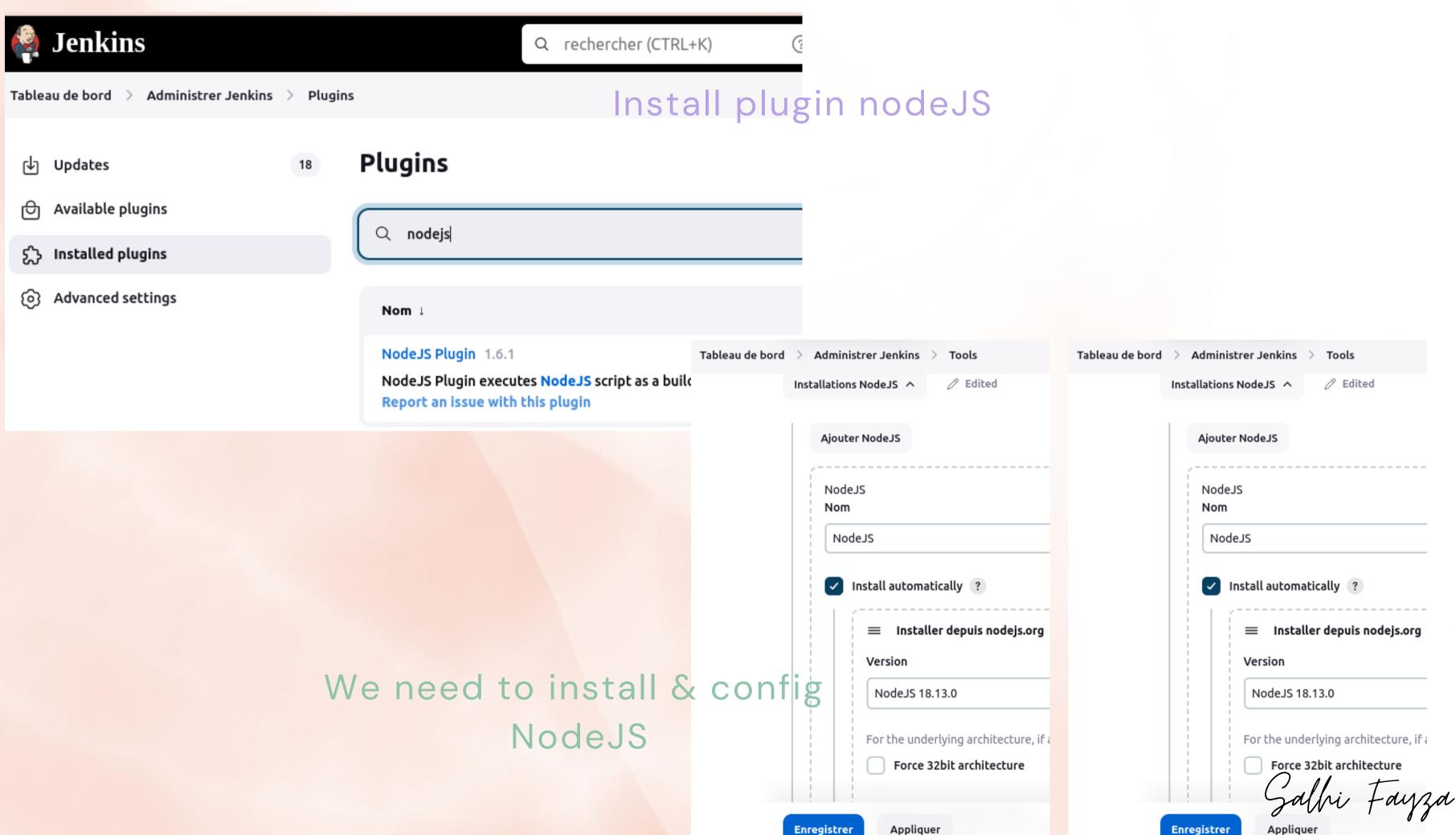
Role of Jenkins in API Testing: Jenkins is a widely used open-source automation server that supports building, testing, and deploying code. In API testing, Jenkins can be configured to automate the execution of API tests at specified intervals or in response to code changes. Jenkins can integrate with various testing tools, including Postman and Newman, to orchestrate and report on API test executions. It plays a crucial role in continuous integration and continuous delivery (CI/CD) pipelines by ensuring the reliability of APIs throughout the development process.

Salpi Fayza

## Run jenkins



hes de type libre.



🏘 Jenkins				Q re	chercher (CTF	RL+K)	?	13	🕽 Salhi Fayza 🗸	⊖ se d
Tableau de bord > Administrer Jenkins	> Node:	s >								
Dodes		Nod	es						+	New Node
Clouds <ul> <li>Clouds</li> <li>Node Monitoring</li> </ul>		s	Nom ↓	Archi	tecture	Différence entre les horloges	Espace disque disponible	Espace sw disponit	ap Temp ble Space	Temps d répons
File d'attente des constructions	~	Ţ	maître	Lin	ux (amd64)	Synchronisé	798.96 GB	2.0	0 GB 798.96 GB GB	
File d'attente des constructions vide			Données obtenues		40 mn	40 mn	40 mn	40	) mn 40 mn	40
État du lanceur de compilations	^				🗌 Jen	ikins				Q recher
built-in node (0 of 2 executors busy)					Tableau de b	ord > Nodes >	maître > Scr	ipt Console		
					<ul> <li>Histor</li> <li>Statis</li> <li>Conso</li> <li>État du lance</li> </ul>	t gurer rique des constru stiques d'utilisatio ole de script <u>eur de compilatio</u> of 2 executors busy)	on ons ^	Vous p Utile p Utilise compl Par ex	<b>ipt Consol</b> oouvez saisir ici un <u>se</u> oour diagnostiquer e z la commande "prin exe à retrouver.) emple : ntln System.gete	eript Groov et résoudre ntln" pour v
								Toute	xecution happens in s les classes de tous System.setPrope	les plugins

e déconnecter	
ode උ	
os de onse	
Oms 😥	
40 mn	
nercher (CTRL+K)	🗘 긷  🔃 🕄 Salhi Fayza 🗸 🕞 se déconnecter

ovy quelconque pour l'exécuter sur le serveur.

lre des problèmes.

r voir la sortie (si vous utilisez System.out, cela ira vers la sortie standard du serveur, qui est plus

TH")

e().text

nt JVM.

ns sont visibles. jenkins.\*, jenkins.model.\*, hudson.\*, et hudson.model.\* sont pré-importées.

udson.model.DirectoryBrowserSupport.CSP", "")

Salhi Fayza

#### Configure

হিট্ট General	කි	General
---------------	----	---------

- ပို Gestion de code source
- 🕚 Ce qui déclenche le build

Environnements de Build

📒 🛛 Build Steps

🕅 Actions à la suite du build

Ge	stion de code source
0	Aucune
0	Git ?
	Repositories ?
	Repository URL ?
	https://github.com/SalhiFayza/newmanAPIs.git
	Credentials ?
	SalhiFayza/*****

Ajouter 👻



- ဖို Gestion de code source
- 🕥 Ce qui déclenche le build



Environnements de Build



Build Steps



Actions à la suite du build





Ajouter le répertoire bin/ de Node/npm au PATH

#### NodeJS Installation

Specify needed nodejs installation where npm insta

NodeJS

npmrc file

utiliser le système par d�faut

**Cache location** 

Default (~/.npm or %APP\_DATA%\npm-cache)

Define Upstream Mavgathepositergup2d

Incoact build log for publiched build coope

#### Configure

- ⓒ} General
- 𝔑 Gestion de code source
- 🕚 Ce qui déclenche le build
- Environnements de Build

#### 😫 Build Steps

🕅 Actions à la suite du build

#### **Build Steps**

≡ Exécuter un script shell ?

#### Commande

Voir la liste des variables d'environnement disponibles

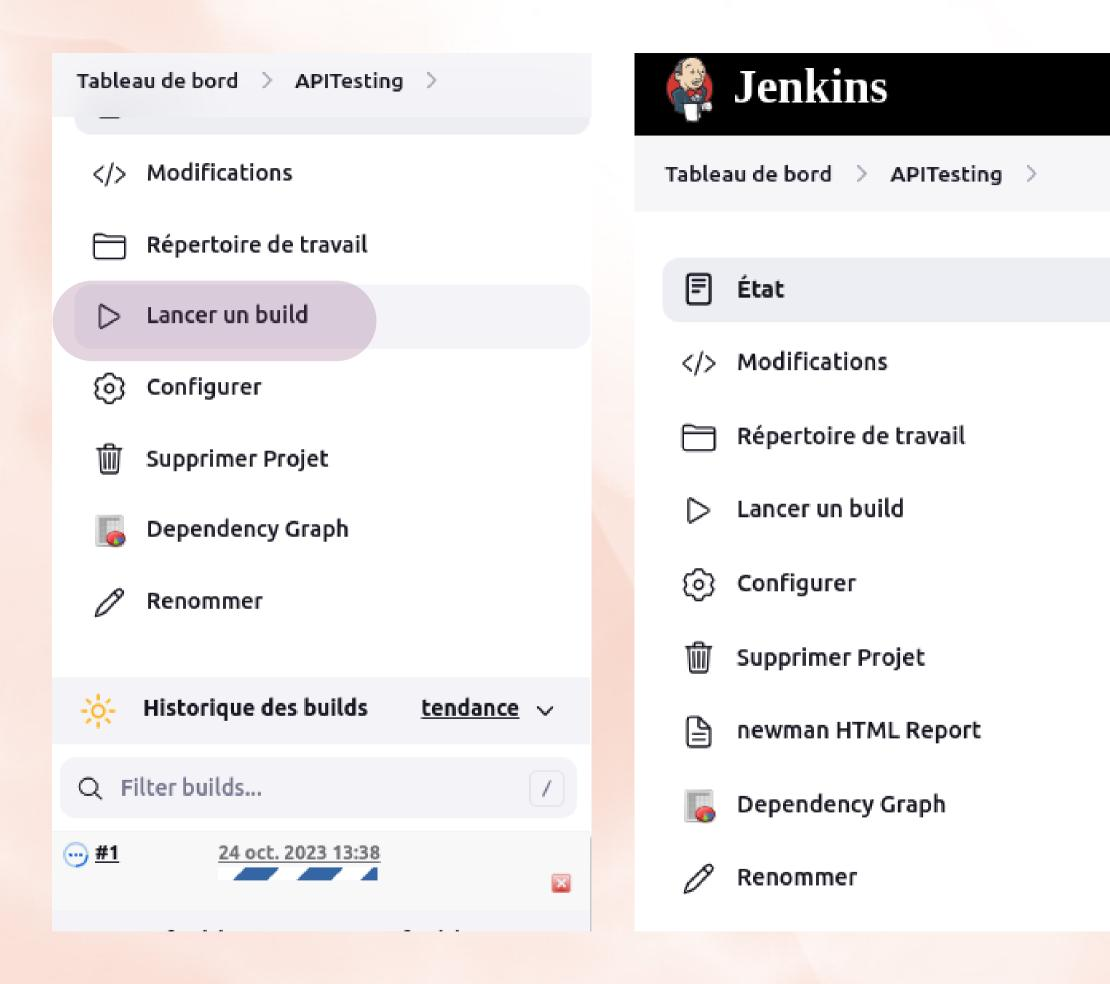
newman run "Products.postman_collection.json" -e "EnvironmentDev.postman_enviro
-g "workspace.postman_globals.json"disable-unicode -r "htmlextra"
reporter-htmlextra-export newman/report.html

Avancé 🗸

Tableau de bord $ ightarrow$ APITesting $ ightarrow$ Configuration	
Configure	Actions à la
ⓒ} General	Reports
မို Gestion de code source	HTML dire
🕚 Ce qui déclenche le build	/home/s
Environnements de Build	Index pag
응 Build Steps	report.h
🕅 Actions à la suite du build	Index pag
	Report til
	newman
	Sauver

ronment.json"	
à la suite du build	
ublish HTML reports ?	
5	
L directory to archive ?	
me/salhi/.jenkins/workspace/APITesting/newm	an
x page[s] ?	
ort.html	-
	-
x page title[s] (Optional) ?	
ort title ?	
vman HTML Report	
	C
Apply	J

Galhi Fayza



Q rechercher (CTRL+K)

## **Projet APITesting**



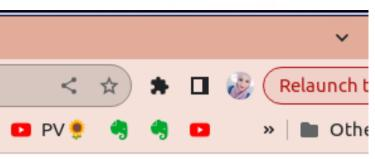
newman HTML Report

### Liens permanents

- Dernier build (#47), il y a 15 mn
- Dernier build stable (#47), il y a 15 mn
- Dernier build avec succès (#47), il y a 15 mn
- Dernier build en échec (#40), il y a 12 h
- Dernier build non réussi (#40), il y a 12 h
- Last completed build (#47), il y a 15 mn

Salhi Fayza

← → C ③ localhost:8080/job/newmanAPIs/new	rman_20HTML_20Report/							
M Q 🤟 🖹 🚥 🛪 🖡 🕸 🌒 🔕 💆 🛩	🛚 👅 🛄 👹 🍩 👟 📥	🚾 ex 🌮 🎸 🥭 🚯 🧔 💠						
Back to newmanAPIs report								
Light Dark	Click to view the Requests							
Summary	Total Requests 9	Failed Tests 0						
Newm	nan Rui							
	Wednesday, 25 Octo	DDer 2023 11:18:01						
TOTAL ITERATIONS	TOTAL ASSERTIONS	TOTAL FAILED TESTS						
	36							



Skipped Tests 0

# board

TOTAL SKIPPED TESTS

Galbi Fayza