

Welcome

Please see my project plan and share
your opinion

Note that I will give you this full website file you just develop my
requirement you have nothing to change.



Dashboard Signup Login

1

Name:

Affiliate ID:

Designation:

Balance:

Your account is not activated yet. Please activate now to proceed

Active Now!

2

DASHBOARD

Notice Board

Account Info

Task Feild

Income Plan

Income Reports

Affiliate Members

Cashout

Income Plan

Read This

- 1.When user login go to dashboard
- 2.If this user account not active show this message.
- 3.When user click on Active Now! Then go to active page.

FOLLOW US!




HELP LINE!



abc@gmail.com

Activate Windows
Go to Settings to activate Windows.



Deshboard Signup Login

Name:	Affiliate ID:	Designation:	Balance:
-------	---------------	--------------	----------

DASHBOARD

- Account Info
- Task Feild
- Income Plan
- Income Reports
- Affiliate Members
- Cashout
- Income Plan

Now Activate Your Account

Select Payment Option ▾

Sender Number

Amount

Transection PIN

Password




Send Activation Request

Read This


1.When user send activation request than admin receive a message. If admin do active this user than this account will be active hide activate aleart.

#if user is not activate the account then user cannot cash out.

FOLLOW US!



HELP LINE!



abc@gmail.com

Activate Windows
Go to Settings to activate Windows.

Name:	Affiliate ID:	Designation:	Balance:
-------	---------------	--------------	----------


Account Information

Cashout

**NID/Passport/Birth
Certificate No.:**

Account information

HELP LINE!



Dashboard Signup Login

Name:	Affiliate ID:	Designation:	Balance:
-------	---------------	--------------	----------

DASHBOARD

- Account Info
- Task Feild**
- Income Plan
- Income Reports
- Affiliate Members
- Cashout

Come After Few Time

HOURS

01

MINUTES

29

SECONDS

55

Start

1

2




3


Read This

1. When user complete 10 step then countdown will be start.
And start button hide.

2. When countdown = 0 then countdown hide and start button show.

FOLLOW US!



 abc@gmail.com

Copyright © 2019 abc.com | All Rights Reserved

Activate Windows
Go to Settings to activate Windows.

Affiliate Work Income

Generation 1	25%
Generation 2	10%
Generation 3	5%
	4%
	2%
	1%
Generation 7	1%
Generation 8	1%
Generation 9	0.5%
Generation 10	0.5%
Generation 11	0.5%

Read This

1. When user press finish button then 1tk will be add in user account.
And 11 Generation get a percentage



Affiliate Income

Generation 1	400 BDT
Generation 2	140 BDT
Generation 3	60 BDT
	40 BDT
	30 BDT
	25 BDT
Generation 7	20 BDT
Generation 8	15 BDT
Generation 9	10 BDT
Generation 10	5 BDT
Generation 11	5 BDT

Read This

1. When an account activate then 11 Level Generation get a amount in their account.



DASHBOARD

Account Info

Task Feild

Income Plan

Income Reports

Affiliate Members

Cashout

Affiliate Team

Member Generation	Active Members	Inactive Members
Generation 1	0	0
Generation 2	0	0
Generation 3	0	0
Generation 4	0	0
Generation 5	0	0
Generation 6	0	0
Generation 7	0	0
Generation 8	0	0
Generation 9	0	0
Generation 10	0	0
Generation 11	0	0
Total Member	0	0

Your Friend & Earn

As a Self-employed, You Can Earn Exiting Income. If Someone Join Your Affiliat... Income. You Will Get Your Affiliat... Id And Link

Affiliate ID

Your Affiliate Id Is : 126317

YOUR AffiliateAL LINK

Www.abc.com?126317

My Affiliate Members

SL	Name	Number	Affiliate ID	Status	Activation Date	Total Affiliated
----	------	--------	--------------	--------	-----------------	------------------

Read This

1.Show on this page user affiliate members by Generation.

2.Show user affiliate ID.

3.Show user affiliate link.

4.Show user active members

Read This

1. When user cash out amount there show the status and this is also cash out history too.

- Account Info
- Task Feed
- Income Plan
- Income Reports
- Affiliate Members
- Cashout

Affiliate ID:

Designation:

Balance:

Cashout

Select Cashout Method

Receiver Number

Amount

Password

Confirm!

- * Minimum Withdraw: 100 BDT
- * Withdrawal Processing Time: 3 To 5 Business Days
- * Withdrawal Frequency: 3 Days

Read This

1. When admin complete cash out then Pending will be ok.

SL	Cashout Method	Receiver Number	Request Amount	Charge	You Will Receive	Transeciton ID	Status	Date	Time
1	Bkash	01XXXXXXXXXX	2000BDT	20BDT	1980BDT	6576768	Pending	01/01/2019	03:00pm

DESHBOARD

- Account Info
- Task Feild
- Income Plan
- Income Reports
- Affiliate Members
- Cashout

Designation Incentive						
Generation 1	Generation 2	Generation 3	Generation 4	Generation 5	Designation	Incentive
5	15	50	NA	NA	General Earner	1,000 BDT
10	60	160	NA	NA	Best Earner	10,000 BDT
30	150	300	NA	NA	Marchant	50,000 BDT
50	200	600	NA	NA	Business Icon	1,00,000 BDT
100	300	1000	3000	10000	Business Ticon	10,00,000 BDT

Monthly Incentive	
Amount	1,500/= BDT
Condition	Per Month 30 Accounts Active Personal Affiliate

When user full-fill the condition then user designation will be change and user get a incentive.

There are another incentive for user if user can affiliate 30 active account within one month then user get 1500BDT

Read This

1. When user cash out amount there show the status and this is also cash out history too.

- Account Info
- Task Feild
- Income Plan
- Income Reports
- Affiliate Members
- Cashout

Select Cashout Method

Receiver Number

Amount

Password

Confirm!

- * Minimum Withdraw: 100 BDT
- * Withdrawal Processing Time: 3 To 5 Business Days
- * Withdrawal Frequency: 3 Days

Read This

1. When admin complete cash out then Pending will be ok.

SL	Cashout Method	Receiver Number	Request Amount	Charge	You Will Receive	Transeciton ID	Status	Date	Time
1	Bkash	01XXXXXXXXXX	2000BDT	20BDT	1980BDT	6576768	Pending	01/01/2019	03:00pm