


Performance Dashboard

End Term Practical

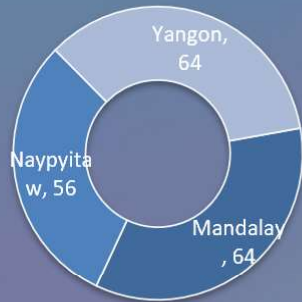
💰 Monthly Revenue by Gender



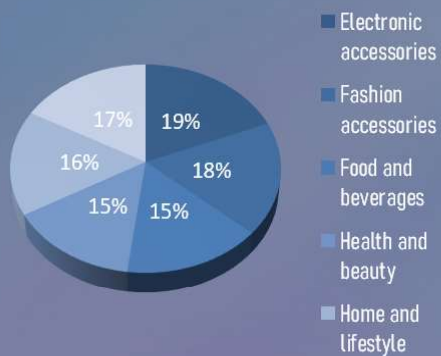
📈 Monthly Gross Income Trend



🌐 ewallet payments by region



🏠 Share of each Product Line



🏠 Top 5 Product Lines Sold



FILTERS

Product line

Electronic accessories
Fashion accessories
Food and beverages
Health and beauty
Home and lifestyle
Sports and travel

Branch

A
B
C

Payment

Cash
Credit card
Ewallet

Customer

Member
Normal

City

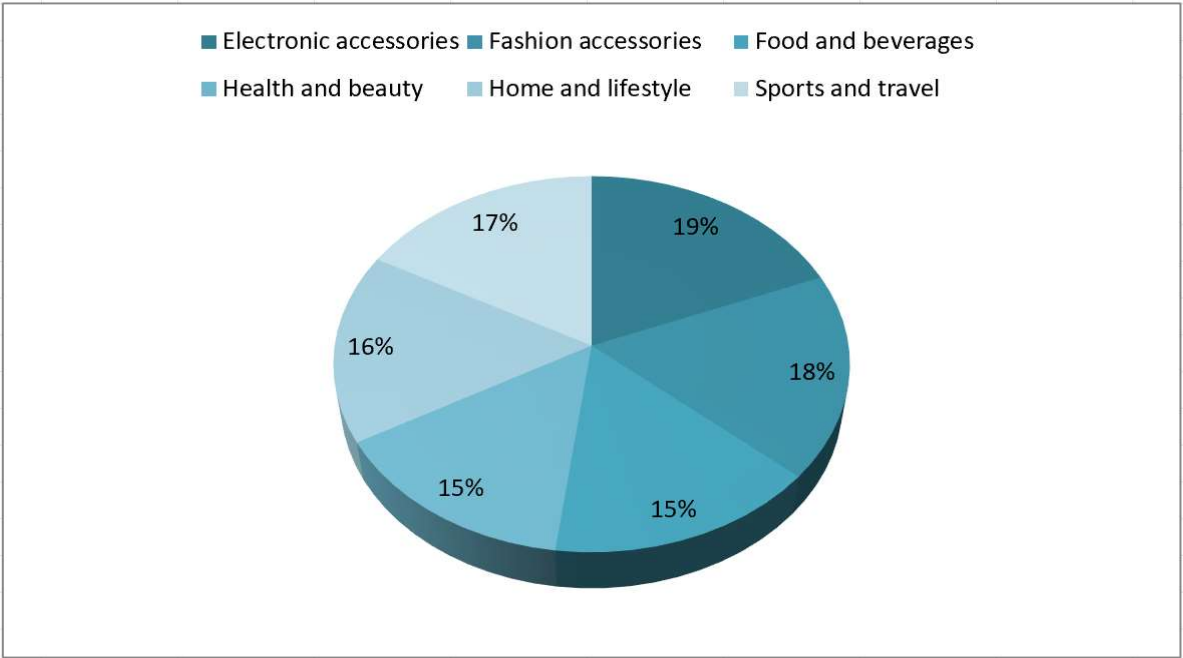
Mandalay
Naypyitaw
Yangon

Gender

Female
Male

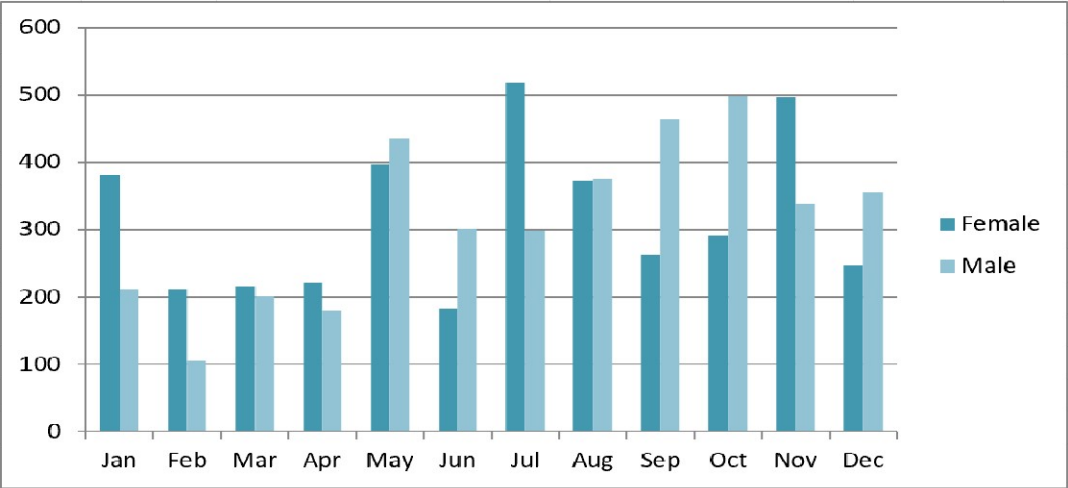
Product share

Row Labels	Sum of gross income	percentage share
Electronic accessories	1420.9065	18.80%
Fashion accessories	1332.473	17.63%
Food and beverages	1180.344	15.61%
Health and beauty	1112.5095	14.72%
Home and lifestyle	1232.566	16.31%
Sports and travel	1280.406	16.94%
Grand Total	7559.205	100.00%



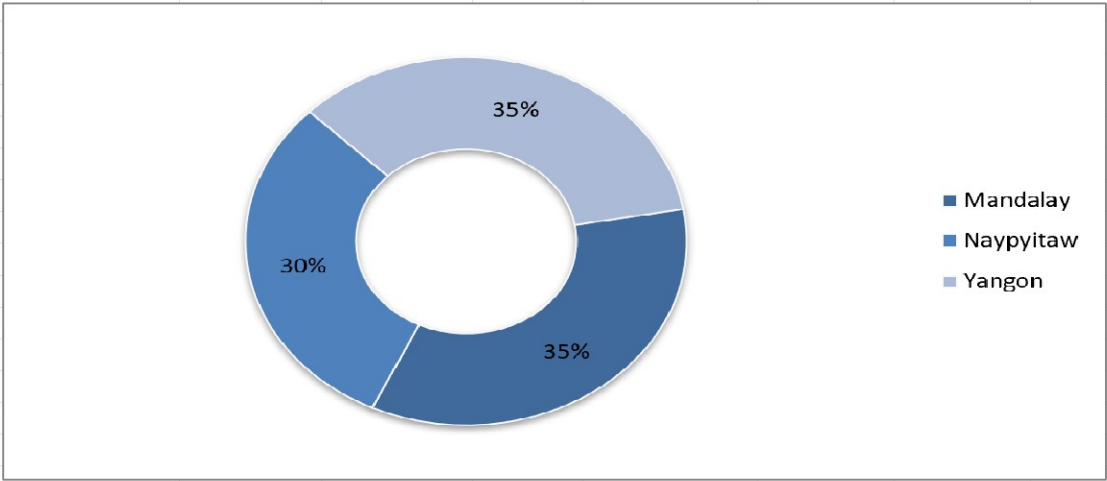
gender wise revenue

Sum of gross income	Supermarket Branch		
Month	Female	Male	Grand Total
Jan	380.4955	212.4775	592.973
Feb	212.199	105.974	318.173
Mar	215.8255	201.366	417.1915
Apr	222.6915	179.7125	402.404
May	397.538	434.65	832.188
Jun	182.755	300.295	483.05
Jul	517.1685	298.151	815.3195
Aug	371.4815	375.13	746.6115
Sep	261.6495	463.404	725.0535
Oct	290.7455	498.492	789.2375
Nov	496.947	337.1645	834.1115
Dec	247.455	355.437	602.892
Grand Total	3796.9515	3762.2535	7559.205



Payment Mode

Count of gross income	Column Labels
Row Labels	Ewallet
Mandalay	64
Naypyitaw	56
Yangon	64
Grand Total	184



Gross margine Trend

Sum of gross income	Column Labels		
Row Labels	A	B	C
Jan	224.075	294.6995	74.1985
Feb	53.265	165.029	99.879
Mar	142.9915	121.5855	152.6145
Apr	77.812	126.6015	197.9905
May	369.535	359.6865	102.9665
Jun	181.605	86.3345	215.1105
Jul	176.7865	339.586	298.947
Aug	213.242	223.1245	310.245
Sep	303.913	108.3315	312.809
Oct	307.918	187.749	293.5705
Nov	318.122	265.6885	250.301
Dec	133.73	221.25	247.912

