

- Category
All
- Sub-category
All
- Brand Name
All
- Product Na..
All
- City
All
- State
All
- Size
All
- Color
All

Product
40

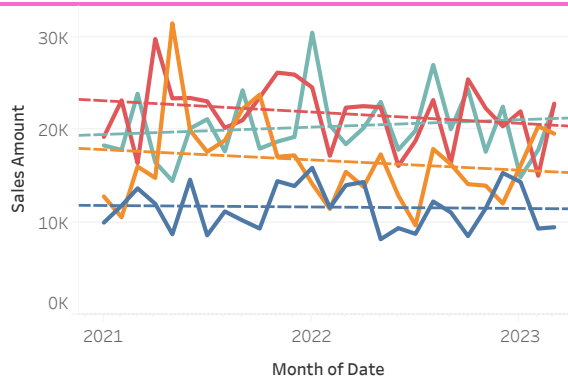
AVG Rating
4.003

Total Orders
3,500

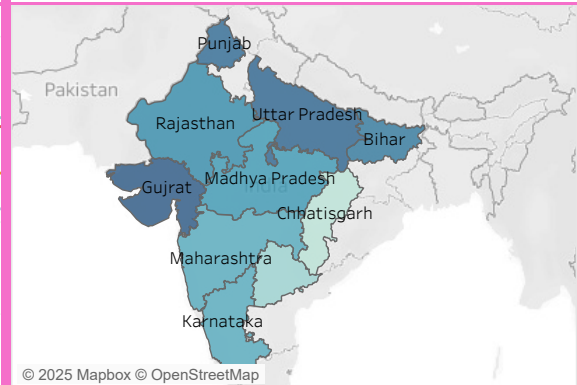
Avg Discount%
35.51%

Total Sales
₹ 1.89M

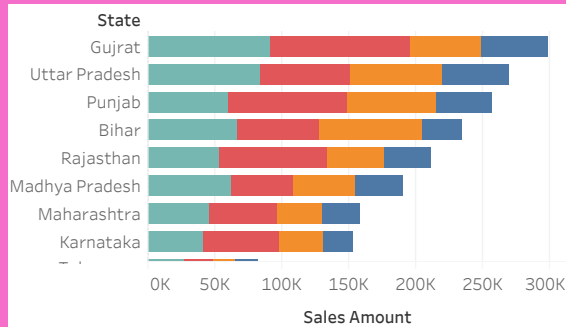
Monthly Sales



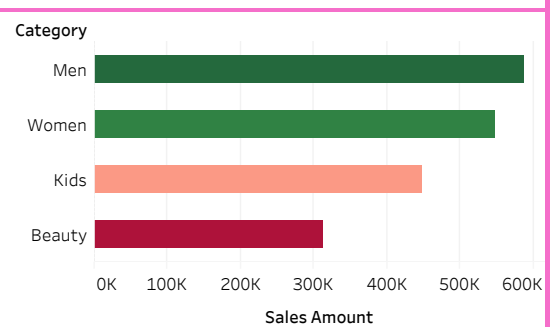
Sales by Region



Regional Performance Bar Chart



Top-Performing Categories



- Category
All
- Sub-category
All
- Brand Name
All
- Product Na..
All
- City
All
- State
All
- Size
All
- Color
All

Product
40

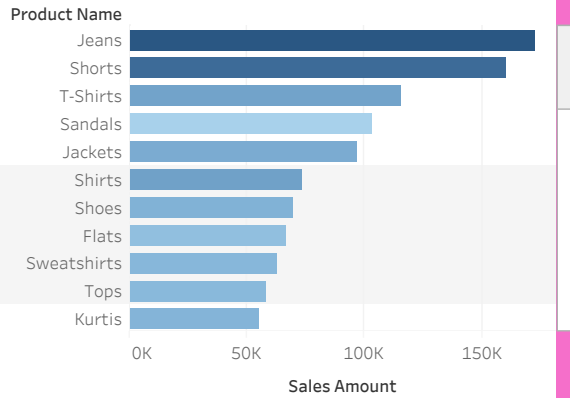
AVG Rating
4.003

Total Orders
3,500

Avg Discount%
35.51%

Total Sales
₹ 1.89M

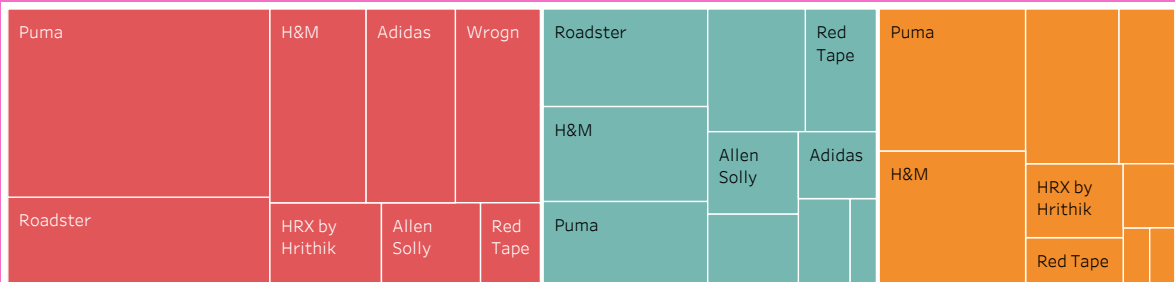
Sales by Product Category



Brand-Level Heatmap

Brand Name	Category		
	Kids	Men	Women
Adidas	4,191	52,194	15,760
Allen Solly	9,854	24,204	22,358
DressBerry	26,261		18,989
H&M	58,055	54,875	46,190
Here&Now	43,104		36,076
HRX by Hrithik Roshan	21,607	27,133	13,421
Puma	62,623	148,097	40,675
Red Tape	13,440	14,597	26,591
Roadster	4,350	67,868	47,993
Wrogn		49,135	6,767

Brand Performance



- Category
All
- Sub-category
All
- Brand Name
All
- Product Na..
All
- City
All
- State
All
- Size
All
- Color
All

Product
40

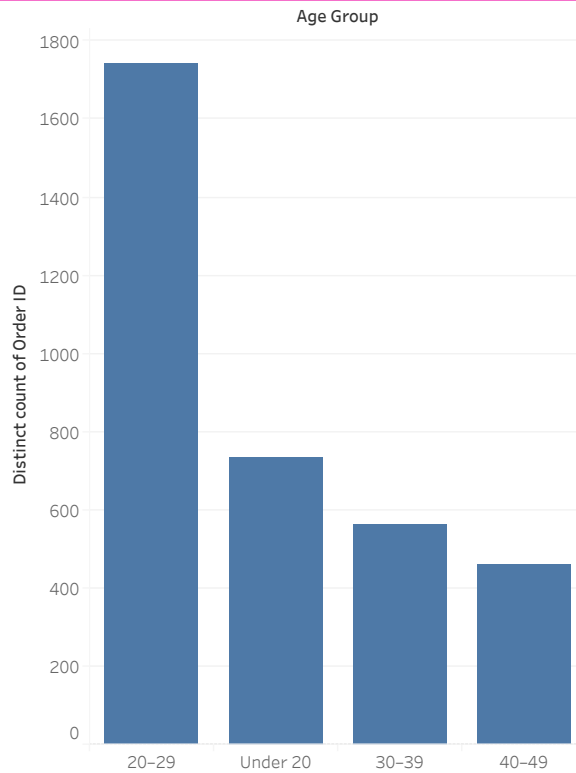
AVG Rating
4.003

Total Orders
3,500

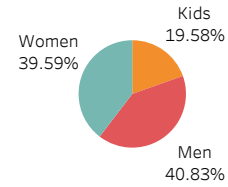
Avg Discount%
35.51%

Total Sales
₹ 1.89M

Customer Demographics



Customer Gender Distribution



Average order value by customer age segment

