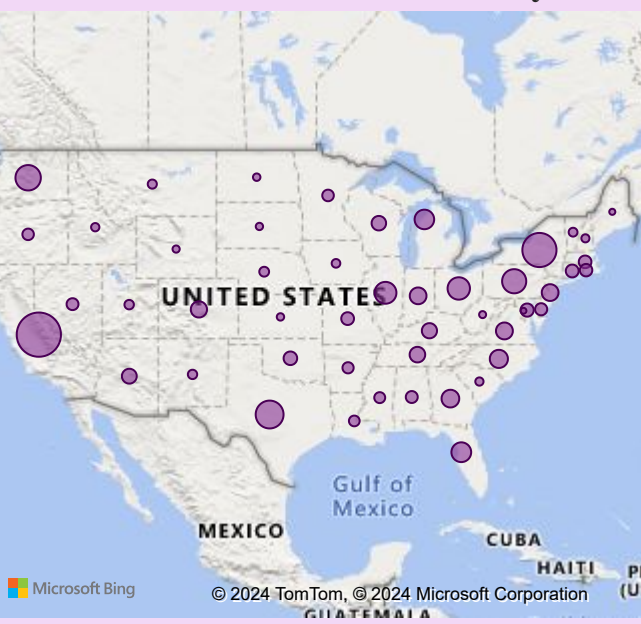


Super Store Sales Dashboard

Sum of Sales and Sum of Profit by State



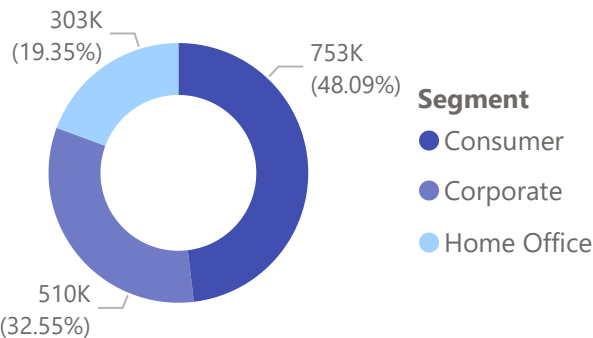
Central

East

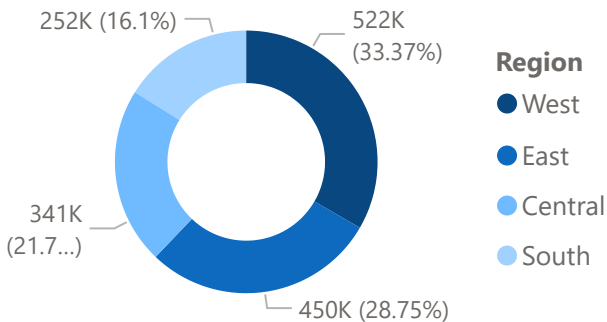
South

West

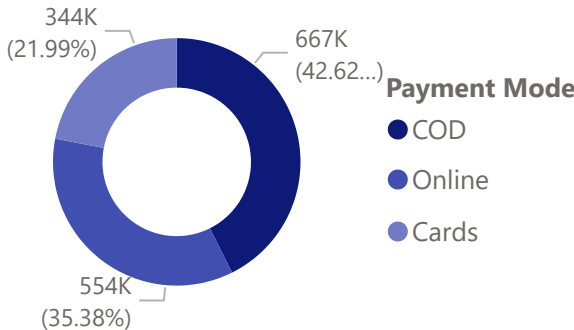
Sum of Sales by Segment



Sum of Sales by Region



Sum of Sales by Payment Mode



Quantity

22K

Sales

2M

Row ID

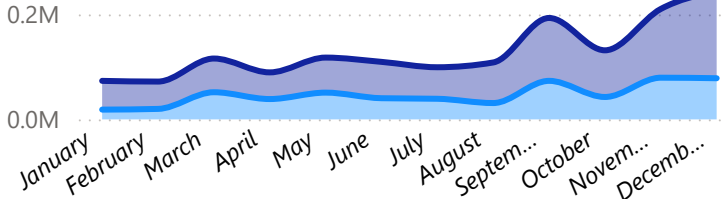
30M

Profit

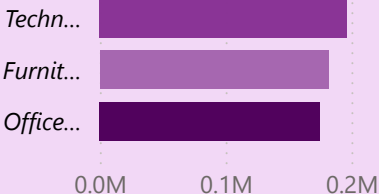
175K

Sum of Sales by Month and Year

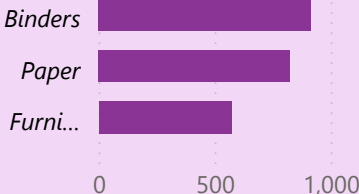
Year ● 2019 ● 2020



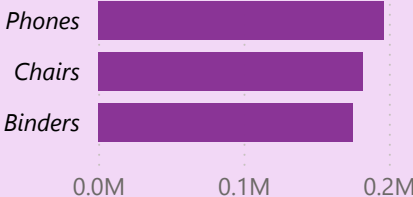
Sum of Sales by Category



Sum of Sales by Ship-Mode



Sum of Sales by Sub-Category



State, Region

- ✓ ☐ Alabama
- ✓ ☐ Arizona
- ✓ ☐ Arkansas
- ✓ ☐ California
- ✓ ☐ Colorado
- ✓ ☐ Connecticut
- ✓ ☐ Delaware
- ✓ ☐ District of Colu...
- ✓ ☐ Florida
- ✓ ☐ Georgia
- ✓ ☐ Idaho
- ✓ ☐ Illinois
- ✓ ☐ Indiana
- ✓ ☐ Iowa
- ✓ ☐ Kansas
- ✓ ☐ Kentucky
- ✓ ☐ Louisiana
- ✓ ☐ Maine
- ✓ ☐ Maryland
- ✓ ☐ Massachusetts
- ✓ ☐ Michigan
- ✓ ☐ Minnesota