

# Coffee Shop Annual Sales

\$ 698,812.33  
Total Sales

Day Name

Sunday  
Monday  
Tuesday  
Wednesday  
Thursday  
Friday  
Saturday

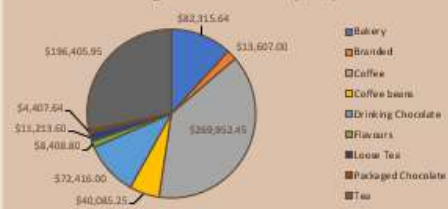
Month Name

January  
February  
March  
April  
May  
June

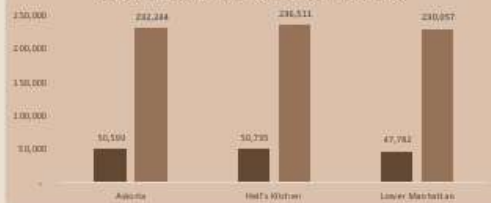
Quantity Ordered Based On Orders



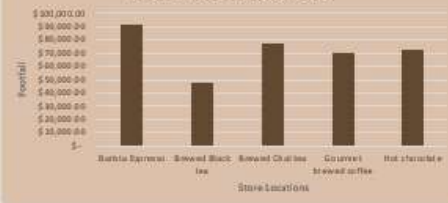
Categories % Distribution (Sales)



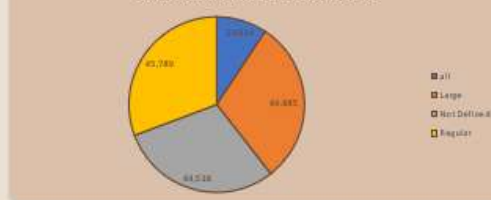
Footfall and Sales Over Various Store Locations



Top % Products Based On Sales



% Size Distribution Based On Orders



Orders On Weekdays

