

Healthcare Appointment Dashboard Overview

Quick measure

MD Staff

58

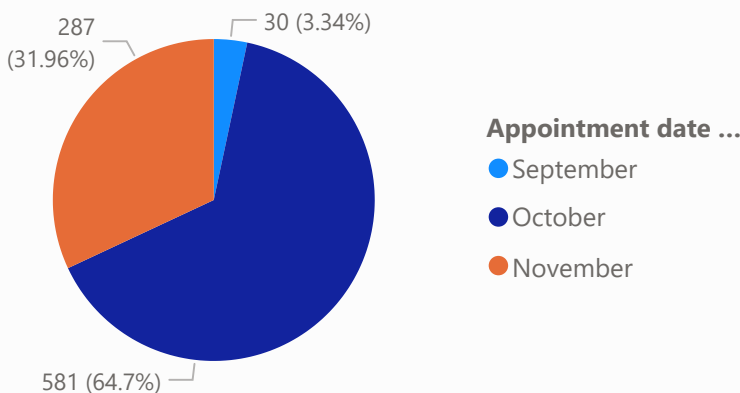
Nurse Staff

29

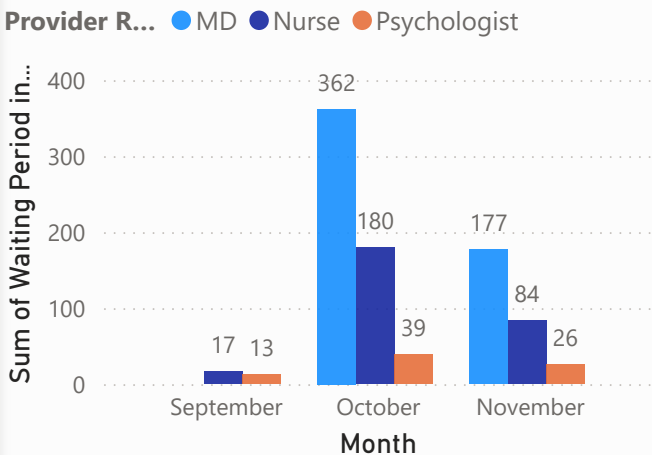
Psychologist Staff

12

Waiting Period in Day By Month



Appointment Scheduling Summary



Month

- ☐ November
- ☐ October
- ☐ September

Avg Waiting Period

9

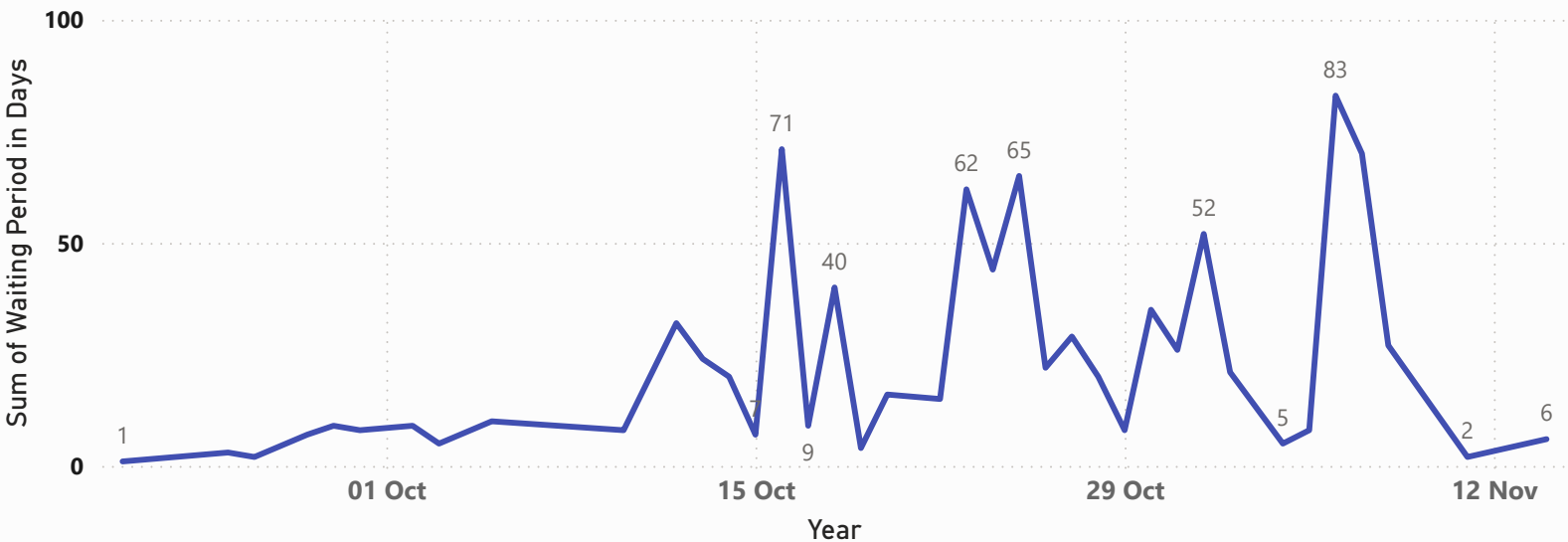
Max Waiting Period

41

Min Waiting period

1

Appointment Trends Over Time



Appointment and Wait Time Details

Month	Full Name	Sum of Waiting Period in Days
September	Aayan Johnson	1
September	Caroline Bonner	8
September	Casper Sawyer	7
September	Josef Powell	2
September	Minnie Pratt	9
September	Samir Bowman	3
October	Adele Bell	4
October	Aidan Friedman	14
October	Alessandro rick	3
October	Amelia Charles	5
Total		898

Healthcare Appointment Dashboard Overview

This Healthcare Appointment Dashboard provides insights into staff roles, patient wait times, and appointment trends over three key months (September, October, and November). It highlights delays, workload distribution, and staff contributions to support scheduling improvements.

- **MD, Nurse, Psychologist Staff Cards**

Displays the number of appointments handled by each provider role. Helps evaluate staff workload distribution.

- **Month Slicer (Left)**

Allows users to filter the entire dashboard by a specific month (September, October, November). Enables focused monthly performance review.

- **Avg / Max / Min Waiting Period Cards**

Shows overall average, highest, and lowest waiting time in days across selected months. Helps identify scheduling delays and extremes.

- **Waiting Period in Day by Month (Line Chart, Pie Chart)**

Visualizes the total sum of waiting days per month. October shows the highest overall waiting period compared to September and November.

- **Appointment Scheduling Summary (Clustered Column)**

Compares waiting time totals by provider role across months. Highlights that MDs contribute the most to waiting periods.

- **Appointment Trends Over Time (Line Chart)**

A line chart that represents the daily trend of waiting periods, showing the total waiting days for each specific day.

- **Appointment and Wait Time Details (Table)**

Lists each patient's waiting days by month and name for detailed review. Useful for identifying individual long waits and follow-ups.