

reservation_statu... ▾

All ▾

hotel ▾

All ▾

country ▾

All ▾

\$9.44M

Sum of Revenue

\$106.4

Average of adr

\$331.78K

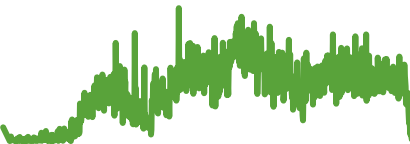

Total Nights

26.0%

Average of Discount

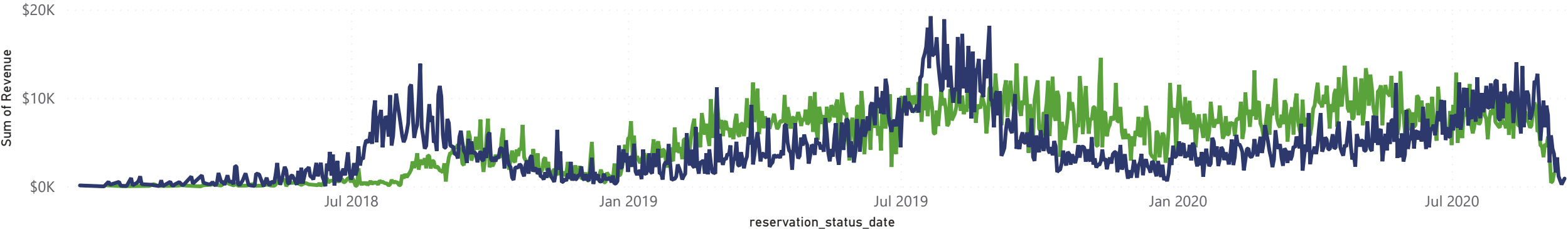
7.53K

No. of car parking space

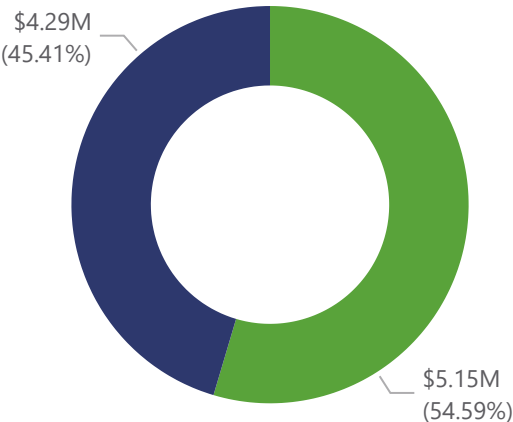


Sum of Revenue by reservation_status_date and hotel

hotels ● City Hotel ● Resort Hotel



Sum of Revenue by hotel



hotel

● City Hotel

● Resort Hotel

Year	Revenue	Sum of required_car_parking_spaces	parking percentage
2018	\$1,227,139.746500013	1,283.00	0.0
Qtr 1	\$13,386.798	0.00	0.0
Qtr 2	\$98,883.19999999998	0.00	0.0
Qtr 3	\$731,144.1575000018	653.00	0.0
Qtr 4	\$383,725.5909999991	630.00	0.0
2019	\$4,699,575.280499912	4,001.00	0.0
Qtr 1	\$774,522.3945000034	833.00	0.0
Qtr 2	\$1,185,030.861500006	951.00	0.0
Qtr 3	\$1,808,032.855999992	1,327.00	0.0
Qtr 4	\$831,989.1685000024	890.00	0.0
Total	\$9,438,931.90249983	7,532.00	0.0