








Pen tool exercises


Anchor point behavior signs

-  corner point sign
-  add to /continuing a path
-  adding an anchor point to the path
-  starting a new path
-  closing the path
-  deleting an anchor point to the path


Straight lines




Curved lines




Multiple curves



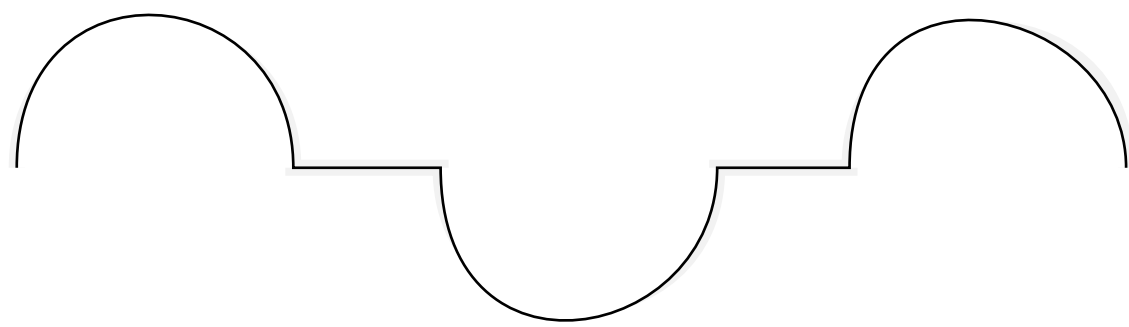
Curves with corner points



Curves with corner points



Combining curves with straight lines



Curves with corner points and tweaking handles

