

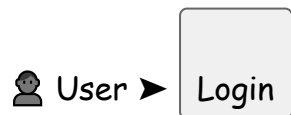
Register Form

#student

#parent

- Name
- country
- phone number
- Email
- Password
- Confirm Password
- Role ➤ Based on it (show fields)
 - Student ➤ DOB , religion , parent email #optional
 - Parent ➤ religion

A confirmation email is sent to the user and from it they will be redirected to the login form



Login Form

#student

#parent

#admin

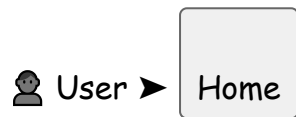
- email
- password

After the 1st login a notification is sent to the user contains

- A guideline to the app
- Facebook account
- WhatsApp channel

User can change password

User can login or register with google account



on click on the profile icon display a menu that contains

1. edit profile
2. cart
3. stared
4. my learning
5. Calendar
6. kids dashboard (if the user is a parent)

1. Edit profile Page

can edit
name
country
phone number
daily usage limit
interests
link | unlink a parent account
password

2. **Cart**

if empty display a link that redirects to home page
or
contains a list of courses (can add or delete) ► display (course name , cover image , price , link)
total price
coupon field (deduct the total price)
payment methods
a guide video to payment process
empty card

3. **Stared**

if empty display a link that redirects to home page
or
contains a list of courses (can delete) ► display (course name , cover image , price , link , cart , star)
remove all

4. **My Learning**

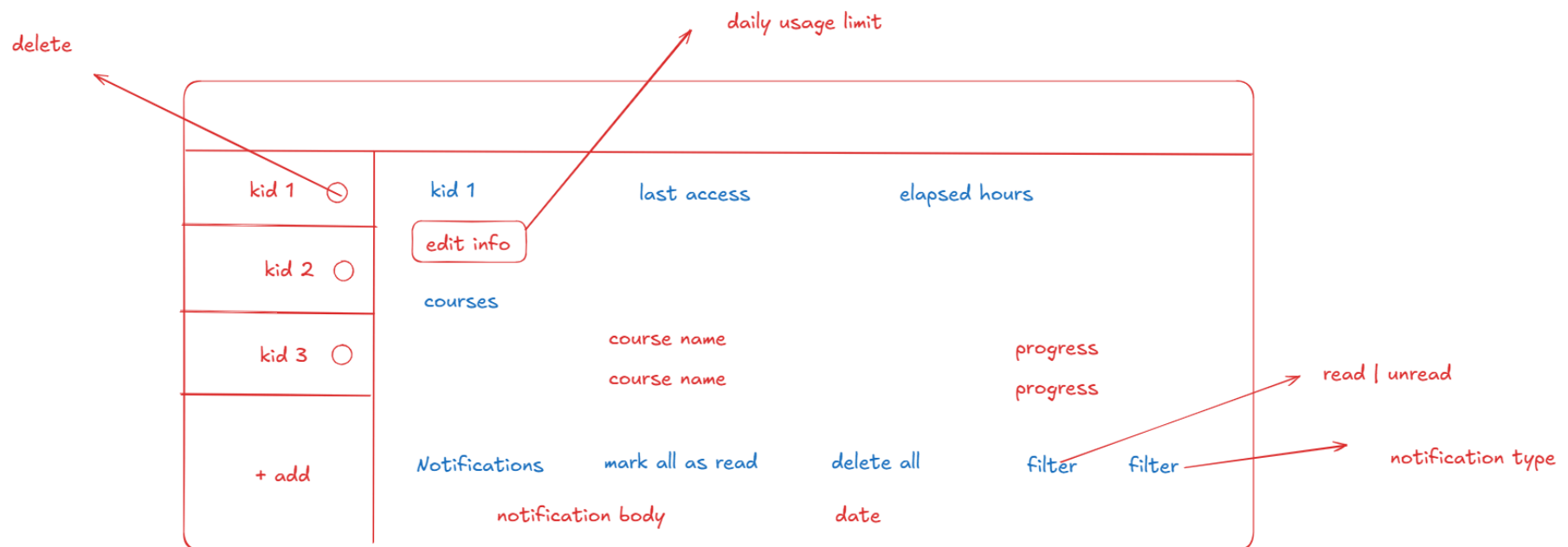
if empty display a link that redirects to home page
or
contains a list of courses with progress
complete learning button for each course

last visit for each course
total hours for each course
total collected points

5. Calendar

can add deadlines to it
can track his prayers , fasting , working hours
references : check the one in ClickUp


6. Kids Dashboard






Notifications

 Mark All Read

 Clear All

 Search notifications..

 All

 Newest First



Welcome to Ma'man



We're glad to have you here. Explore your new safe space.

May 15, 2023 • 9:30 AM



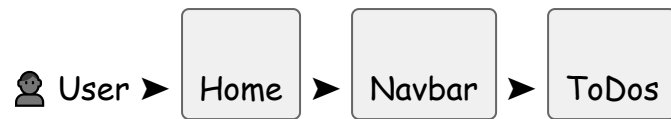
Security Alert



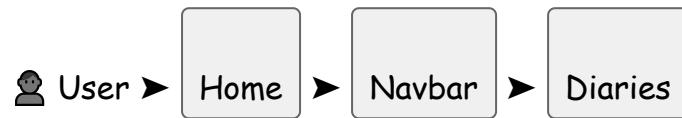
Your password was changed recently. If this wasn't you, please contact support.



May 14, 2023 • 2:45 PM



#future

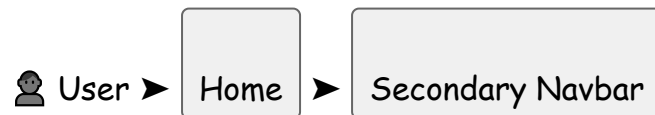


#future



© 2025 Ma'man | مأمّن.

♥ support_us 💬 contact-us 👤+ join_us



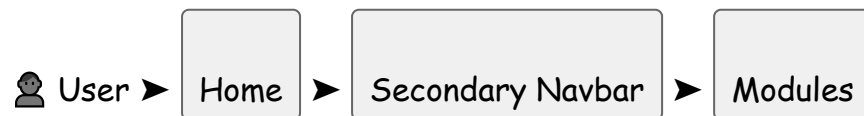
Home

Modules

Content Creators

Calender

Leaderboard



contains modules available ex : English , Quraan , ..

can search a module with name or description

can filter based on target audience (parent | kid)

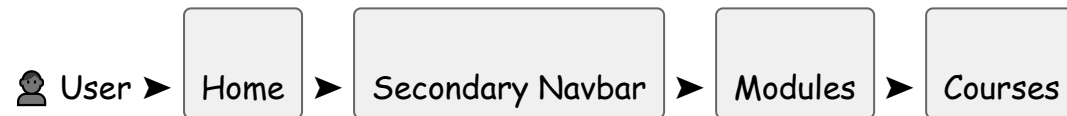
can sort based on price

can sort based on total hours

can sort based on language

apply pagination

Each module contains a set of courses



each course has a main page that contains it main info like

total hours

prerequisites

outcome

presenter

resources

language

target audience

attachements

rate

Description

Age Range

.

.

if the course has prerequisites it is locked until you finish its prerequisites or pass the qualification exam

the course can be video , audio , text or mix between them

resources for text : <https://brilliant.org/>

each course is divided into chunks (small videos)

after each chunk there is a quiz and | or a lap (if applicable)

after course completion there is an exam and if passed there is a certificate

user progress is tracked

each chunk quiz passed = gained points

after a group of chunks there is an assignment with a deadline

display course recourses

can take notes while attending the course

mention the chunk number and write your notes and can later filter notes based on chunk number or search with a word

Get support feature if you faced any problem in the course

Q&A for questions to the content creator to answer

comments section to write a feedback or discuss ideas with friends

rating the course with stars

can add a course to favorites

can add a course to cart

can share a course

can buy with a coupon

course presenter can highlight a comment to appear first

course presenter & other students can like or replay to a comment

data storage : check the one used in mongo

for all courses , provide Arabic & English transcript

design example :

Q Search

× Hide

Lessons

LESSON 1: USING MONGODB INDEXES IN COLLECTIONS

▼ Learn ✓

Video: Using MongoDB Indexes in Collections

▼ Practice ✓

Quiz: MongoDB Indexes

Match Pair: Index Types

LESSON 2: CREATING A SINGLE FIELD INDEX IN MONGODB

▶ Learn ✓

▶ Practice ✓

Progress 100%

100% Complete

Show Details

Resources & Forums

Assignments

Notes

Get Support

FAQ'S

SIGN OUT

Lesson 1: Using MongoDB Indexes in Collections / Learn



Next




Next



4.91



تقييم الكورس



91%



9%



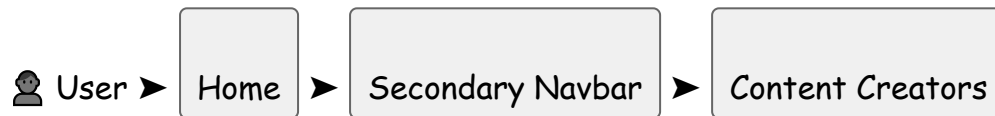
0%



0%

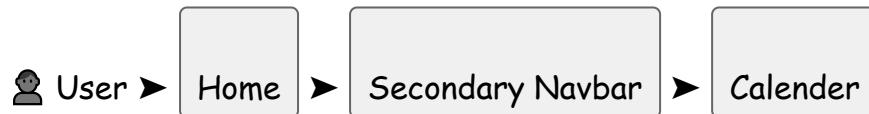


0%



display available content creator on the website


each content creator have a set of courses or modules



Track ebadat of this day (الورد و الاذكار و لدرس والصلاه والصيام ورو)

Track deadlines and working hours of this day

show the working hours for the whole year displayed in the calender [can be higri]



Students With highest points of the week



Slider

New added features & Content

Target Audience

Modules

Content Creators

with explore more button for each one
