

ID

- ☐ 1
- ☐ 10
- ☐ 100
- ☐ 1000



region



northeast

southeast

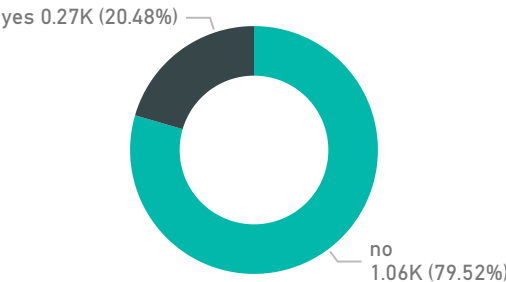
northwest

southwest


1338

Number of Customers

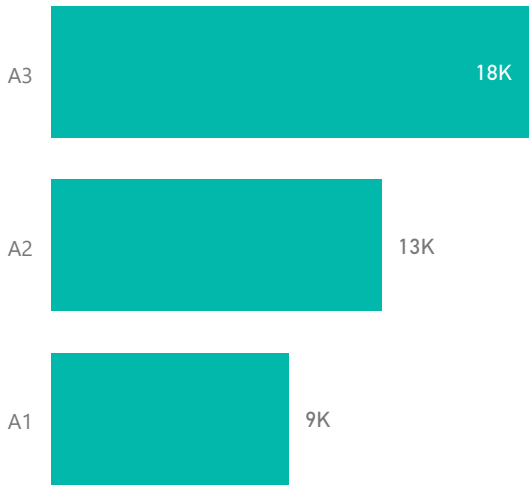
Number of Smokers (Y or N)



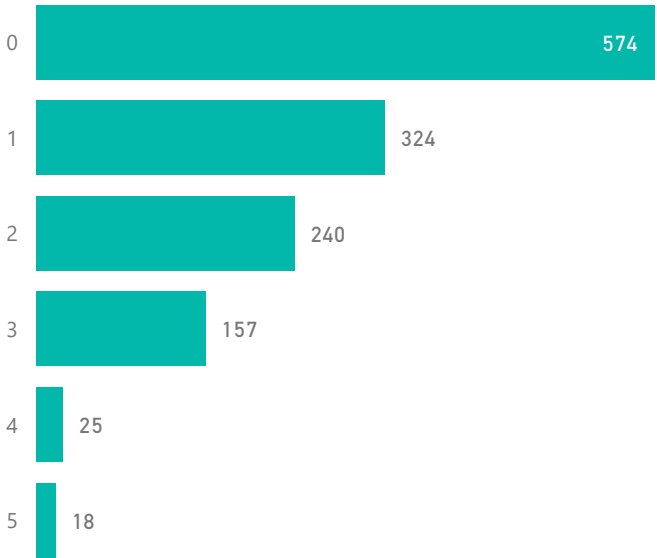
Number of Customers by Age Group



Average Charges by Age Group

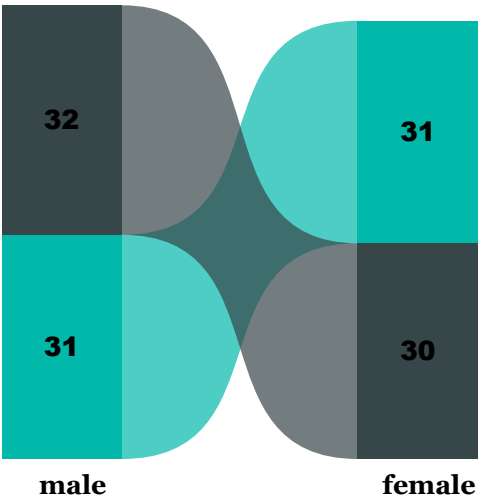


Number of customers by count of Children



Average of BMI by Sex and Smoker (Y or N)

Smoker ● no ● yes



ID	region	sex	Age Group
1	southwest	female	A1
10	northwest	female	A3
100	southwest	male	A2
1000	northwest	female	A2
1001	northwest	male	A2
1002	southwest	male	A1
1003	southwest	male	A1
1004	southwest	male	A2
1005	northeast	male	A2
1006	northwest	male	A2
1007	northeast	male	A2
1008	northwest	male	A2
1009	northeast	male	A2
101	southwest	female	A2
1010	northeast	male	A3
1011	southwest	female	A2
1012	southeast	male	A2
1013	southeast	female	A3
1014	northwest	male	A2
1015	southwest	female	A2
1016	northwest	male	A3
1017	northwest	female	A1