

PROJECT MANAGEMENT

DASHBOARD



Project management dashboards can facilitate communication across all involved members and improve decision-making.

In this dashboard, we analyzed the dataset and identified potential risks or issues, and take corrective actions to support the project's success.

2018 2020 2021 >

East

South

North

West

Project Status

Cancelled

In - Progress

Completed

On - Hold

INCOME GENERATION

\$237.93M

PROCESS IMPROVEMENT

\$222.23M

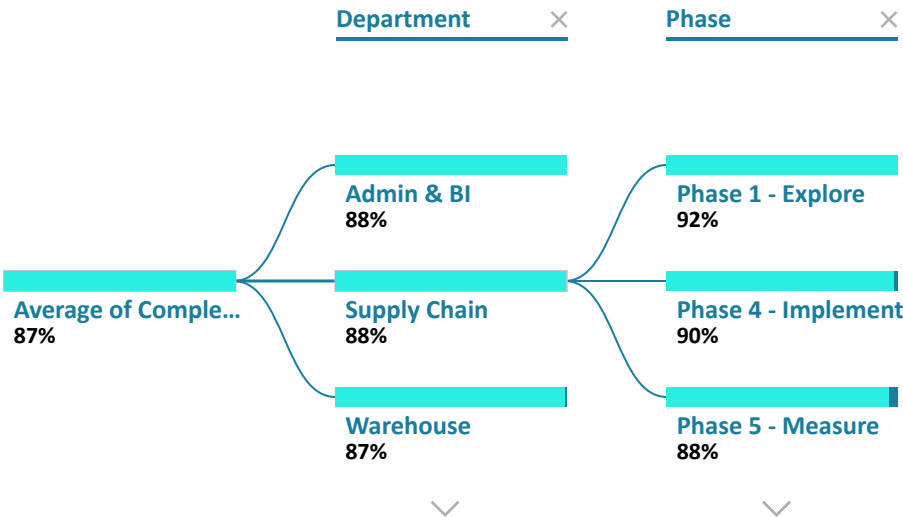
COST OF REDUCTION

\$194.57M

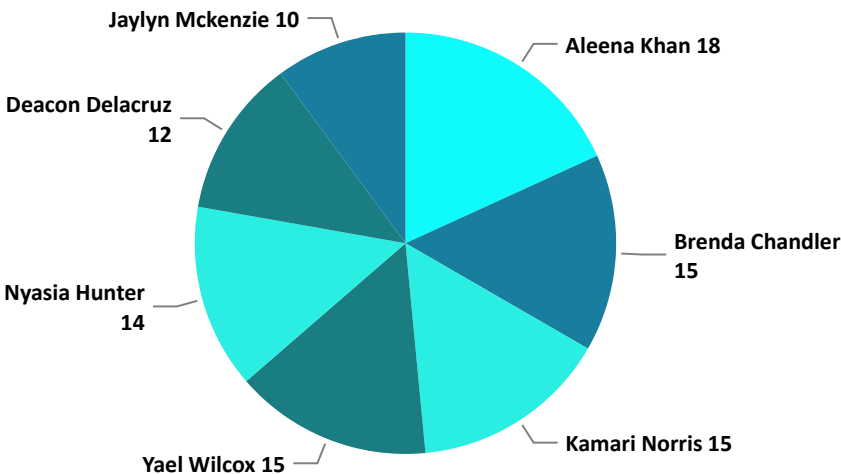
WORKING CAPITAL

\$219.25M

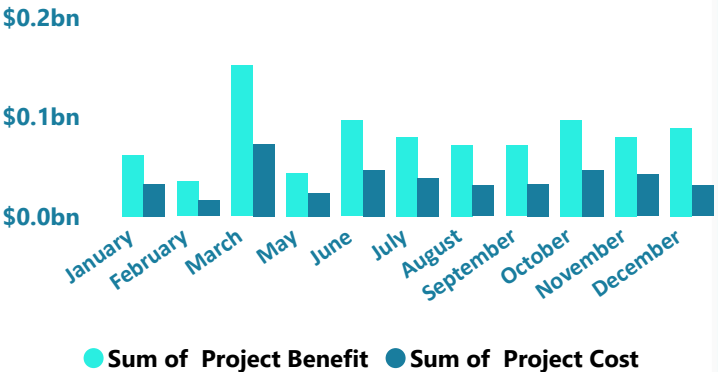
PROJECT COMPLETION RATE



PROJECT by MANAGER



Project Benefit and Project Cost by Month



Project by Complexity

High

40

Low

30

Medium

29

TOTAL PROJECT

99

PROJECT ONGOING

80%

PROJECT ON HOLD

84%