



TR  EL TRIANGLE

**Real travellers. Real stories. Real
opinions to help you make the right
choice**

A CASE STUDY

Index



01

Preliminary Research

02

Decoding the Product

03

Market Analysis

04

Competitors

05

Target Audience

06

Guesstimate

07

User Persona

08

Strategies to increase Target Audience

09

Marketing Strategy- I

10

Marketing Strategy- II

INTRODUCTION



Sankalp Agarwal
CEO & Co-Founder



Prabhat Gupta
Co Founder & CTO



Sanchit Garg
Co-Founder & Advisor



Kartik Bakshi
VP, Sales & Opearations



Vishnu Khandelwal
VP, Sales & Operations



Sanjeev Misra
Chief Operating Officer



Rohit Garhwal
VP, Sales & Opearations



Amit Chand
CFO

- In the year **2011**, they came up with **Travel Triangle**, a holiday marketplace that helps travellers book **personalised trips** at the best prices by connecting them to travel agents local to the destination.

- Headquartered at **Noida**, Travel Triangle today operates with a team of over 300 people and a bouquet of 600+ holiday planners across the globe. Its content attracts around **14 lakhs visitors** on its website every month and serves travellers from 60 countries.

- The process involves bringing both the travellers, and trusted local and expert travel specialist on a **common platform**. The travel specialist works along with the traveller and plans the itinerary by understanding the traveller's need and then customises it.



20 Lakh+

Travelers monthly visiting us



650+

Network of expert travel agents



65+

Destinations served worldwide

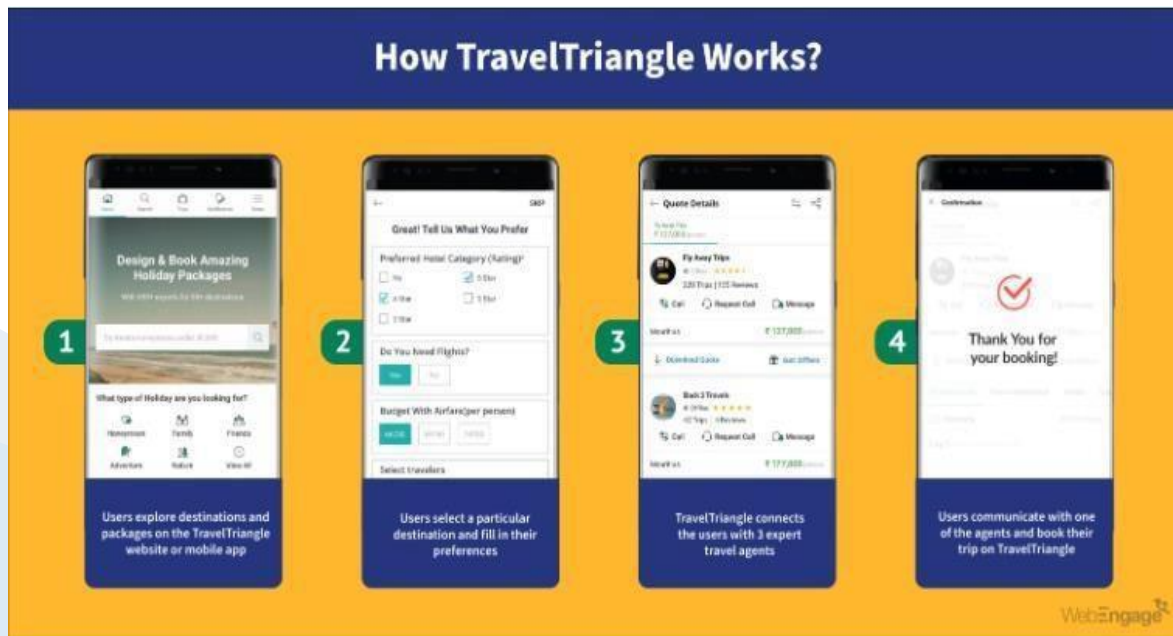


97%

Positive quotient by travelers

HOW IT WORKS?

It is a platform connecting worldwide travellers with multiple local & expert travel agents. Travellers can **request or choose, personalize and book** the best travel packages created as per their taste & need. The aim is to satisfy our travellers by providing fully customized packages and ensuring open and fair transaction for all.



How it works?



It built a **SaaS-based customer relationship management (CRM)** platform to help them manage and analyse customer interactions and data, with the goal of improving business relationships with customers, assisting in customer retention and driving sales growth.

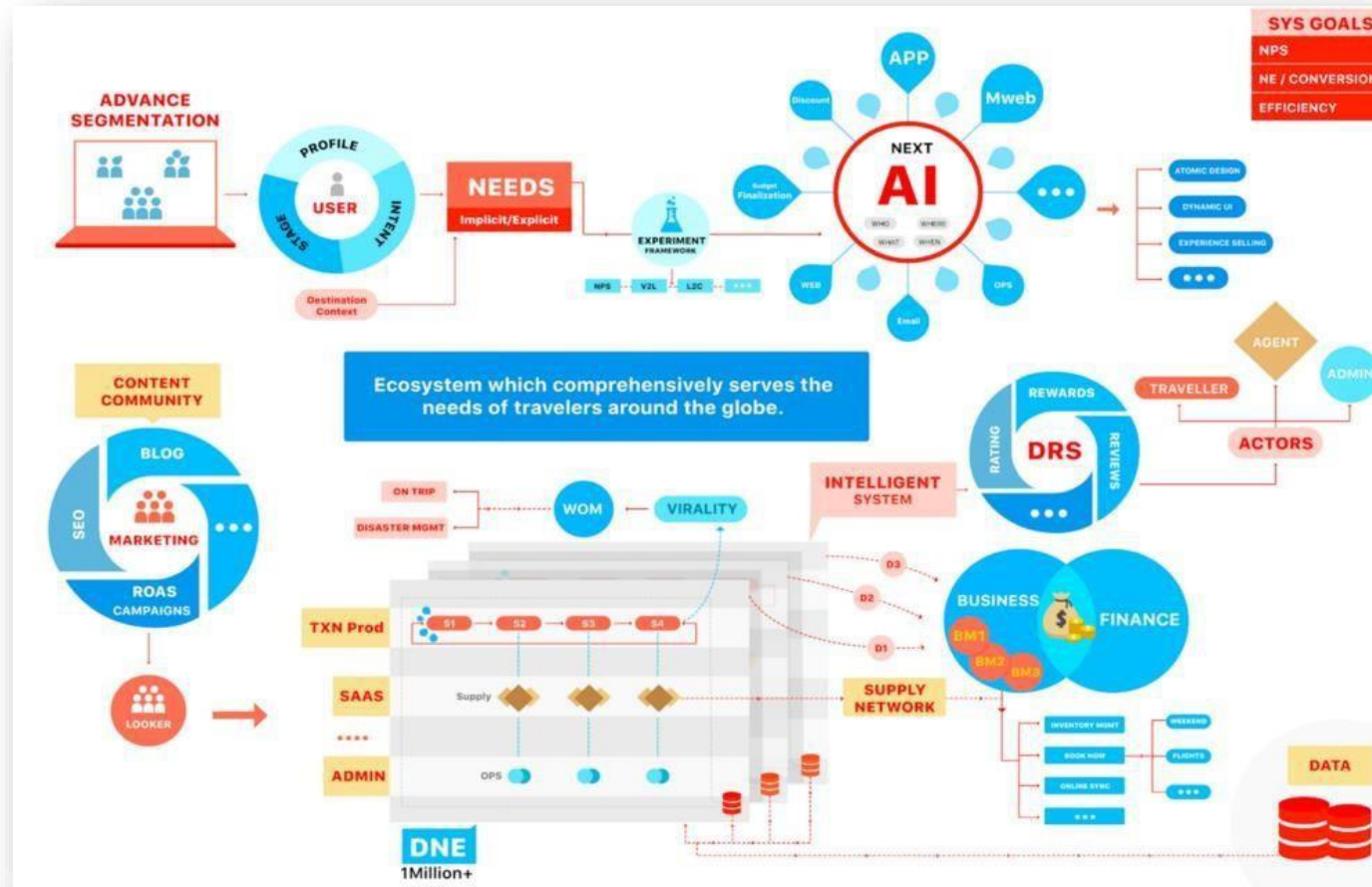
1. Project U'TT'opia

Understanding the traveller profile and his/her needs along with the additional destination context becomes fundamental to shapes the user journey by defining the next Action Item, which can be a mix of online or offline touch points.

DECODING THE PRODUCT ECOSYSTEM

2. Experimentation Platforms

Once you understand the implicit and explicit needs of the traveller, experimentation platforms are set in-place to see whatever content you are experimenting is working for the traveller or not. It forms the litmus test for all your hypothesis. There are tons of experiments running on these platforms every day.



3. Marketing, SEO Products and Blog.

Travel triangle constantly strives getting more and more audience organically and to reduce Marketing as a %age of GMV to create a sustainable business. In order to achieve this we keep optimizing our

- SEO products
- Blogs

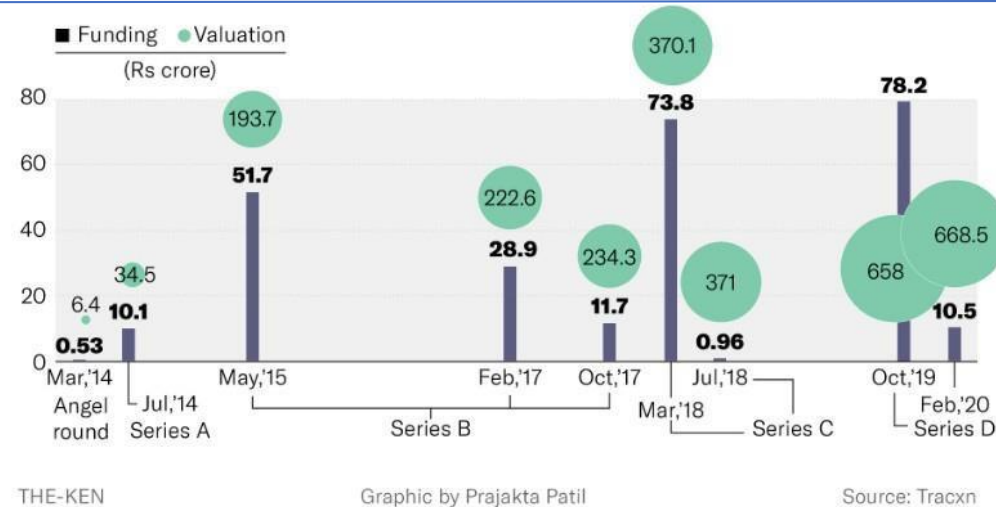
4. Transaction platform (Web, Mobile-web and Apps).

How do you create a seamless holiday booking flow for the travellers? How do you hook the travellers so TT becomes their goto app for any future holiday need?

FUNDINGS

Cashing in

TravelTriangle has seen significant interest from marquee VCs who have helped it raise over \$47 million so far



01

Angel Round

It raised **\$200K** in pre-Series A funding in March 2014.

02

Series A round

It raised **\$1.7 million** in pre-Series A funding in July 2014 from **SAIF Partners**.

03

Series B round

It received a total of **\$18 million** in Series B funding from **RB Investors and Bessemer Venture Partners**.

04

Series C round

It raised **\$12 million** from **Fundamentum** in March 2018.

05

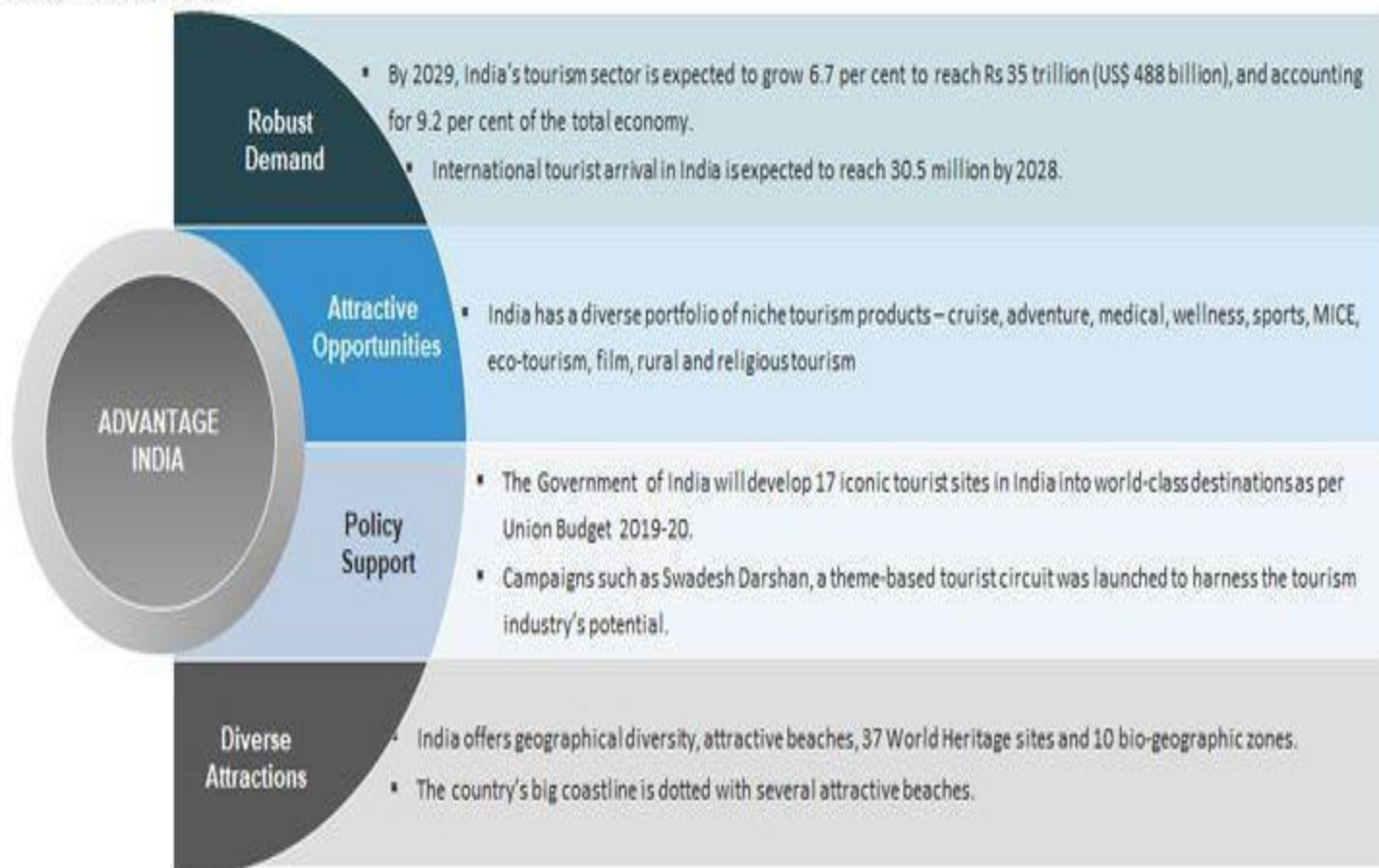
Series D round

It received **\$16 million** from **InnoVen Capital Fundamentum** and **KB Global**.

MARKET DYNAMICS

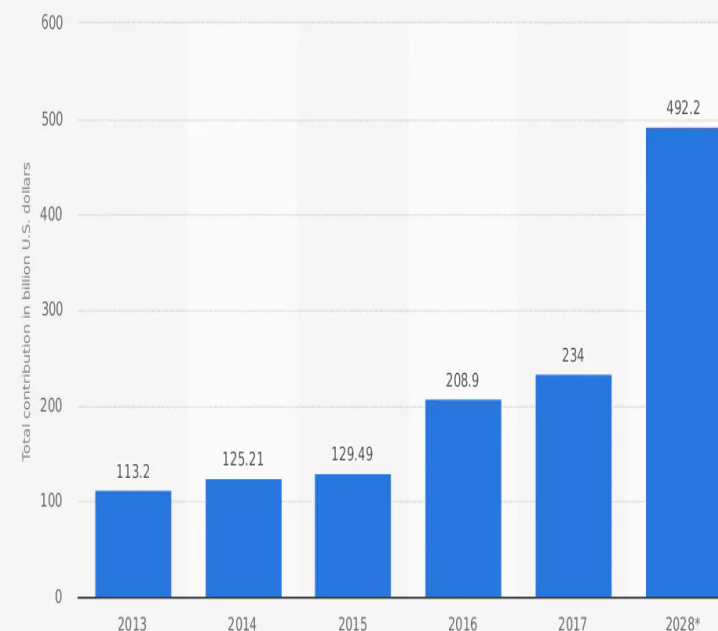


Latest update: June, 2020



Note: MICE – Meetings, Incentives, Conferences, and Exhibitions

Total contribution of travel and tourism to GDP in India from 2013 to 2028 (in billion U.S. dollars)*



Source
WTTC
© Statista 2018

Additional Information:
India; WTTC; 2013 to 2017

MARKET ANALYSIS



- Currently tourism is contributing **6.7% in India's GDP**. From the diagram we can infer that the tourism industry is **expected to grow** and it will contribute **\$490.2 billion in India's GDP by 2028**. The new **additions in the tourist attractions** will flourish tourism as decided in Union budget 2020. **Campaigns organized by Indian Government** will also attract tourists round the globe.
- Established in 2011, **Travel Triangle** has bagged a total of **\$47.7 million funding** which is constantly used to better the technology used behind the Startup. In **FY18**, despite 59.89 per cent increase in revenue, going up from Rs **14.06 crore in the previous fiscal year to Rs 22.48 crore**, the company failed to control its losses, which took a **jump of 6.41 per cent**, increasing to Rs **39.84 crore** from being **Rs 37.44 crore in FY17**. **Revenue for the Calendar Year 2018 stood at USD 4.64M up from 2.61M in the Calendar Year 2017**.

| | |
|---------------------|-------------------|
| Operating Revenue | INR 1 cr - 100 cr |
| EBITDA | -19.77 % |
| Networth | -63.47 % |
| Debt/Equity Ratio | 1.56 |
| Return on Equity | -193.44 % |
| Total Assets | -12.99 % |
| Fixed Assets | 54.48 % |
| Current Assets | -14.71 % |
| Current Liabilities | 129.76 % |
| Trade Receivables | 259.80 % |
| Trade Payables | 256.04 % |
| Current Ratio | 1.91 |

COMPETITORS



| | <u>Travel Triangle</u> is a company that enables travel enthusiasts to reserve a personalized holiday plan with a local travel agent. | <u>Yatra</u> Yatra online offers a booking service that enables individuals to find and book flights, hotels and holiday packages | <u>MakeMyTrip</u> MakeMyTrip is an online travel company which provides a range of travel productsand services. | <u>ixigo.com</u> Le Travenues Technology operates through ixigo.com - an online travel search and planning website |
|---------------------------------|---|--|--|---|
| Founding Date | 2011 | 2006 | 2000 | 2006 |
| Employees | 715(2% decrease) | 2,514 | 3,051(11% decrease) | 179(1% increase) |
| Valuation (\$) | N/A | 44.2 m | 1.7 b | N/A |
| Twitter followers | 4.8 k | 63.3 k | 108.3 k | 22.8 k |
| Number of tweets (last 30 days) | 225 | 443 | 2 | 724 |
| User Rating | 3.6 | 3.8 | 3.9 | 4.1 |
| Total funding raised | \$47.9m | \$ 136.7m | \$ 548m | \$ 25.5m |

SWOT ANALYSIS



Threats

Its current **competitors** which are known more for their air ticketing and hotel booking business are looking **to ramp up their holiday package business** which would be a great threat to the startup as people would **prefer its more trustworthy competitors** rather than going for a company which is comparatively new in the market.

Opportunities

India being a **potential growing market** for tourism vertical with a 6.7% growth rate with high internet and **online payment penetration** they need to work on some common issue such as –**opaque prices ,trust issues and customizations.**



Strength

Being a semi tech startup, it also has the facilities of **advance technologies such as Machine Learning** which helps a user to customize the holiday package the way he/she wants it to be and their Travel Consultants prove to be a **USP** for them as they help user with suggestion about the packages which helps user to **connect on a personal level** with the startup

Weakness

With a comparative **late entry** the travel space they face a **lack of trust and credibility** according to users unlike their potential competitors –Make My Trip , Yatra.com, Ixigo.com.

TARGET AUDIENCE

- **Age**- It can determine what type of travellers are most likely to visit which destinations. Young generation mostly go on adventurous trips while early 40's people tend to go on family trips.
- **Motive**- Everyone's "why" for travelling is different. Paying particular attention to your travellers' motives will help guide your digital strategy to target a variety of intentions at the right time and place.
- **Socioeconomic status**- The ability to travel for different travel purposes greatly depends on an individual's income. Mainly people having income average and above average prefer to go on trips.
- **Type of travel**- While motives tell you why someone chose your destination, type of travel could indicate whether they are there for a business ,leisure visit or extended stays.
- **Geography**- It means targeting travellers based on where they live. Because a city is a product that the consumer must travel to consume, it makes sense to include geographic segmentation.



Guesstimate of Travellers using Travel Triangle



- **Total population** in India – 1.35 billion
- Population in **Tier 1 and Tier 2 cities** of India – 40.5 million
- Number of persons lying in the age group of -
 - 1) **18-25 years** = $18\% \times 40.5 \text{ million} = 7.29 \text{ million}$
 - 2) **25-55 years** = $40\% \times 40.5 \text{ million} = 1.62 \text{ million}$
 - 3) **55 above** = $11\% \times 40.5 \text{ million} = 4.45 \text{ million}$
- In the group of 18-25 years, number of people using OTA will be divided on the basis of family-income as
 - Average** = $20\% \times 7290000 = 1.45 \text{ million}$
 - Above average** = $30\% \times 7290000 = 2.18 \text{ million}$
- The second age group that is 25-55 years will be divided in
 - 1) **Working single professionals** =
 $35\% \times 16200000 = 5.67 \text{ million}$
people using OTA will be divided through income as
 - Average** = $20\% \times 5670000 = 1.13 \text{ million}$
 - Above average** = $40\% \times 5670000 = 2.26 \text{ million}$
 - 2) **Family head** =
 $65\% \times 16200000 = 10.53 \text{ million}$
which use OTA will be divided on the basis of income as
 - Average** = $25\% \times 10530000 = 2.63 \text{ million}$
 - Above average** = $40\% \times 10530000 = 4.21 \text{ million}$
- The third age group which use OTA will directly be divided in
 - Average** = $20\% \times 4455000 = 8,91,000$
 - Above Average** = $30\% \times 4455000 = 1.33 \text{ million}$

Therefore total no. of people using Travel Triangle are = $8\% \times 16.11 \text{ million} = 1.29 \text{ million}$

1

NAINA SHARMA



“Looking for an adventurous trip with my friends confined in the limited budget we’ve got!!”

- **Age** 22
- **Occupation** Student
- **Income Status** Average
- **Tier** 2-3 trips in an year
- **Archetype** Adventure Seeker

| | |
|-----------|---------------|
| Organised | Social Bird |
| Practical | Travel Maniac |

Short Bio

Naina is a law undergrad at NLU Delhi. She has just finished with her semester and is planning for a group trip with her buddies. She manages to save a decent amount of money for her trips. She is a Thrill Seeker and always looking for new adventures on sites like Treebo and TravelTriangle but the issue with sites like Treebo are that they are not money efficient so she wants a site to be money efficient so that she can grab the best deal for an unforgettable experience.

Goals and Needs

- ☐ A trip that fits in the budget.
- ☐ Security and trust factor .
- ☐ Comfort
- ☐ Loves to customize the packages based on her preference.
- ☐ Would like to research more by reading user reviews and travel blogs.
- ☐ See recommendations based on her past bookings and interests.

Frustrations

- ☐ Last minutes cancellations from the agents.
- ☐ Lack of comfort and security during the trip.
- ☐ Overpriced packages with no transparency between the customer and agent.

Activity on social media

CHART TITLE





“Looking for a site that will simplify the planning of my business trips.”

- **Age** 30
- **Occupation** Business Analyst
- **Income Status** Above Average
- **Tier** Frequent Traveller
- **Archetype** The Planner

Organised Professional
Tight Schedule Hardworking

Short Bio

Kabir is a Business Analyst at an MnC. He has to travel 6-8 times a month due to his work. He has a specific region where he travels and often visits the same cities and stays in the same hotel. He is frustrated by the fact that no matter how frequently he visits a place, he has to spend a large part of his time on planning the travel. He expects his travel solutions to be as organised as he is.

Motivation

- ❑ To spend less time on booking travels.
- ❑ To maximize his loyalty points and rewards.
- ❑ To narrow his options when it comes to shop.
- ❑ See recommendations based on his past bookings.
- ❑ Plan his trips in accordance with his hectic schedule.

Frustrations

- ❑ Last minutes cancellations from the agents.
- ❑ Too much time spent on booking.
- ❑ Planning a proper timeline for the journey on accordance with his hectic schedule.

Activity on social media

CHART TITLE



RAJESH ARORA

“In this hectic schedule I want to spend some quality time with my family and family trips are the best way to do so!!!”

| | |
|----------------------|--------------------|
| Age | 45 |
| Occupation | Regional Manager |
| Income Status | Above Average |
| Tier | 1-2 trips annually |
| Archetype | The Family Man |

| | |
|-----------------------|---------------------------------|
| Practical | Professional |
| Tight Schedule | Balances work and family |

Short Bio

Rajesh is a Regional Manager at a PSU and he has a family of 6 people including his parents ,wife and two children. He tries to plan atleast two trips in a year. Not being very aware about travelling he wants a site which can recommend him a good family trip without wasting his time in research.

Motivation

- ❑ To get recommendations on a personal level more than just machine learning models results.
- ❑ To narrow his options when it comes to shop.
- ❑ To book a hassle free trip without compromising with security and comfort for his family.
- ❑ Plan his trips in accordance with his hectic schedule.

Frustrations

- ❑ Last minutes cancellations from the agents.
- ❑ Too much time spent on booking.
- ❑ Often the customized packages contain some things which are of no use to him and his family such as some adventure sports and treks.
- ❑ Wants the package to be more inclined towards sight seeing and stuff.

Activity on social media





Dr. Rakesh Bhalla

“Have spent all my life working for the people and my family now I just want to enjoy the rest of my life with my wife”.


| | |
|---------------|---|
| Age | 65 |
| Occupation | Retired Doctor |
| Income Status | Above Average |
| Tier | 1-2 trips annually |
| Archetype | The Super Senior(Doesn't like to be called so though) |
| Practical | Senior Citizen |
| Experienced | Lively |

Short Bio

Dr. Rakesh is a retired doctor who has dedicated his whole life in curing people and carrying out his family responsibilities and never got time to spend in travelling and having short trips. Now he wants to live his life to the fullest by travelling as much as he can with his wife and their pet Lucky!!

- Motivation**
- ❑ Pursue hobbies and interests such as painting, fishing etc.
 - ❑ To get recommendations on a personal level more than just machine learning models results.
 - ❑ To narrow his options when it comes to shop.
 - ❑ To book a hassle free trip without compromising with security and comfort for his family.
 - ❑ Passionate about learning and want to explore whole of India

- Frustrations**
- ❑ Last minutes cancellations from the agents.
 - ❑ Worries about how best to travel with Lucky and how safe would it be for his and his family.
 - ❑ Often the customized packages contain some things which are of no use to him and his family such as some adventure sports and treks.
 - ❑ Wants the package to be more inclined towards sight seeing and stuff.

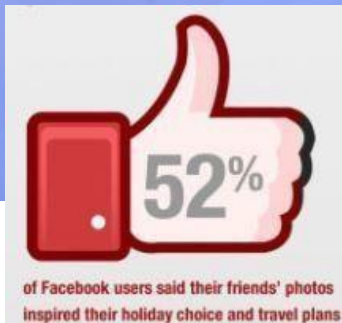


STRATEGIES TO INCREASE TARGET AUDIENCE



Engage with Social Media-

- The startup has to get engage with social media like Facebook, Twitter, LinkedIn ,Instagram, etc.
- That's because Google ranks content that is spread via these networks higher than other content.
- With an active social presence, your content will appear closer to the top of the page in search results.



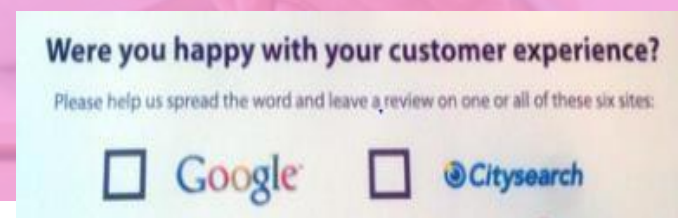
Host a Contest-

- Hosting a contest is an another most used technique to motivate people to get involved with your agency.
- Everyone loves the possibility of winning something whether it is a free flight, a free night at a hotel or a discount.
- Contests are a great way to engage your audience.



Encourage Your Customers To Leave Reviews-

- The practice of checking reviews before booking is becoming more and more common.
- You can encourage your customers to leave their precious reviews by running competitions for the best travel picture with reviews each season and award a prize or perhaps give a small discount on their next trip.



ALSO



Ask For Referrals-

- Customer Referrals are one of the top and most effective way to increase revenue for Online Travel Agencies .
- If you don't tell your contacts who your target customer is, then you will be wasting time.
- Referrals can be asked by emails and on social media Channels.

People influence people. Nothing influences people more than a recommendation from a trusted friend. A trusted referral is the holy grail of advertising.
-Mark Zuckerberg, Facebook

Offer Added Value-

- The simplest thing to increase the revenue per customer is to offer added value to their experience as they agree to pay the price for your tours.
- Customer would be a happy customer if you give them something more than the offer.
- If it's a couple who booked your tour then you could offer a glass of wine and tapas prior to the viewing to make the experience more romantic.

"Price is what you pay.
Value is what you get."

-Warren Buffett


Develop A Trusted Reputation-

- Travellers also want a reputed Online Travel Agency who can guide them safe, appropriate and provide the best deal for their journey.
- It all depends on the services you give, best deals you offer and also a good customer support that you provide to your customers.

"A BRAND FOR A COMPANY IS LIKE A
REPUTATION FOR A PERSON.
YOU EARN REPUTATION BY TRYING
TO **DO HARD THINGS WELL.**"

Jeff Bezos

MARKETING STRATEGY



GET YOUR METAL DETECTOR AND GO HUNTING FOR THE ROMAN RICHES

01

We can host a Scavenger Hunt for known bloggers and vloggers. In this activity all the vloggers have to travel to search for the clues which will be present all over India. After finding them they have to send their picture with it to us .

02

The winners will be decided on the basis of maximum number of clues one will be having within the given time. The first three winners will get a free customized trip to the destination of their choice within India.

03

In return they have to shoot their trip and write a blog on their journey. Their blogs and travel videos will be published on Travel Triangle website and their other social handles.

REACHING OUT TARGET AUDIENCE AND COST ESTIMATION



Cost estimation:

Reaching the targets=30000

Booths at different destinations=10000

Trip for winners-20000*3=60000

Total=1 lakh



- Google and social handles
- E-mailing



- Different Travel magazines
- Listing event on various platforms



- Organizing all bloggers meet


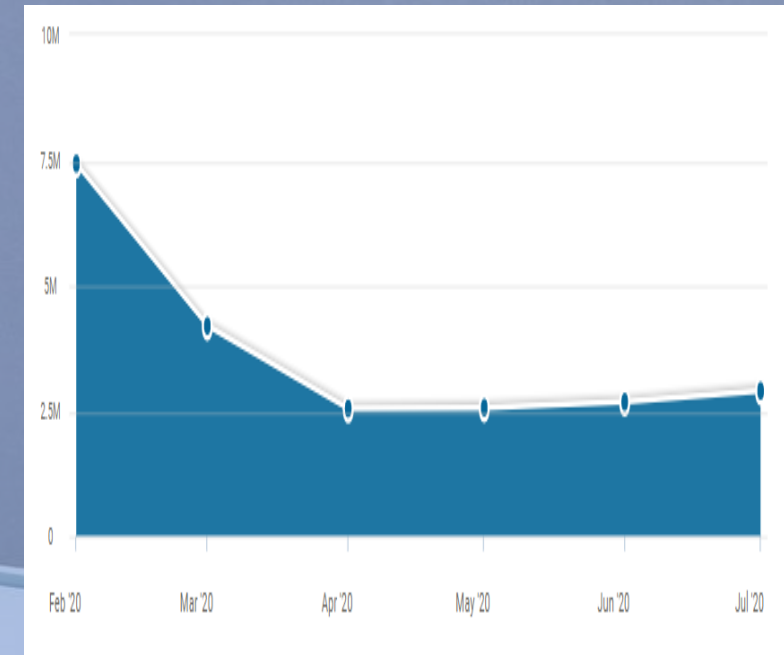


- Using SEO we can get them to our website

KPI ANALYSIS

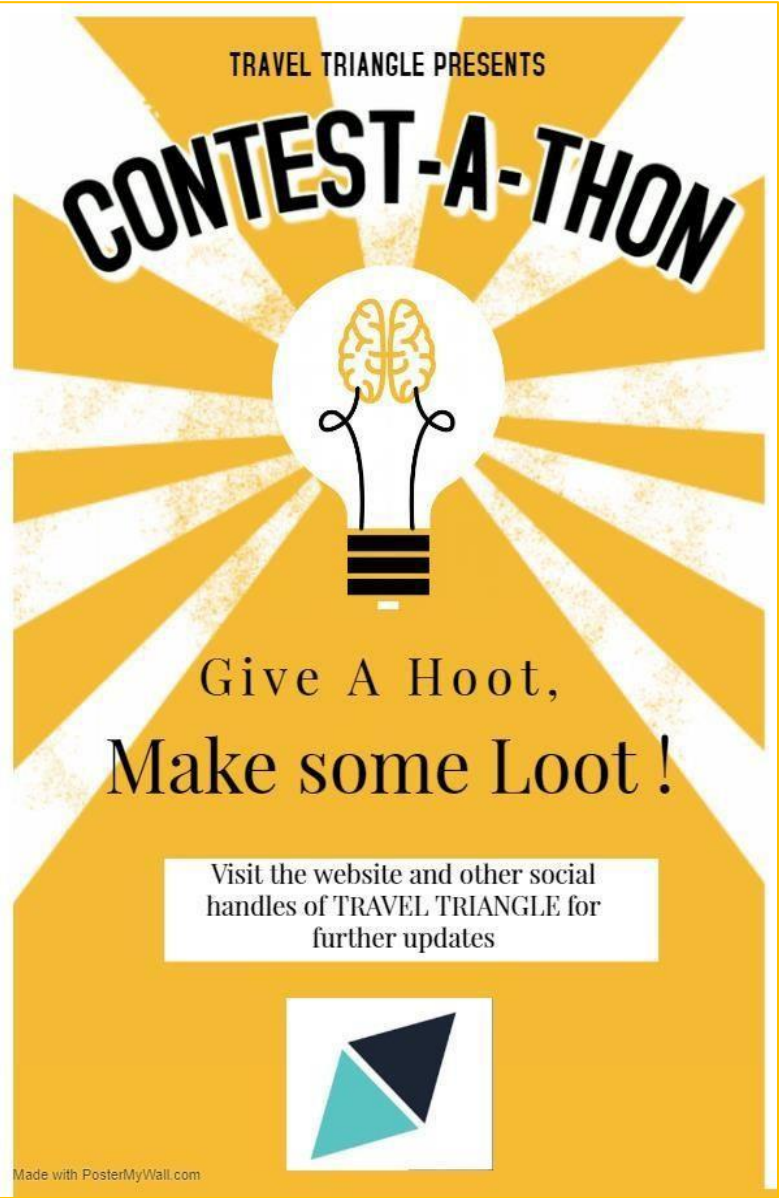


Traffic Overview



| No. | KPI | Before the Scavenger Hunt | After the Scavenger Hunt(Expected) |
|-----|--|---------------------------|------------------------------------|
| 1 | Cost Per Acquisition (Money spent on increasing reach) | RS.600 | Rs.600 |
| 2 | Abandonment Rate (percentage that a customer leaves or quits before completing an intended task.) | 76% | 70% |
| 3 | Average time spent (time spent on the site while browsing various packages and reading travel blogs) | 1 min 48 secs | 2 min 30 secs |

MARKETING STRATEGY



We will be hosting monthly contests over 5 months for the people all over the world. Every month a different contest will be conducted. Every month one winner will be selected from the contests and he/she will get a prize.


| Month | Competitions | Prize |
|-----------|---|---|
| January | The Game of the Riches(one having maximum number of different currency notes) | Discount Voucher on trip booking from us |
| March | Shutterstory(Best travel photograph wins the contest) | Go Pro Camera |
| May | Travel Trivia(A general travel quiz for the travel enthusiasts) | A complete set of Travel Encylopedia with one year free subscription of Travel magazines) |
| July | Refer-a-friend(one who brings maximum number of friends to support him wins the contest) | Wildcraft camping set |
| September | Bring your writer out(Best travel blog wins the competition) | Amazon Kindle |

REACHING OUT TARGET AUDIENCE AND COST ESTIMATION



Give a Hoot, Make
some Loot!

Reaching the target audience:



Cost Estimation:

Mainly the cost of this strategy includes the cost used in marketing and the cost of the prizes for winners .

Prizes=60000

Marketing=50000

- Posting on all the social handles
- Creative Marketing. For example putting up posters at public places in a unique way.

- CPM (Pay for Thousand Impression) ,CPC (Pay for Click) and Google Adwords are the best ways.
- Live broadcasting of a trip using Periscope and Facebook live

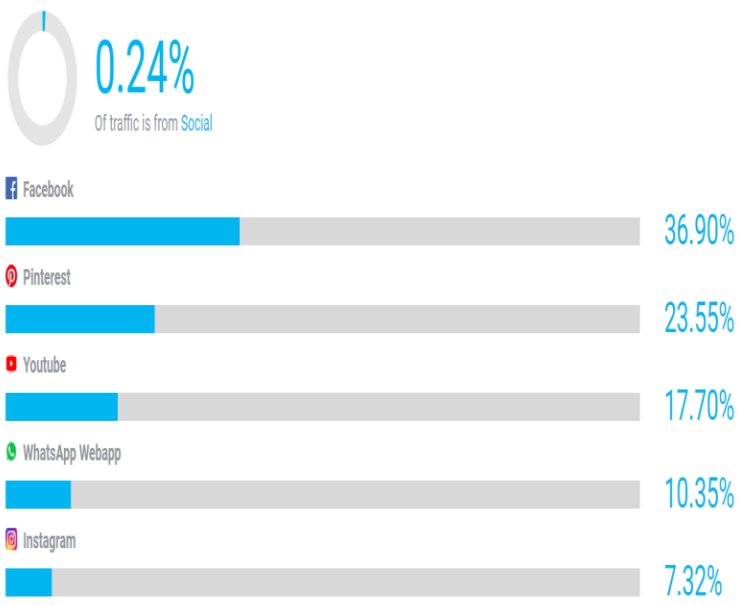
- Taking part in various travel fairs
- Organizing a photo and travel blogs exhibitions
- Arranging podcasts on radios and advertisements in newspapers.



KPI ANALYSIS

Social Media Presence

| No. | KPI | Before the Scavenger Hunt | After the Scavenger Hunt(Expected) |
|-----|---|---------------------------|------------------------------------|
| 1 | Social Media Traffics (percentage share of social media in page visits) | 0.24% | 3% |
| 2 | Bounce Rate (percentage of single page visits by users.) | 36.89% | 33% |
| 3 | Pages per visit (no. pages opened per visit) | 2.62 | 3.5 |





THANK YOU

Done by:
Samarth Gupta
220122051
IIT Guwahati