



# Financing Analysis For Health Care



## Highest Child Mortality rate

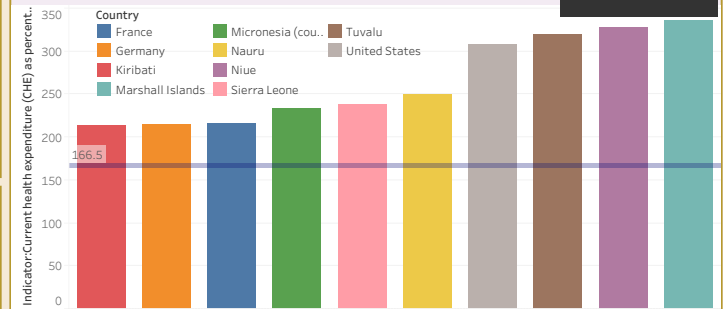
Sierra Leone  
39.00

## Highest Health Expenditure

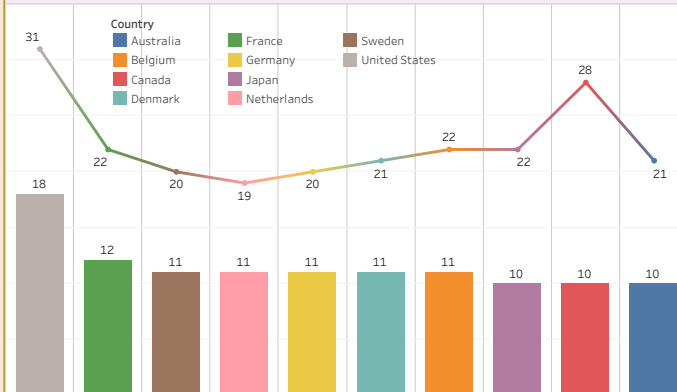


## UK with Top 10 Countries Expenditure

Download PDF

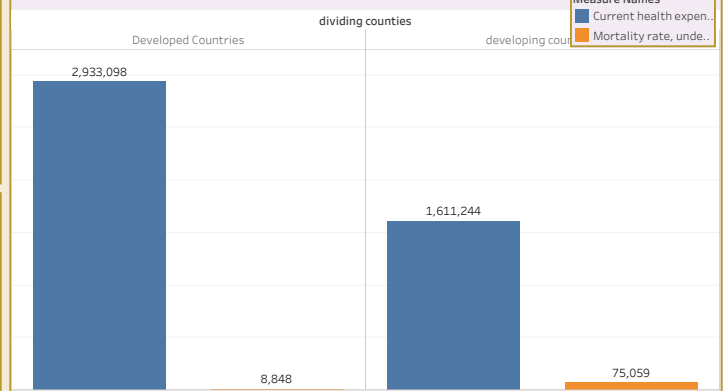


## Real VS How Much Want to Spend on Healthcare

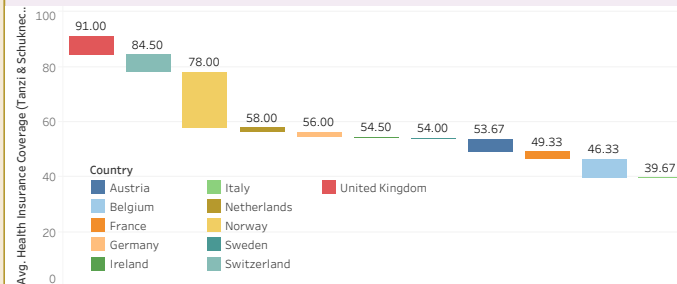


Here 166.5 reference line indicates the Expenditure of UK and Remaining Top Countries are in bar format.

## Developed VS Developing Countries

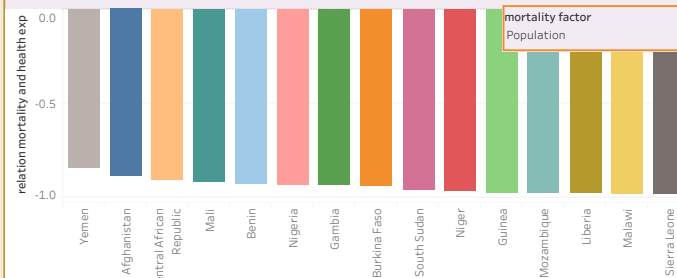


## Public Health Insurance Coverage

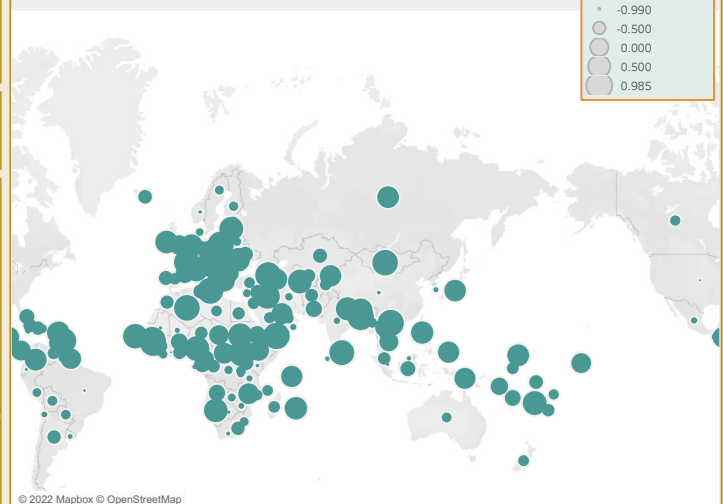


Here UK People Shows Highest Interest to take Public Health Insurance and Italy People Shows Least Interest To Take Public Health Insurance

## Relation between Mortality VS Population And Expenditure



## Relation Between Population and Expenditure



This Chart Mainly Explain Population Size Will effect on Child Mortality Rate Total All over the world. But Expenditure on Health care are less effect on Mortality in some Contries are Expend More More Mortality are high.

Here Map shows Population More then Expend Some More more Money So observe Small Size Bubble Countries To Expend More Money