

Cucumber Report

Nov 9, 2022, 6:21:07 PM

Start : Nov 09, 6:20:47.112 PM

End : Nov 09, 6:21:06.145 PM

Duration : 19.033 s

Features

Scenarios

Steps

PASSED - 0

FAILED - 1

SKIPPED - 0

PASSED - 0

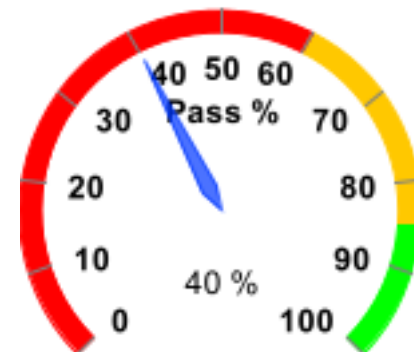
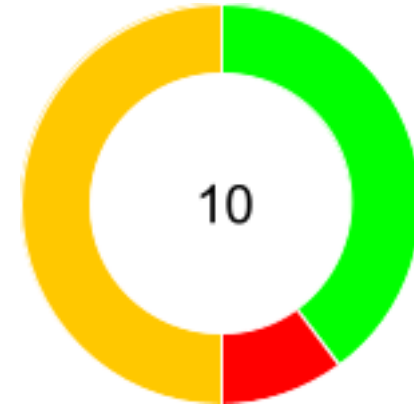
FAILED - 1

SKIPPED - 0

PASSED - 4

FAILED - 1

SKIPPED - 5

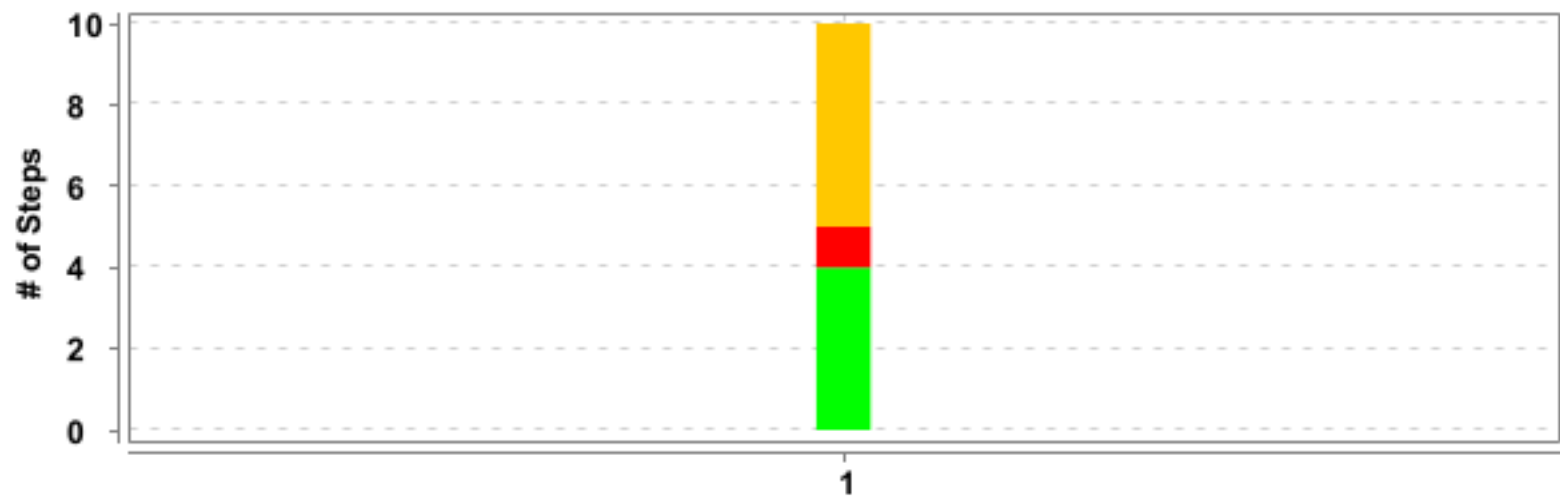


Feature		Scenario				Step			
Name	Duration	T	P	F	S	T	P	F	S
<u>SuperAdmin</u>	19.033 s	1	0	1	0	10	4	1	5

Tag	Scenario				Feature			
Name	T	P	F	S	T	P	F	S
@FHRMS	1	0	1	0	1	0	1	0
@Settings	1	0	1	0	1	0	1	0
@SystemTesting	1	0	1	0	1	0	1	0
@TC_SuperAdmin_263	1	0	1	0	1	0	1	0


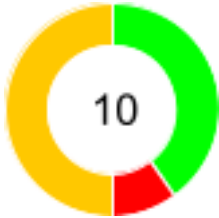


#	Feature Name	T	P	F	S	Duration
1	<u>SuperAdmin</u>	1	0	1	0	19.033 s

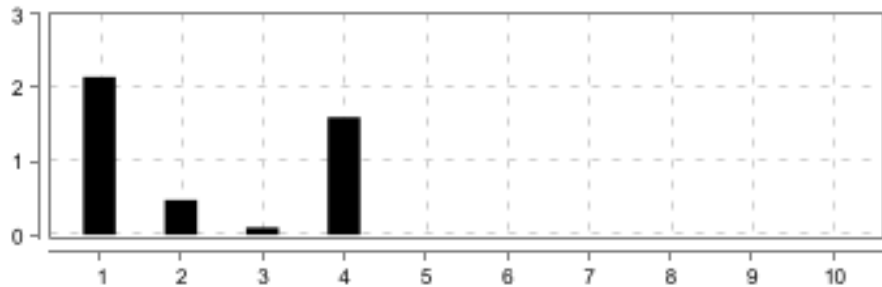
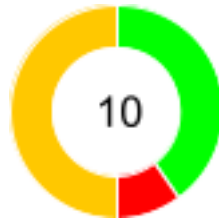


#	Feature Name	Scenario Name	T	P	F	S	Duration
1	<u>SuperAdmin</u>	<u>Verify wheather super admin is able to create approval workflow</u>	10	4	1	5	19.030 s

SuperAdmin

FAILED	DURATION - 19.033 s	Scenarios		Steps	
/ 6:20:47.112 PM // 6:21:06.145 PM /		Total - 1		Total - 10	
		Pass - 0		Pass - 4	
		Fail - 1		Fail - 1	
		Skip - 0		Skip - 5	

Verify wheather super admin is able to create approval workflow

<div>FAILED</div> <div>DURATION - 19.030 s</div>		<div></div>	<div>Steps</div> <div>Total - 10</div> <div>Pass - 4</div> <div>Fail - 1</div> <div>Skip - 5</div>	<div></div>
<div>/ 6:20:47.115 PM // 6:21:06.145 PM /</div>				
<div>SuperAdmin</div>				
<div>@FHRMS @Settings @SystemTesting</div> <div>@TC_SuperAdmin_263</div>				

#	Step / Hook Details	Status	Duration
1	Given Enter Url of SuperAdmin	PASSED	2.147 s
2	When Enter username and password of Super Admin	PASSED	0.471 s
3	And Click on Login button	PASSED	0.099 s
4	And Click on Settings button	PASSED	1.599 s
5	And Click on "Approval_Workflow" Submodule	FAILED	0.002 s
	<pre>java.lang.NullPointerException at pageobject.settingsModule.selectSubmodule(settingsModule.java:153) at steps.fhrms.click_on_approval_workflow_submodule(fhrms.java:1568) at ?.Click on "Approval_Workflow" Submodule(file:///D:/Automation/FHRMS/src/test/java/features/superadmin.feature:1039) * Not displayable characters are replaced by '?'. </pre>		
6	And I click on the Add icon	SKIPPED	0.001 s
7	And I add Data to all the Fields	SKIPPED	0.000 s
8	And I click on Submit button	SKIPPED	0.000 s
9	Then I should get a Popup Message as "Approval Workflow Created Successfully"	SKIPPED	0.000 s
10	And The data should display in the Approval Workflow Dashboard	SKIPPED	0.000 s