

Blinkit

India's last minute app

Outlet Location ...

All

Outlet Size

All

Item Type

All

TOTAL SALES

1.20M



AVG SALES

140.99

NO OF ITEMS

9K



AVG RATINGS

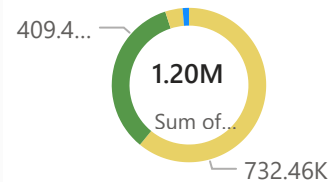
3.92



total Sales Avg Sales No of it... Avg Rati...

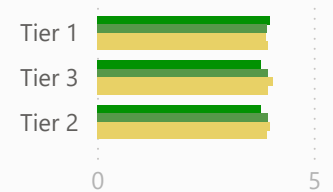
FAT CONTENT

Low Fat Regular LF reg



FAT BY OUTLET

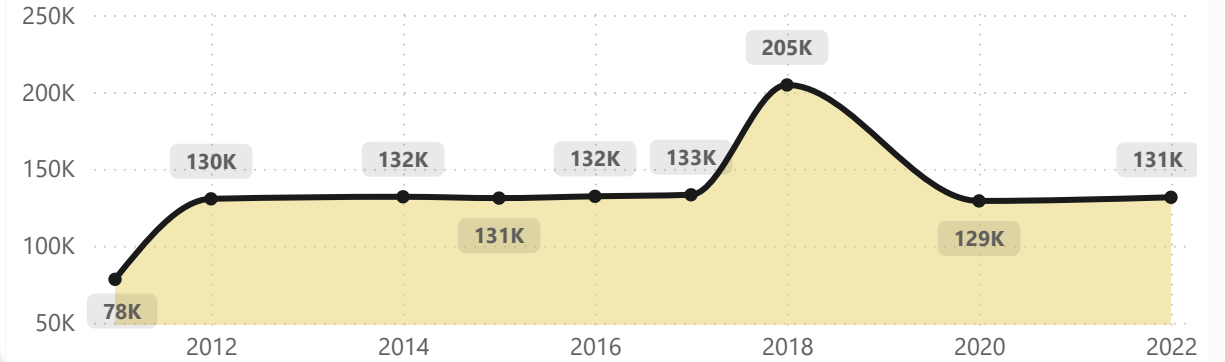
Ite... LF Low Fat



ITEM TYPE

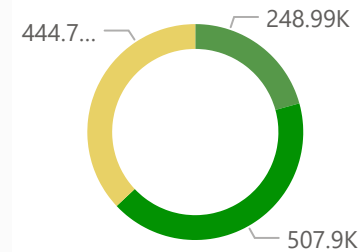
Meat	4.0
House...	4.0
Canned	4.0
Bakin...	3.9
Others	3.9
Healt...	3.9
Froze...	3.9
Dairy	3.9
Fruits ...	3.9
Seafo...	3.9
Starch...	3.9
Snack ...	3.9
Breakf...	3.9

Sum of Sales by Outlet Establishment Year

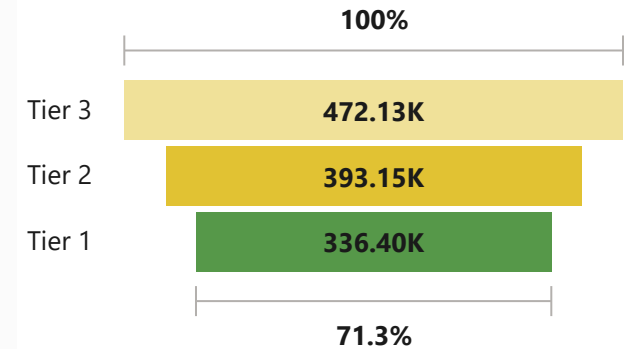


OUTLET SIZE

High Medium Small



OUTLET LOCATION



Outlet Type	Sum of Sales	No of items	Avg Sales	Sum of Item Visibility
Grocery Store	1,51,939.15	1083	140.29	113.57
Supermarket Type1	7,87,549.89	5577	141.21	338.65
Supermarket Type2	1,31,477.78	928	141.68	56.62
Supermarket Type3	1,30,714.67	935	139.80	54.80