



# Ecommerce Dashboard

Product Category

All

Quarter

All

Year

☐ 2023

☐ 2024



Revenue

\$489.27K



Purchase Frequency

1000



Customers

609



Products

100

Year

☐ January

☐ February

☐ March

☐ April

☐ May

☐ June

☐ July

☐ August

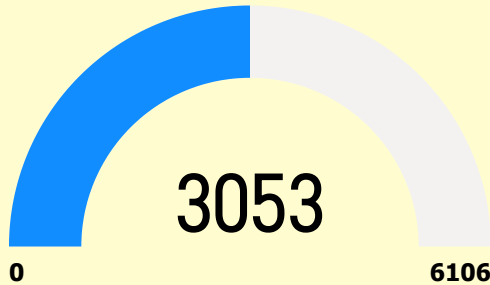
☐ September

☐ October

☐ November


☐ December

Total Quantity Sold

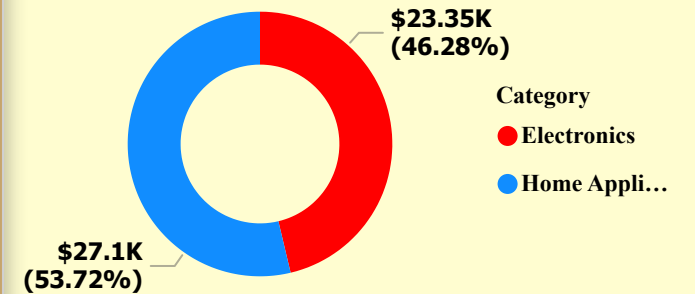


Products by Total Revenue

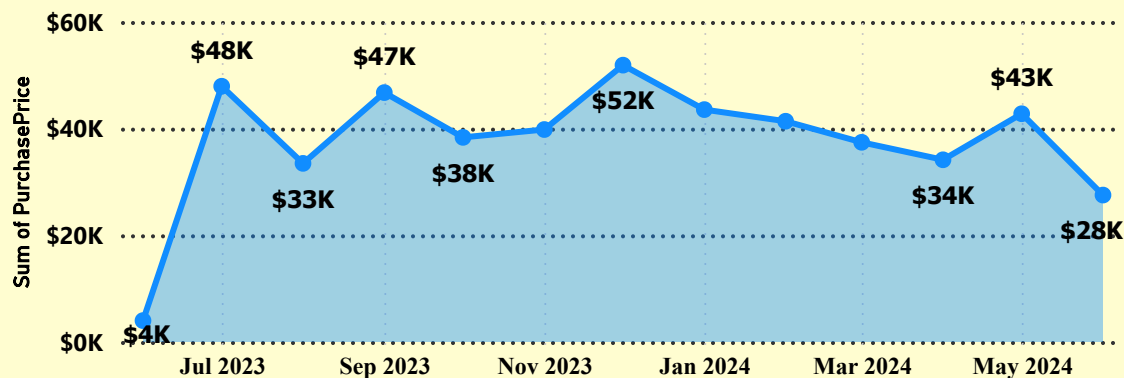
Category ● Electronics ● Home Appliances



Revenue by Category

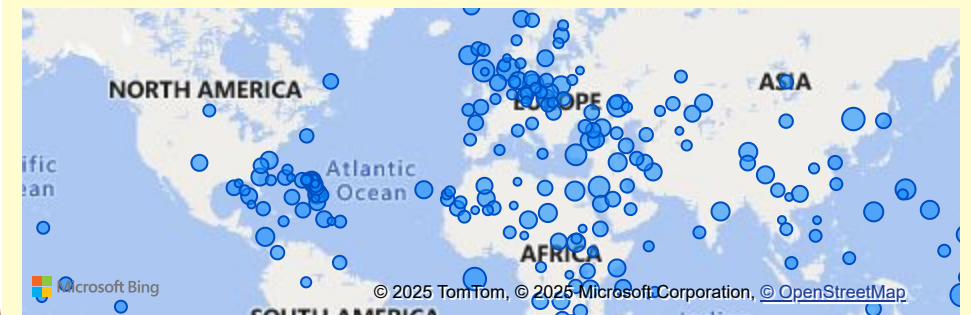


Sales Trend Over Time



This visual type is being retired soon. Contact your admin to upgrade.

Purchase Frequency & Customers per Country





# Ecommerce Dashboard

Product Category

All

Sentiment Class

All

Year

☐ 2023

☐ 2024



Avg Purchase

\$803.41



Reviews

1000



Avg Sentiment

0.31



Avg Quantity

5.01

Year

☐ January

☐ February

☐ March

☐ April

☐ May

☐ June

☐ July

☐ August

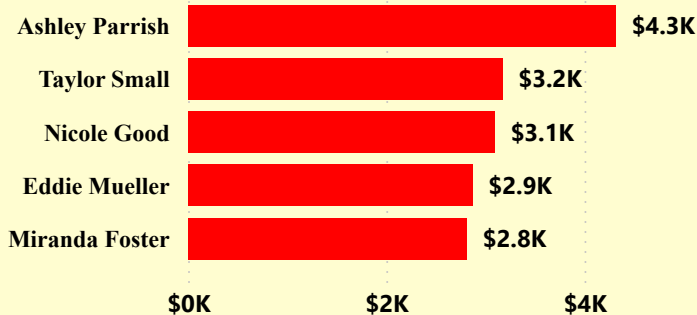
☐ September

☐ October

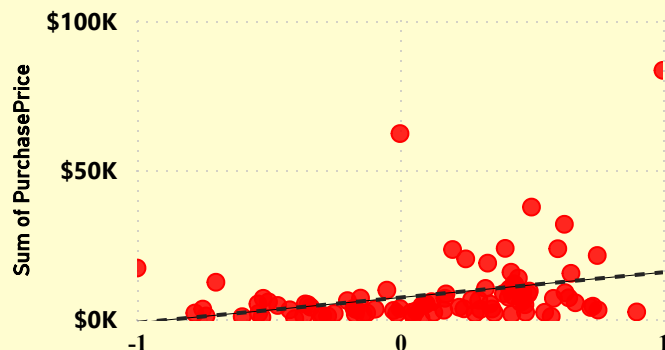
☐ November

☐ December

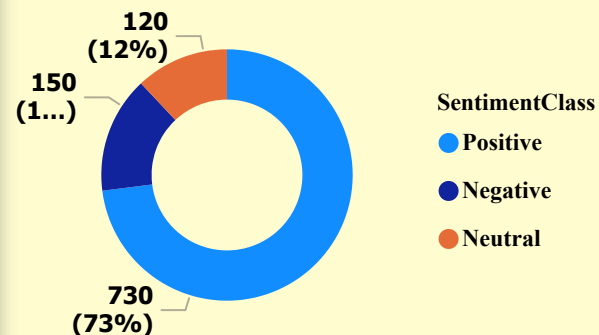
## Top 5 Customers by Purchased Amount



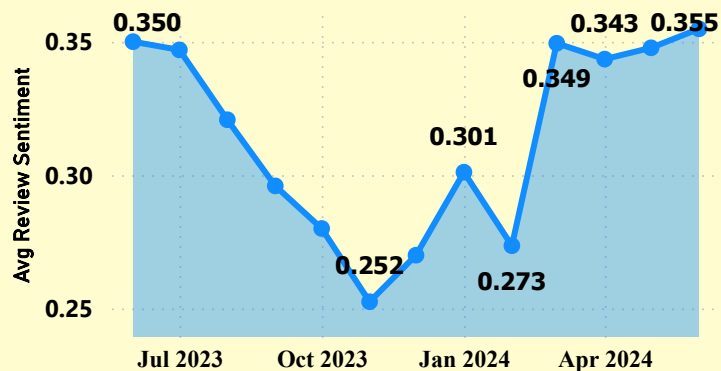
## Purchase Price vs Sentiment



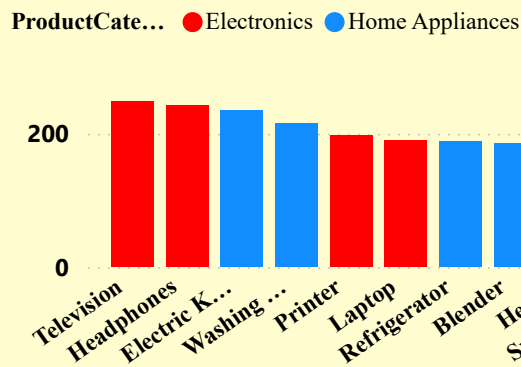
## Reviews by Sentiment Class



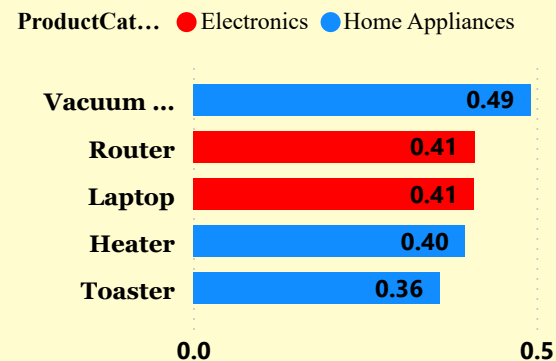
## Sales Trend Over Time



## Top 10 Products by Sold Quantity



## Review Sentiment by Product





# Ecommerce Dashboard

Product Category

All

Sentiment Class

All

Year

☐ 2023

☐ 2024

Year

☐ January

☐ February

☐ March

☐ April

☐ May

☐ June

☐ July

☐ August

☐ September

☐ October

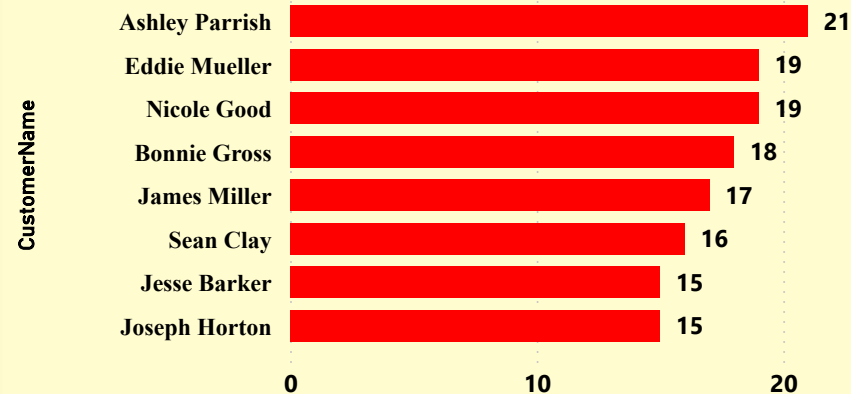
☐ November

☐ December

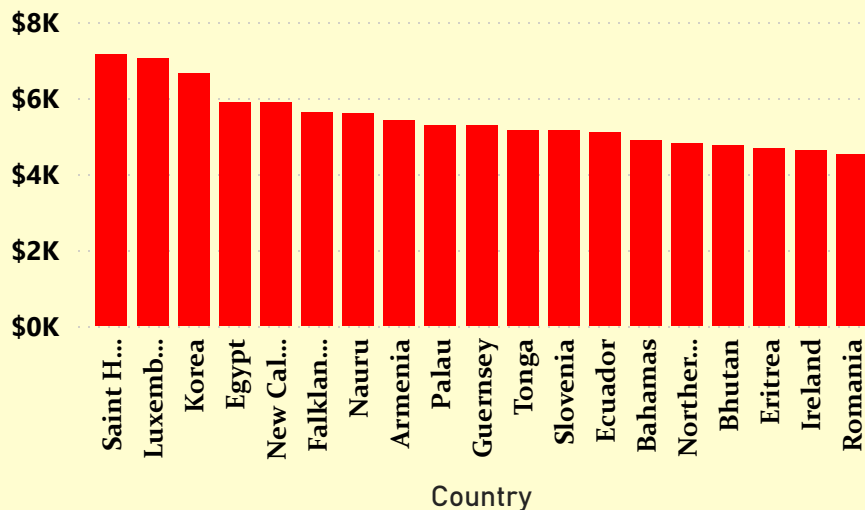


ProductCategory	Electronics	Home Appliances	
CustomerName	Total Revenue	Total Product Quantity Sold	Total Revenue
Ashley Parrish	\$1,719.73	9	\$2,595.73
Eddie Mueller	\$1,399.34	10	\$1,472.13
James Miller	\$765.24	5	\$1,839.75
Joseph Horton	\$1,542.42	7	\$966.65
Joshua Ritter	\$2,253.15	11	\$541.21
Justin Arnold	\$1,555.83	7	\$1,197.84
Miranda Foster	\$1,137.03	3	\$1,677.01
Total	\$15,043.77	72	\$14,518.15

## Customer by Order Count



## Total Revenue by Country



TransactionID	Sum of PurchaseQuantity	Sum of PurchasePrice	PurchaseDate
---------------	-------------------------	----------------------	--------------

1	5	\$689.99	01 March 2024
4	5	\$316.19	21 September 2023
7	5	\$573.41	04 November 2023
9	5	\$610.59	07 July 2023
15	5	\$851.24	06 May 2024
19	5	\$469.9	03 April 2024
21	5	\$599.5	12 October 2023
22	5	\$432.47	17 November 2023
24	5	\$489.75	13 January 2024
33	5	\$801.87	03 April 2024
Total	3053	\$4,89,274.72	000000005