

HR ANALYTICS DASHBOARD

Human
Resources

Research &
Development

Sales

Attrition By Gender

Male

Female

150

87

Total Employees

1470

Attrition Count

237

Attrition Rate

16.1%

Average Salary

6.5K

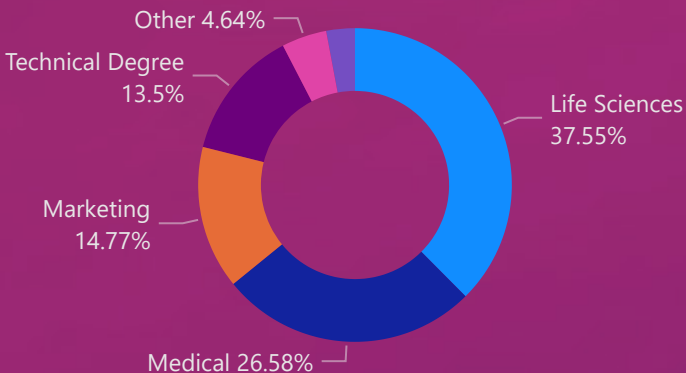
Average Years

7.0

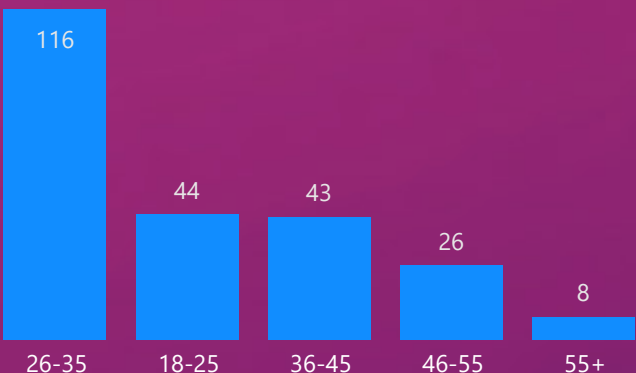
Average Age

37

Attrition By Education




Attrition By Age Group



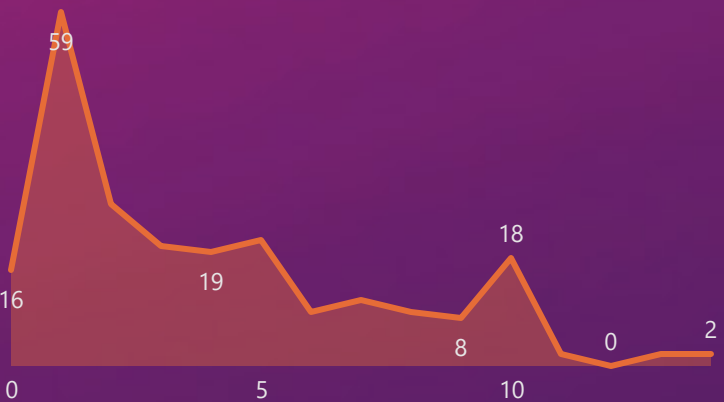
Attrition By JobSatisfaction Ratings

JobRole	1	2	3	4	Total
Healthcare Representative	2	2	1	4	9
Human Resources	5	2	3	2	12
Laboratory Technician	20	8	21	13	62
Manager	1	2	1	1	5
Manufacturing Director	2	2	4	2	10
Research Director	0	1	1	0	2
Research Scientist	13	10	15	9	47
Sales Executive	16	9	18	14	57
Sales Representative	7	10	9	7	33
Total	66	46	73	52	237

Attrition By Salary Slab



Attrition By Tenure



Attrition By Job Role

