

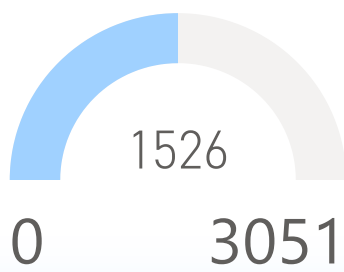
HR DASHBOARD

Apr-22

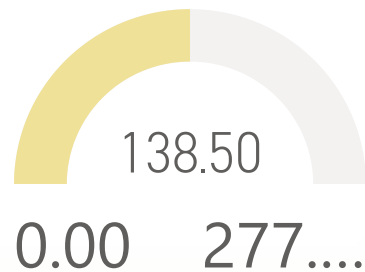
May-22

Jun-22

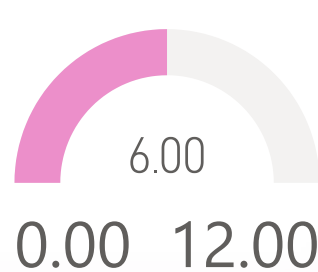
present days



WFH Count



SL Count



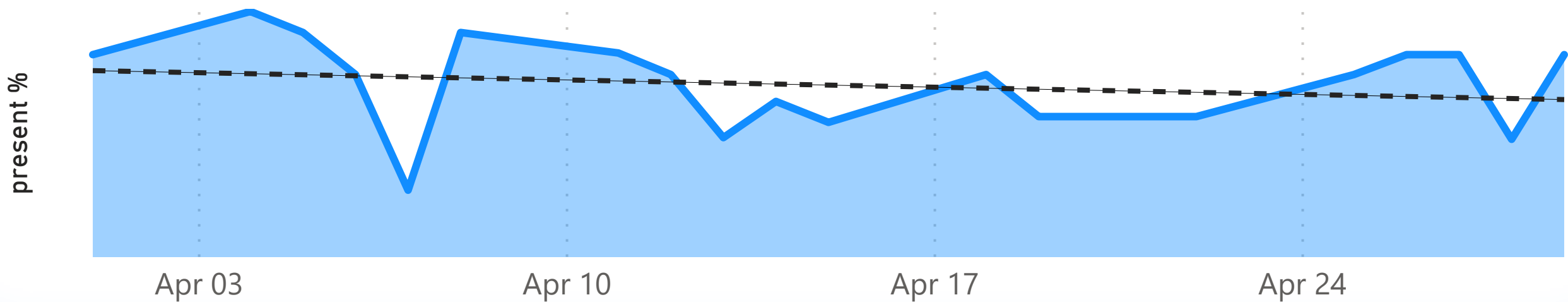
1599
total working da...

95.40%
present %

9.08%
WFH %

0.38%
SL %

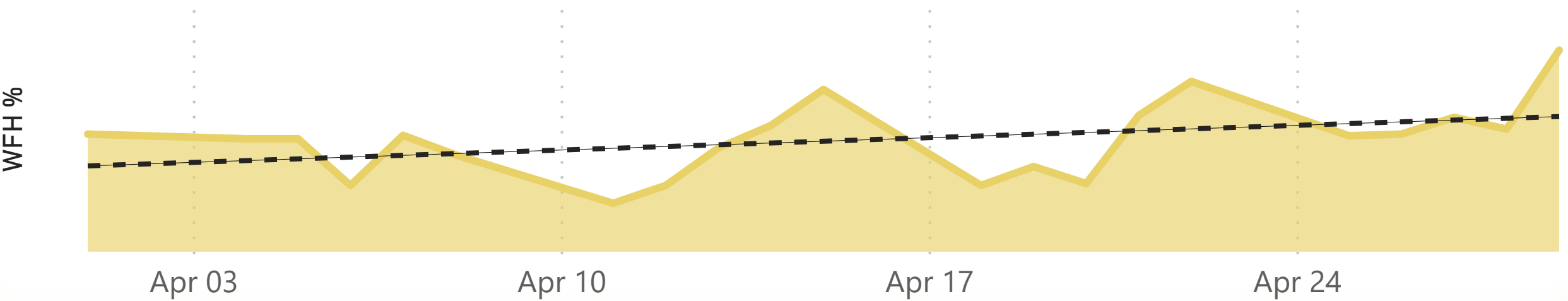
present % by date



day of week present %

Fri	96.02%
Mon	97.40%
Thu	92.22%
Total	95.40%

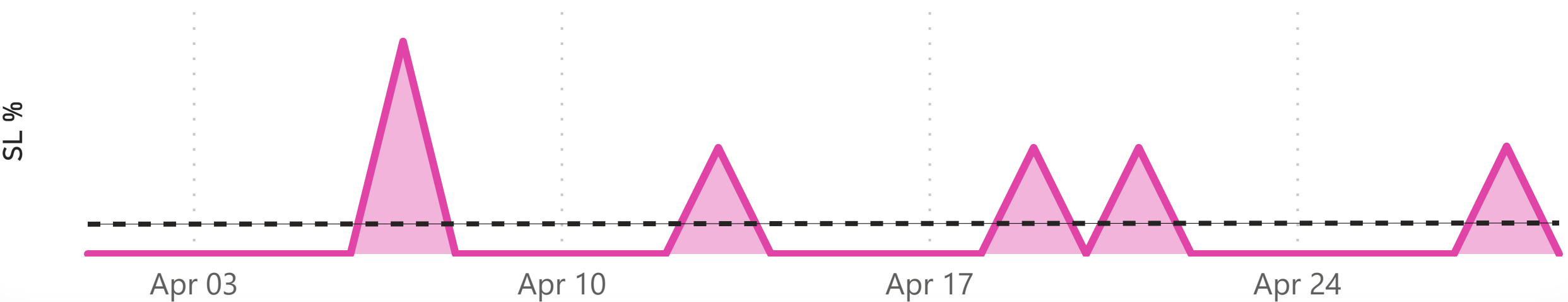
WFH % by date



day of week WFH %

Fri	12.15%
Mon	7.00%
Thu	10.23%
Total	9.08%

SL % by date



day of week SL %

Fri	0.00%
Mon	0.00%
Thu	1.32%
Total	0.38%

name	SL %	WFH Count	present %
Xiomara Ruiz	0.00%	0.00	100.00%
Will Mahoney	0.00%	0.00	85.71%
Weston Horton	0.00%	0.00	90.48%
Tucker Austin	0.00%	0.00	100.00%
Trystan Ortega	0.00%	0.00	94.44%
Tori Shannon	0.00%	0.00	100.00%
Titus Andersen	0.00%	0.00	100.00%
Total	0.38%	138.50	95.40%

name	Friday, April 01, 2022	Monday, Apr
Adriel Pace	P	P
Adyson Moyer	P	P
Ana Little	P	P
Andrew Cummings	P	P
April Ayers	P	P
Ayanna Atkins	WFH	P
Total	LWP	P